INSTITUTIONAL STUDENT PROFILES FALL 2018

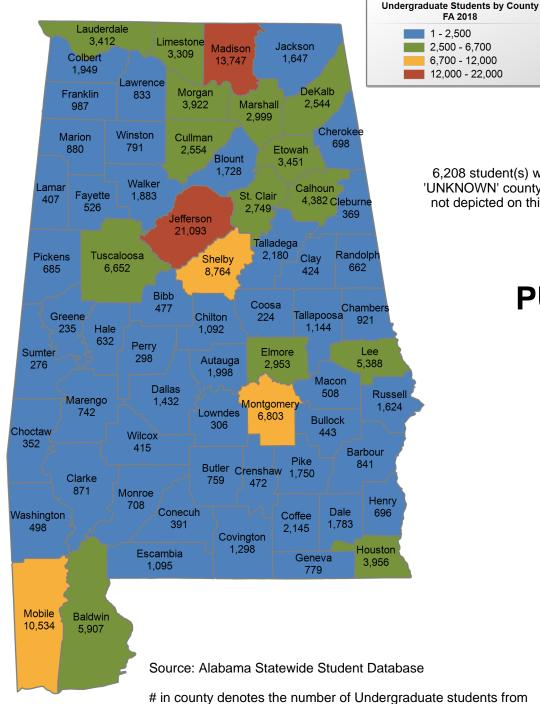


ALABAMA COMMISSION ON HIGHER EDUCATION

COUNTY MAPS

Source: Alabama Statewide Student Database

https://www.ache.edu/ACHE DynamicData.aspx



each county who enrolled at Alabama public institutions FA 2018.

6,208 student(s) with an 'UNKNOWN' county is(are) not depicted on this map.

FA 2018

2,500 - 6,700

6,700 - 12,000

1 - 2,500

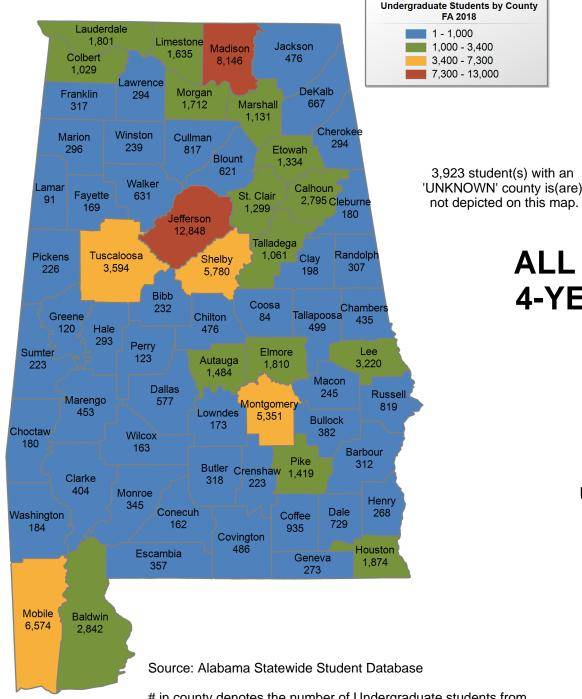
ALL ALABAMA **PUBLIC INSTITUTIONS**

FALL 2018 UNDERGRADUATE ENROLLMENT ONLY

UNDERGRADUATE STUDENTS

Total: 217,762 From Alabama: 165.181





in county denotes the number of Undergraduate students from each county who enrolled at Alabama public four-year institutions FA 2018.

FA 2018

1,000 - 3,400

3,400 - 7,300

7,300 - 13,000

3,923 student(s) with an

not depicted on this map.

1 - 1,000

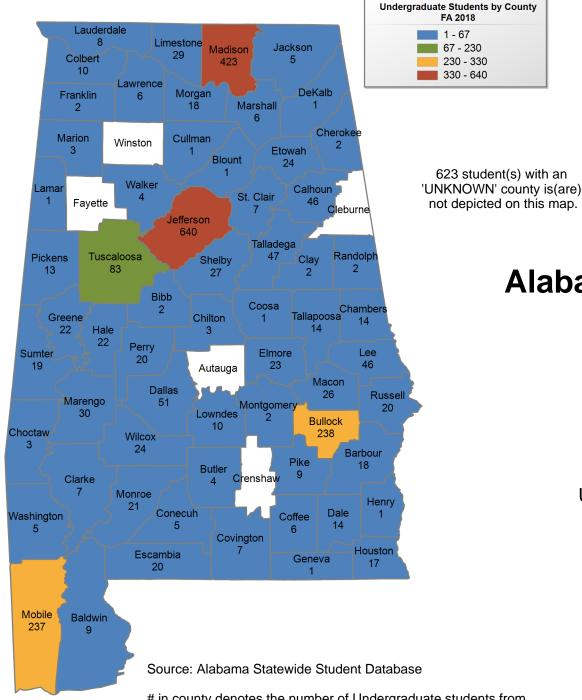
ALL ALABAMA PUBLIC 4-YEAR INSTITUTIONS

FALL 2018 UNDERGRADUATE ENROLLMENT ONLY

UNDERGRADUATE STUDENTS

Total: 137,511 From Alabama: 88.958





in county denotes the number of Undergraduate students from each county who enrolled at this institution FA 2018.

FA 2018

1 - 67

67 - 230

230 - 330

623 student(s) with an

not depicted on this map.

330 - 640

Alabama A&M University

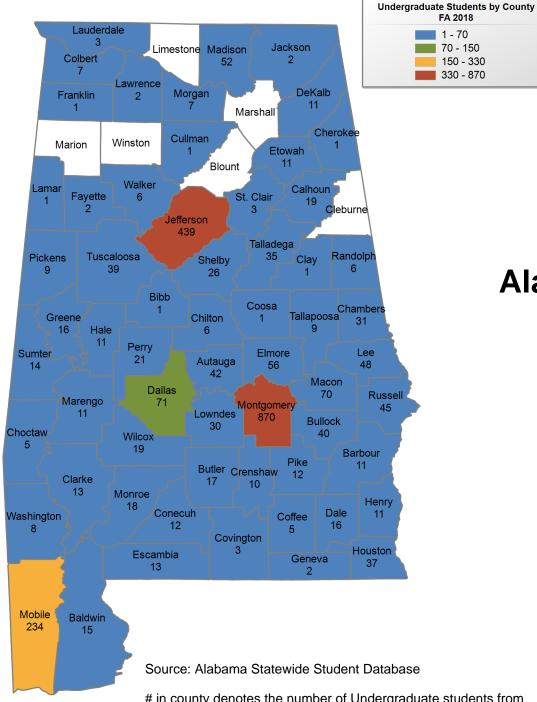
FALL 2018 UNDERGRADUATE ENROLLMENT ONLY

UNDERGRADUATE STUDENTS

Total: From Alabama:







in county denotes the number of Undergraduate students from each county who enrolled at this institution FA 2018.

FA 2018

1 - 70

70 - 150

330 - 870

150 - 330



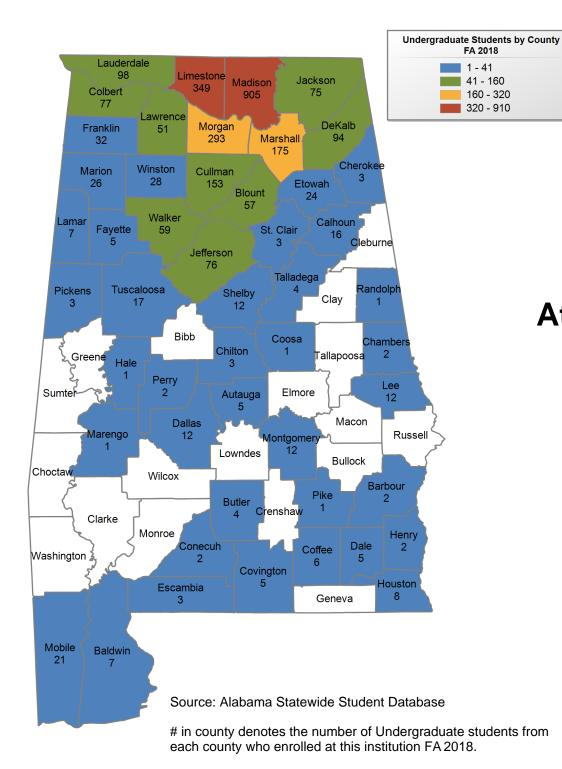
Alabama State University

FALL 2018 UNDERGRADUATE ENROLLMENT ONLY

UNDERGRADUATE STUDENTS

Total: 3,903 From Alabama: 2.538





Athens State University

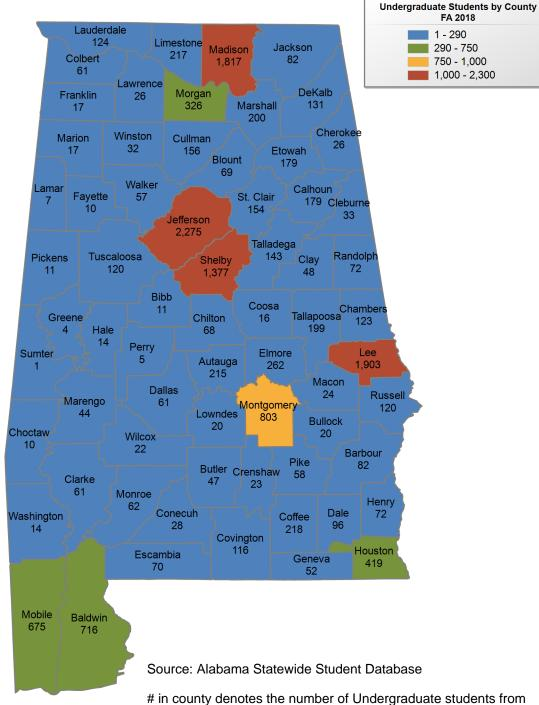
FALL 2018 UNDERGRADUATE ENROLLMENT ONLY

UNDERGRADUATE STUDENTS

 Total:
 2,886

 From Alabama:
 2,760





FA 2018

290 - 750

750 - 1,000

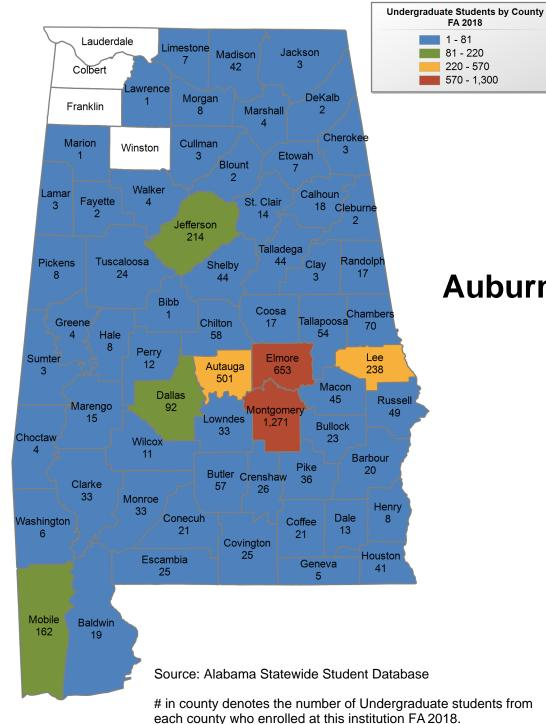
Auburn University

FALL 2018 UNDERGRADUATE ENROLLMENT ONLY

UNDERGRADUATE STUDENTS

Total: 24,628 From Alabama: 14.720





Auburn University at Montgomery

FA 2018 1 - 81

81 - 220

220 - 570

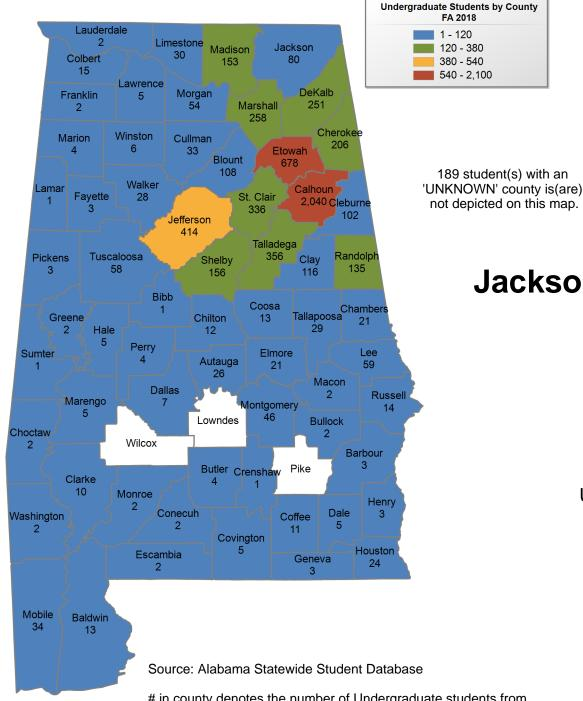
570 - 1,300

FALL 2018 UNDERGRADUATE ENROLLMENT ONLY

UNDERGRADUATE STUDENTS

Total: 4,632 From Alabama: 4.193





in county denotes the number of Undergraduate students from each county who enrolled at this institution FA 2018.

FA 2018

120 - 380

380 - 540

540 - 2,100

189 student(s) with an

not depicted on this map.

1 - 120

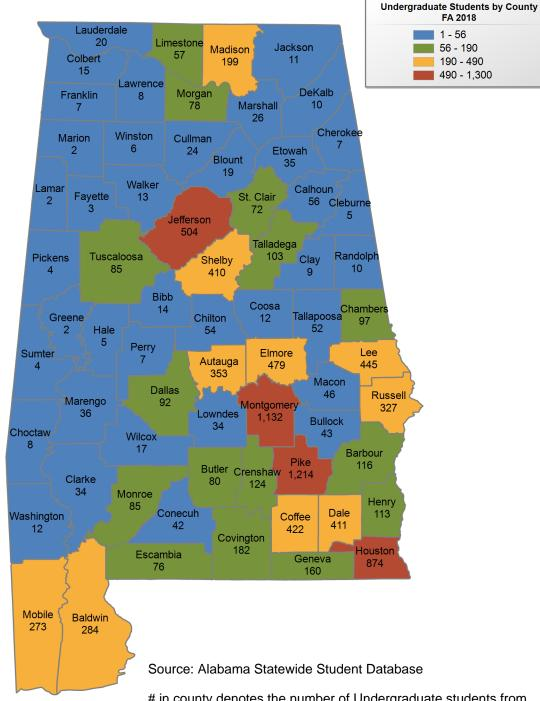
Jacksonville State University FALL 2018

UNDERGRADUATE ENROLLMENT ONLY

UNDERGRADUATE STUDENTS

Total: 7,321 From Alabama: 6.218





in county denotes the number of Undergraduate students from each county who enrolled at this institution FA 2018.

FA 2018

56 - 190

190 - 490

490 - 1,300

1 - 56

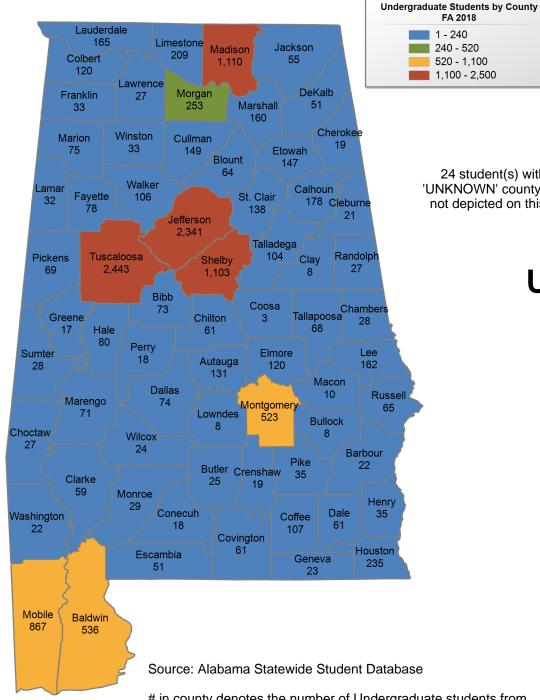
Troy University

FALL 2018 UNDERGRADUATE ENROLLMENT ONLY

UNDERGRADUATE STUDENTS

Total: 13,335 From Alabama: 9.561





24 student(s) with an

FA 2018

240 - 520

520 - 1,100

'UNKNOWN' county is(are) not depicted on this map.

University of Alabama

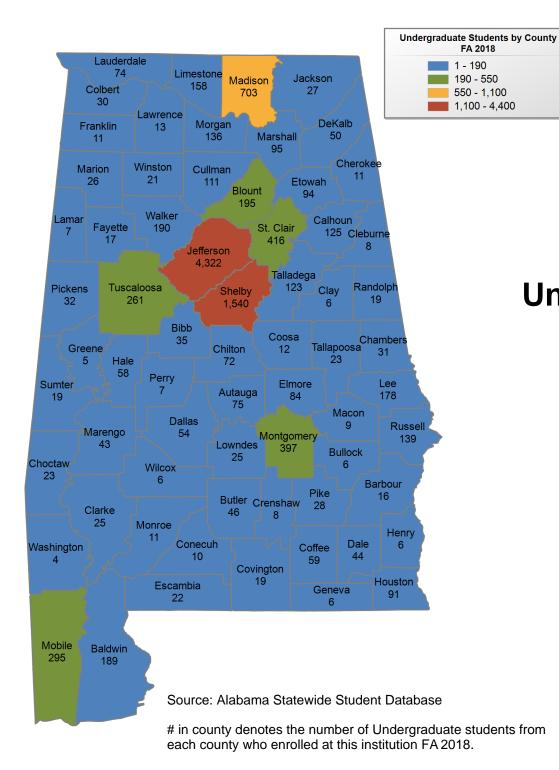
FALL 2018 UNDERGRADUATE ENROLLMENT ONLY

UNDERGRADUATE STUDENTS

Total: 33,030 From Alabama: 13.146



in county denotes the number of Undergraduate students from each county who enrolled at this institution FA 2018.



University of Alabama at Birmingham

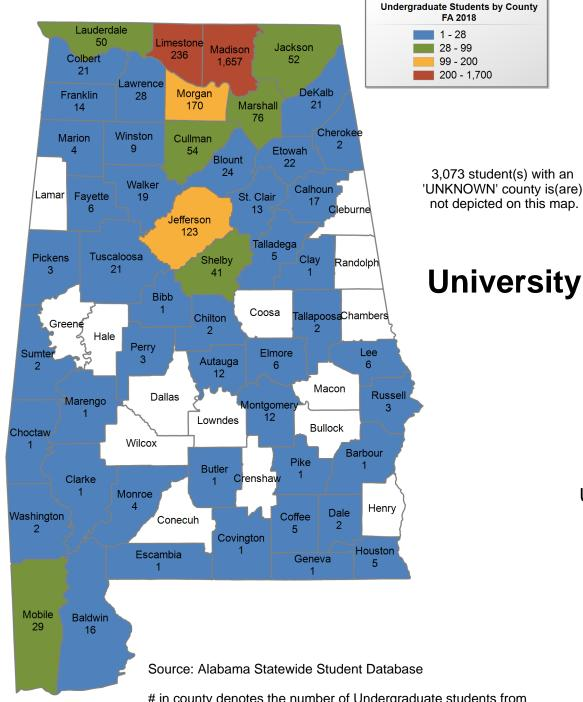
FALL 2018 UNDERGRADUATE ENROLLMENT ONLY

UNDERGRADUATE STUDENTS

 Total:
 13,877

 From Alabama:
 11,001





in county denotes the number of Undergraduate students from

FA 2018

1 - 28

28 - 99

99 - 200

200 - 1,700

3,073 student(s) with an

each county who enrolled at this institution FA 2018.

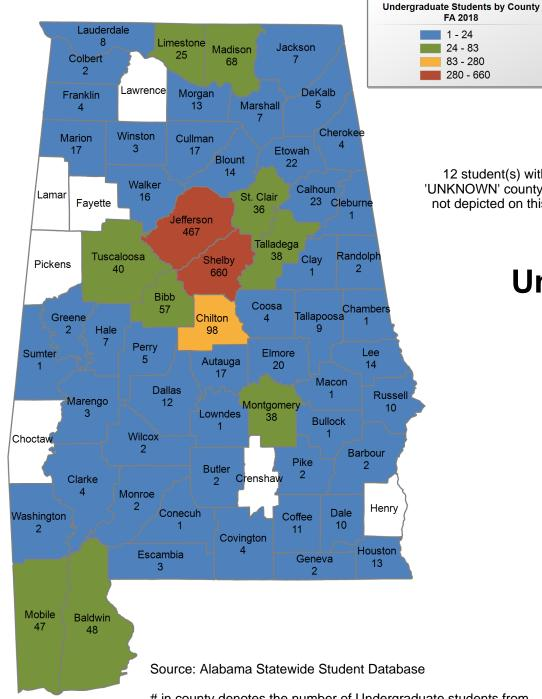
University of Alabama in Huntsville

FALL 2018 UNDERGRADUATE ENROLLMENT ONLY

UNDERGRADUATE STUDENTS

Total: 7,701 From Alabama: 5.883





in county denotes the number of Undergraduate students from each county who enrolled at this institution FA 2018.

FA 2018

1 - 24

24 - 83

280 - 660

83 - 280

12 student(s) with an

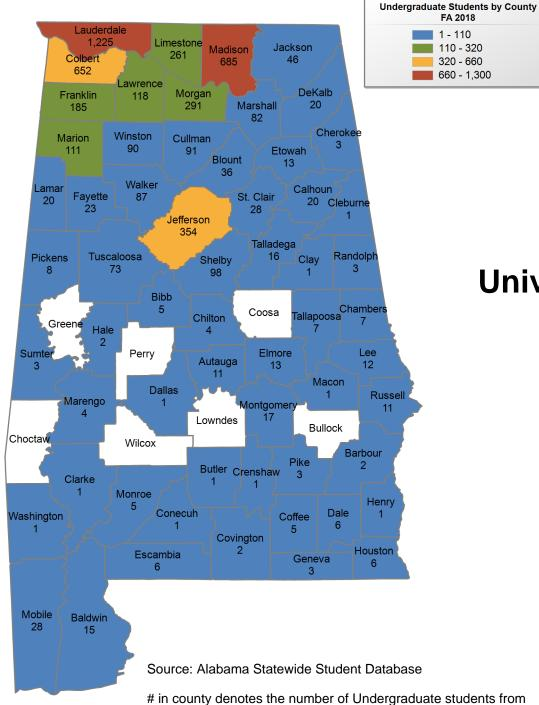
'UNKNOWN' county is(are) not depicted on this map. **University of Montevallo**

FALL 2018 UNDERGRADUATE ENROLLMENT ONLY

UNDERGRADUATE STUDENTS

Total: 2,297 From Alabama: 1.968





FA 2018

110 - 320

320 - 660

660 - 1,300

1 - 110

University of North Alabama

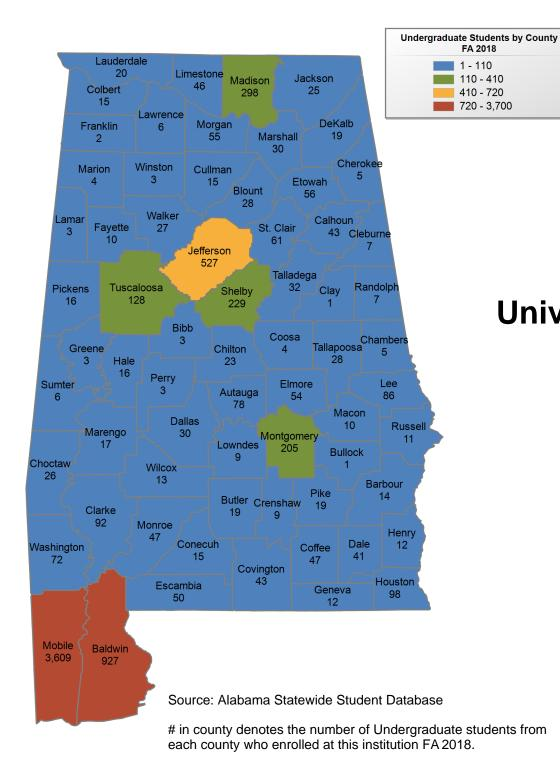
FALL 2018 UNDERGRADUATE ENROLLMENT ONLY

UNDERGRADUATE STUDENTS

Total: From Alabama:







University of South Alabama

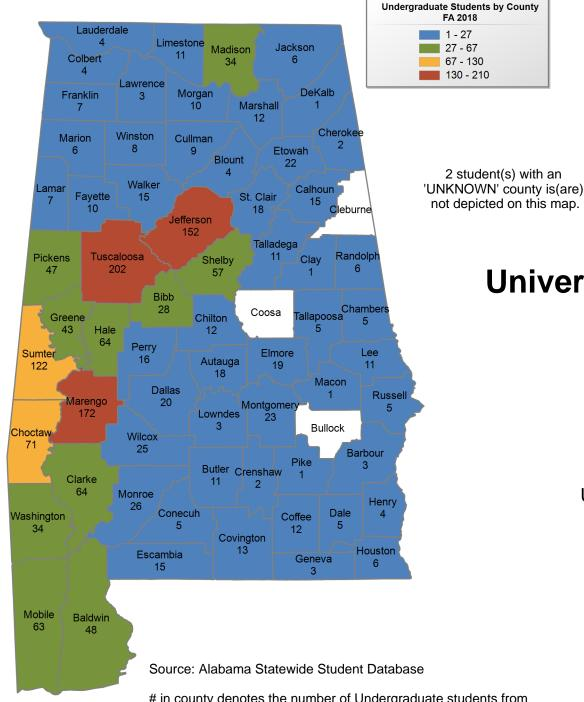
FALL 2018 UNDERGRADUATE ENROLLMENT ONLY

UNDERGRADUATE STUDENTS

 Total:
 10,405

 From Alabama:
 7,475





in county denotes the number of Undergraduate students from each county who enrolled at this institution FA 2018.

FA 2018

1 - 27

27 - 67

130 - 210

67 - 130

2 student(s) with an

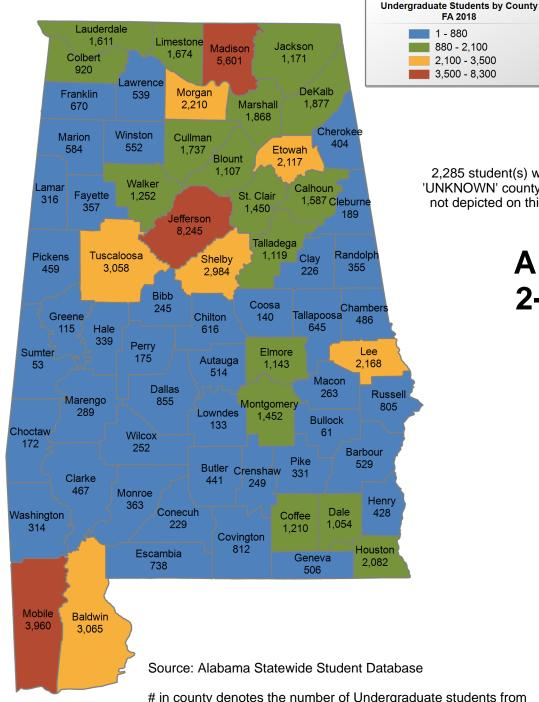
University of West Alabama FALL 2018

UNDERGRADUATE ENROLLMENT ONLY

UNDERGRADUATE STUDENTS

Total: 2,159 From Alabama: 1.664





2,285 student(s) with an 'UNKNOWN' county is(are)

not depicted on this map.

FA 2018

880 - 2,100

2,100 - 3,500

1 - 880

ALL ALABAMA PUBLIC 2-YEAR INSTITUTIONS

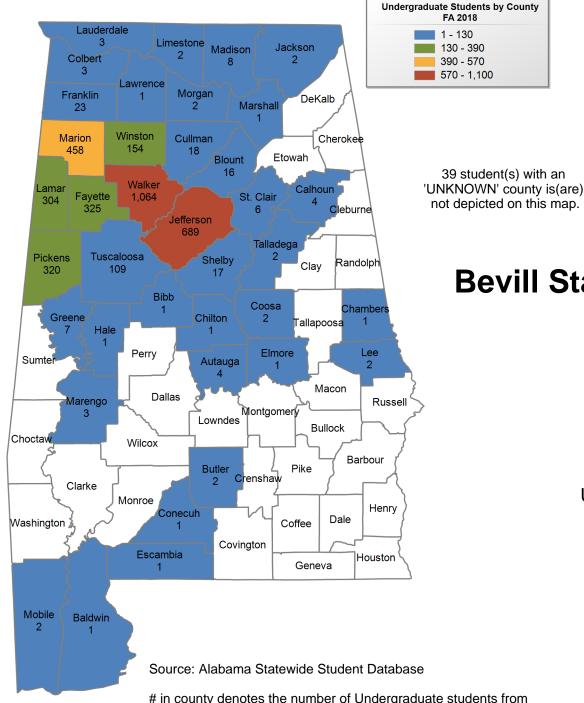
FALL 2018 UNDERGRADUATE ENROLLMENT ONLY

UNDERGRADUATE STUDENTS

Total: 80,251 From Alabama: 76.223



in county denotes the number of Undergraduate students from each county who enrolled at Alabama public two-year institutions FA 2018.



in county denotes the number of Undergraduate students from each county who enrolled at this institution FA 2018.

FA 2018

130 - 390

390 - 570

570 - 1,100

39 student(s) with an

not depicted on this map.

1 - 130

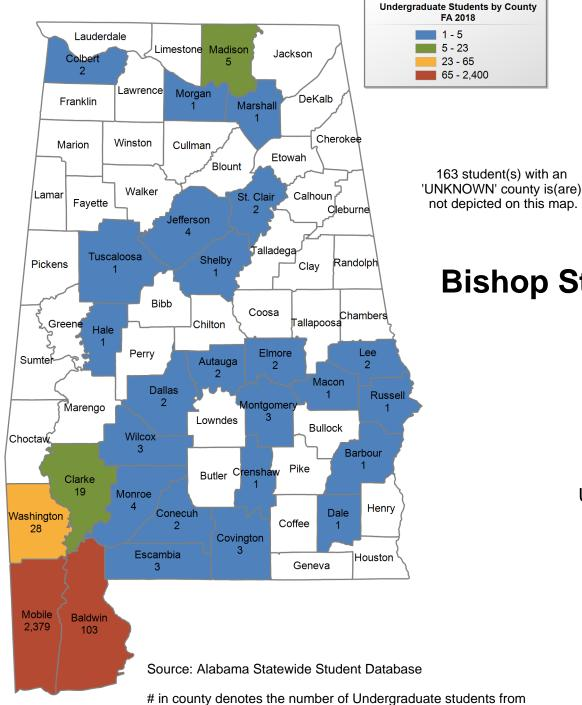
Bevill State Community College

FALL 2018 UNDERGRADUATE ENROLLMENT ONLY

UNDERGRADUATE STUDENTS

Total: 3,745 From Alabama: 3.600





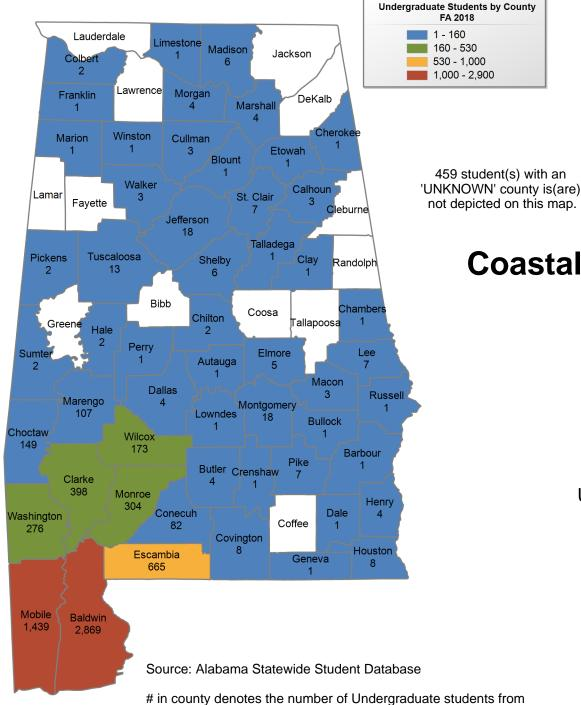
Bishop State Community College

FALL 2018 UNDERGRADUATE ENROLLMENT ONLY

UNDERGRADUATE STUDENTS

Total:2,860From Alabama:2,741





FA 2018

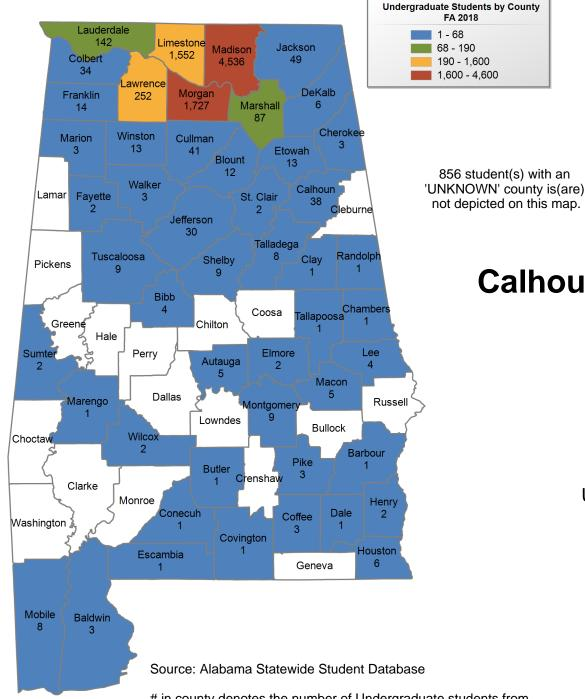
Coastal Alabama Community College

FALL 2018 UNDERGRADUATE ENROLLMENT ONLY

UNDERGRADUATE STUDENTS

Total: 7,422 From Alabama: 7.085





in county denotes the number of Undergraduate students from each county who enrolled at this institution FA 2018.

FA 2018

68 - 190

190 - 1,600

856 student(s) with an

not depicted on this map.

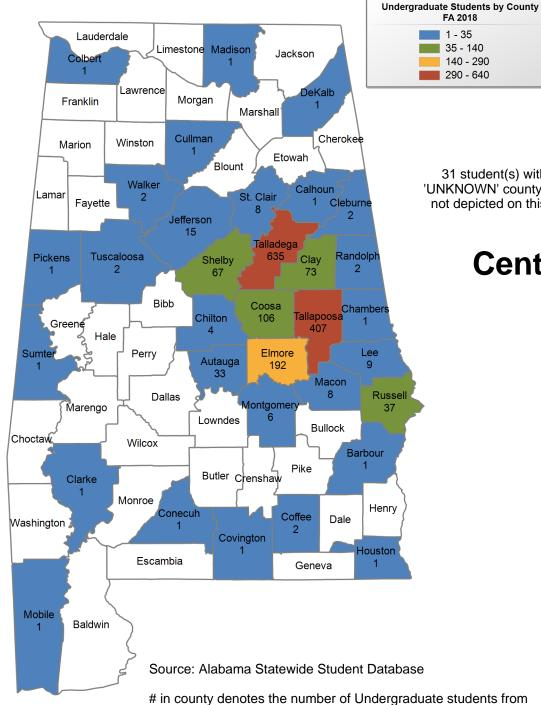
Calhoun Community College

FALL 2018 UNDERGRADUATE ENROLLMENT ONLY

UNDERGRADUATE STUDENTS

Total: 9,736 From Alabama: 9.510





31 student(s) with an 'UNKNOWN' county is(are) not depicted on this map.

FA 2018 1 - 35

35 - 140

140 - 290 290 - 640

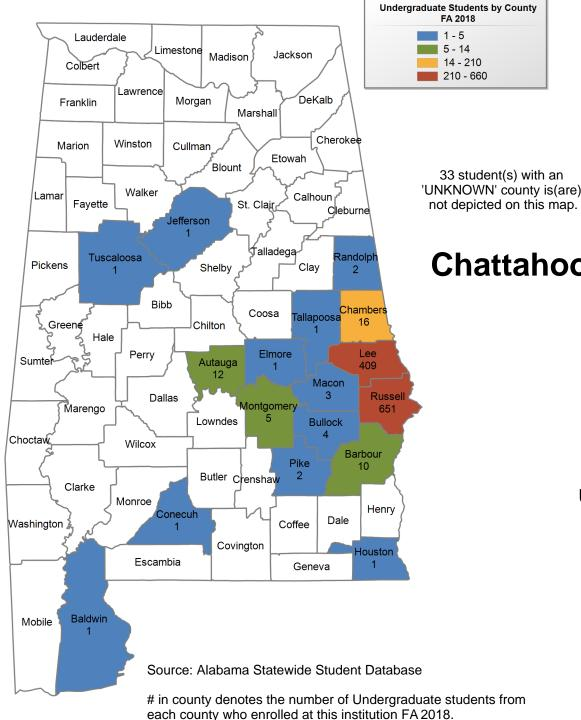
Central Alabama Community College

FALL 2018 UNDERGRADUATE ENROLLMENT ONLY

UNDERGRADUATE STUDENTS

Total: 1,682 From Alabama: 1.655





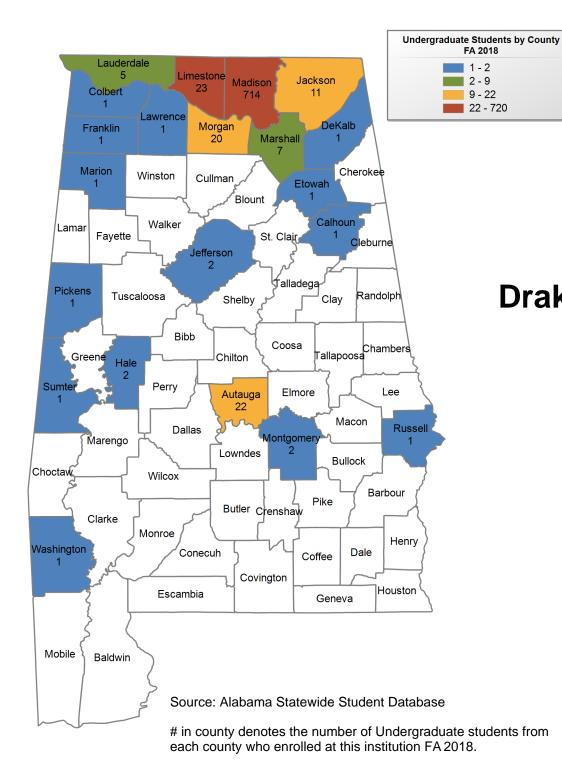
Chattahoochee Valley Community College

FALL 2018 UNDERGRADUATE ENROLLMENT ONLY

UNDERGRADUATE STUDENTS

Total:1,568From Alabama:1,154





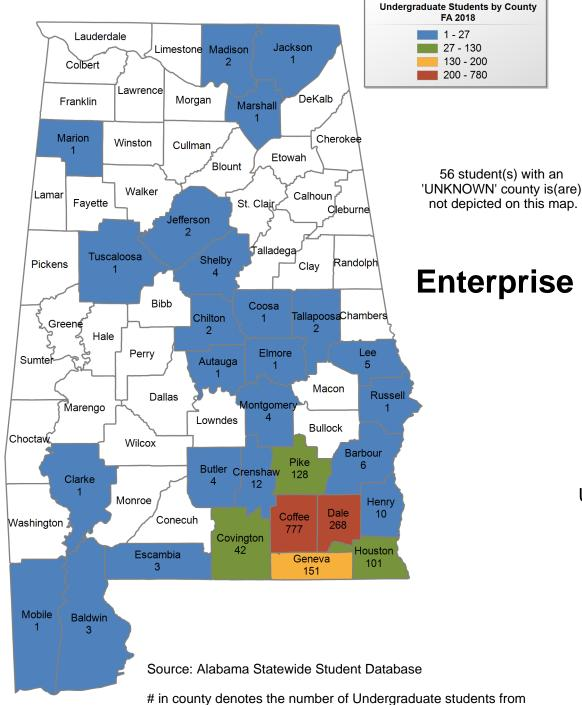
Drake State Community and Technical College

FALL 2018 UNDERGRADUATE ENROLLMENT ONLY

UNDERGRADUATE STUDENTS

Total:831From Alabama:819





Enterprise State Community College

27 - 130

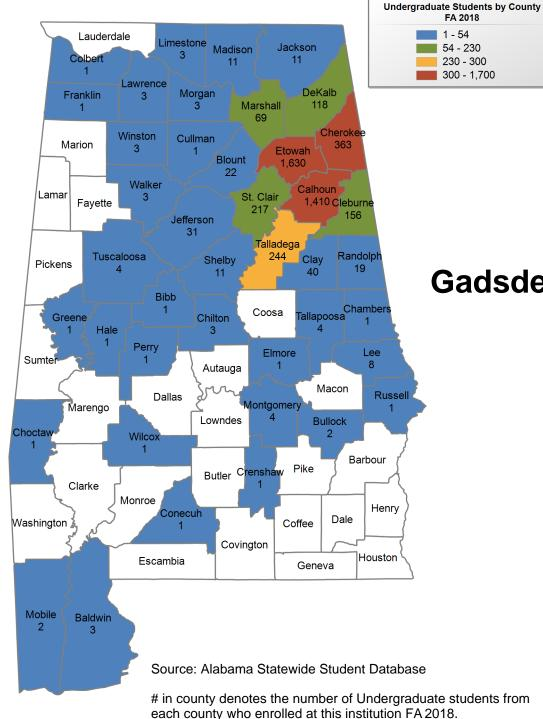
130 - 200

FALL 2018 UNDERGRADUATE ENROLLMENT ONLY

UNDERGRADUATE STUDENTS

Total: 1,705 From Alabama: 1.592





Gadsden State Community College

FA 2018 1 - 54

54 - 230

230 - 300

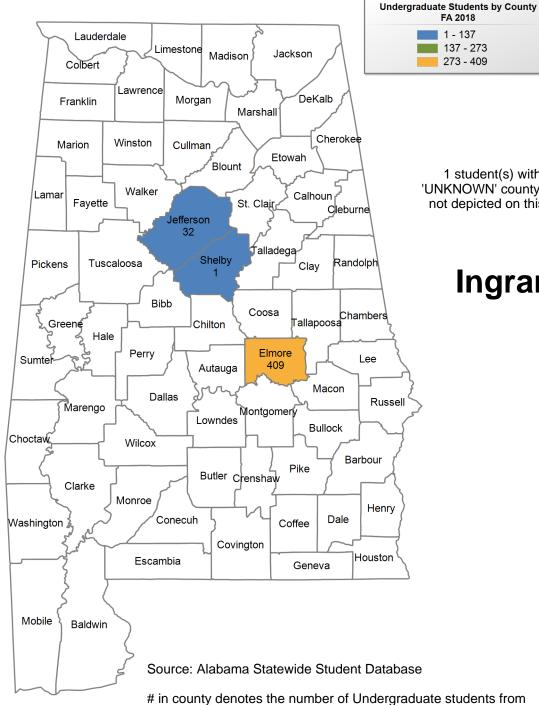
300 - 1,700

FALL 2018 UNDERGRADUATE ENROLLMENT ONLY

UNDERGRADUATE STUDENTS

Total: 4,736 From Alabama: 4.411





1 student(s) with an 'UNKNOWN' county is(are) not depicted on this map.

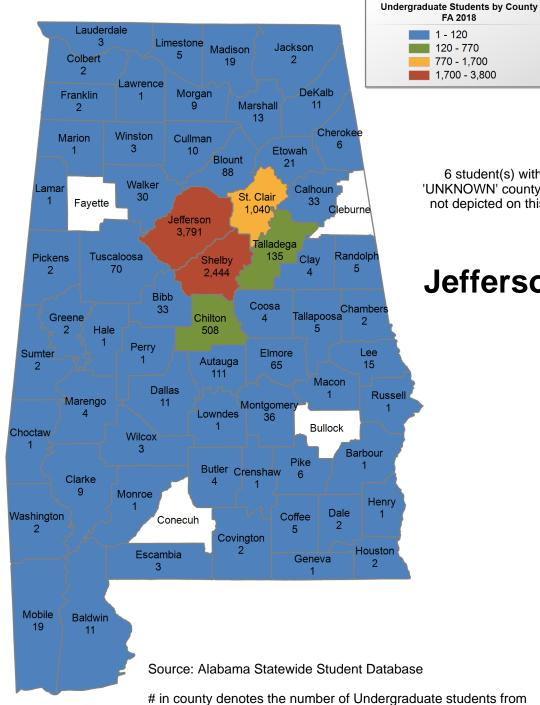
Ingram State Technical College

FALL 2018 UNDERGRADUATE ENROLLMENT ONLY

UNDERGRADUATE STUDENTS

Total: 443 From Alabama: 443





6 student(s) with an 'UNKNOWN' county is(are) not depicted on this map.

FA 2018

120 - 770

770 - 1,700

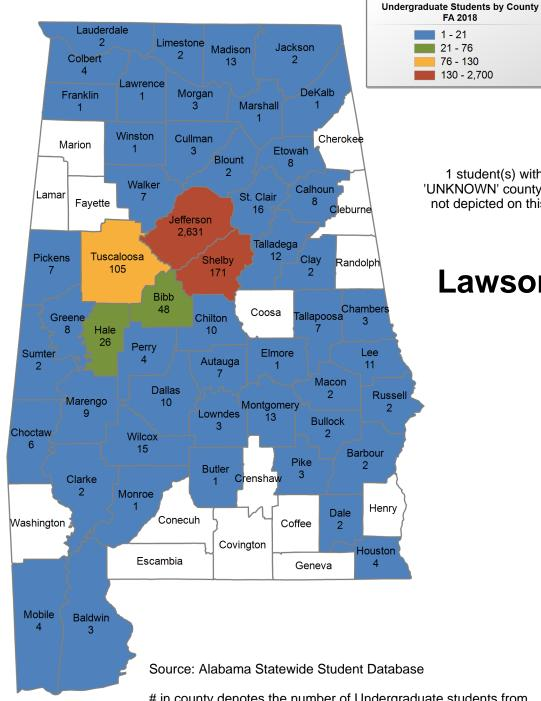
Jefferson State Community College

FALL 2018 UNDERGRADUATE ENROLLMENT ONLY

UNDERGRADUATE STUDENTS

Total: 9,082 From Alabama: 8.634





1 student(s) with an 'UNKNOWN' county is(are) not depicted on this map.

FA 2018

1 - 21

21 - 76

76 - 130

130 - 2,700

Lawson State Community College

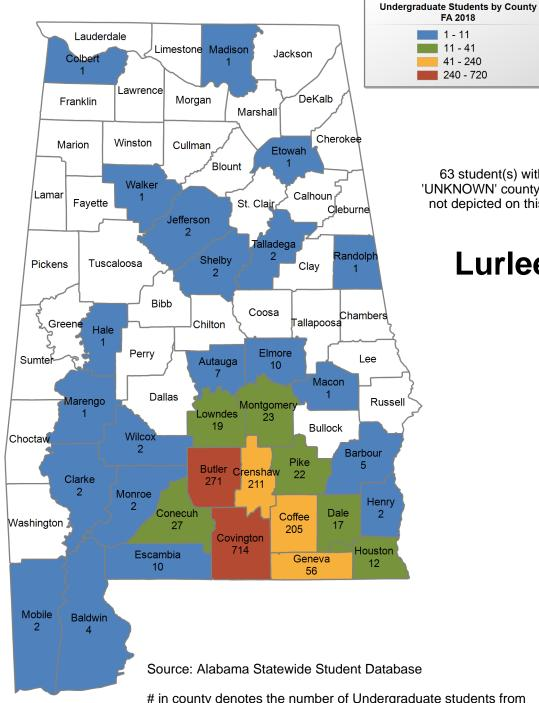
FALL 2018 UNDERGRADUATE ENROLLMENT ONLY

UNDERGRADUATE STUDENTS

Total: 3,274 From Alabama: 3.215



in county denotes the number of Undergraduate students from each county who enrolled at this institution FA 2018.



63 student(s) with an 'UNKNOWN' county is(are) not depicted on this map.

Lurleen B. Wallace Community College

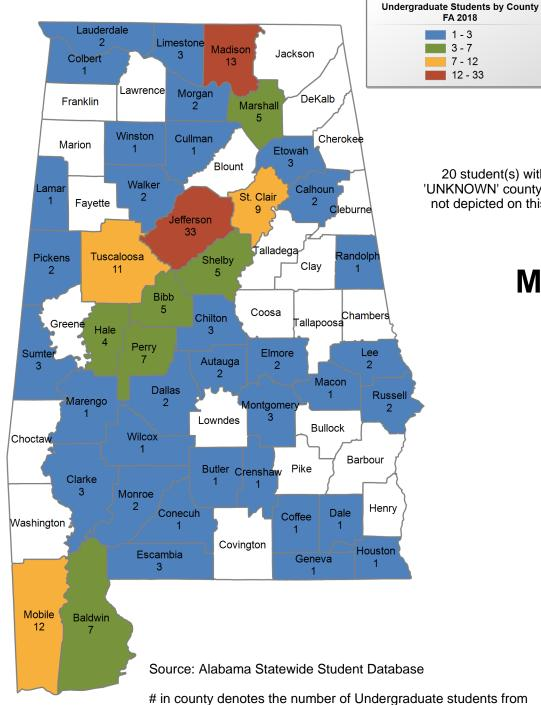
FALL 2018 UNDERGRADUATE ENROLLMENT ONLY

UNDERGRADUATE STUDENTS

Total: 1,784 From Alabama: 1.700



in county denotes the number of Undergraduate students from each county who enrolled at this institution FA 2018.



20 student(s) with an 'UNKNOWN' county is(are) not depicted on this map.

3 - 7

7 - 12

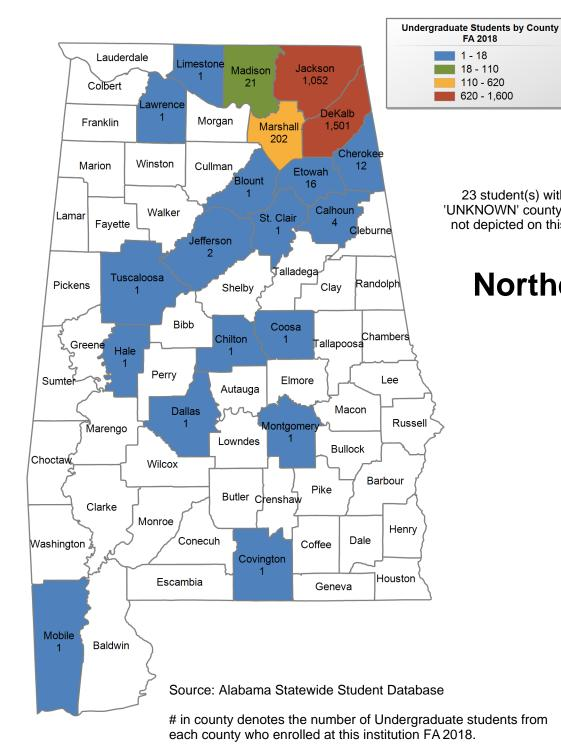
Marion Military Institute

FALL 2018 UNDERGRADUATE ENROLLMENT ONLY

UNDERGRADUATE STUDENTS

Total: 394 From Alabama: 189





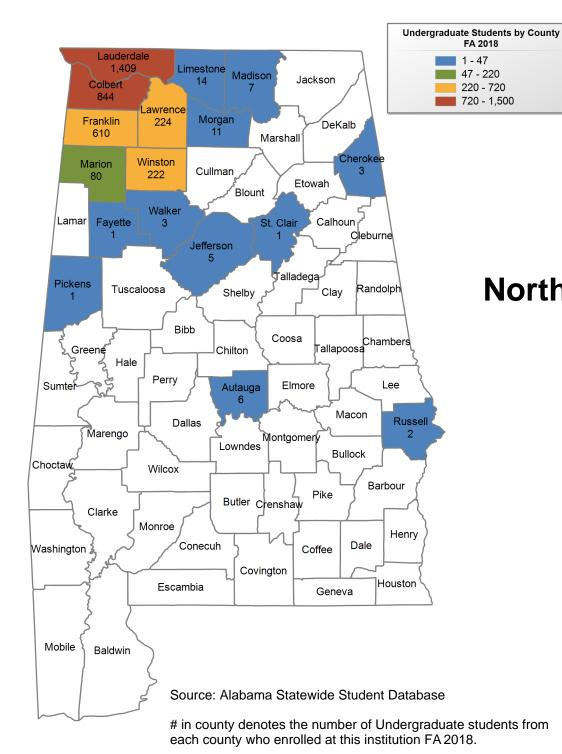
23 student(s) with an 'UNKNOWN' county is(are) not depicted on this map. Northeast Alabama Community College

FALL 2018 UNDERGRADUATE ENROLLMENT ONLY

UNDERGRADUATE STUDENTS

Total:2,884From Alabama:2,845





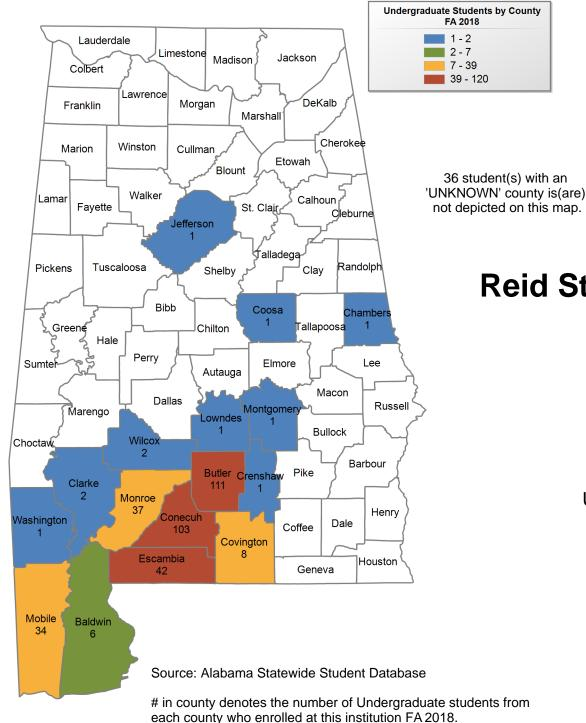
Northwest-Shoals Community College

FALL 2018 UNDERGRADUATE ENROLLMENT ONLY

UNDERGRADUATE STUDENTS

Total:3,541From Alabama:3,443





not depicted on this map.

Reid State Technical College

FALL 2018 UNDERGRADUATE ENROLLMENT ONLY

UNDERGRADUATE STUDENTS

Total:396From Alabama:388





in county denotes the number of Undergraduate students from

FA 2018

37 - 130

130 - 200

200 - 2,700

12 student(s) with an

1 - 37

each county who enrolled at this institution FA 2018.

Shelton State Community College **FALL 2018**

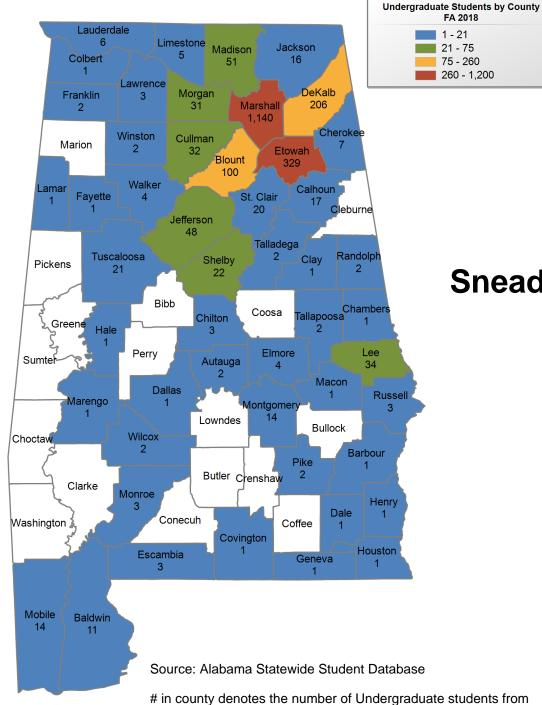
UNDERGRADUATE ENROLLMENT ONLY

UNDERGRADUATE STUDENTS

Total: From Alabama:







FA 2018

1 - 21

21 - 75

75 - 260

260 - 1,200

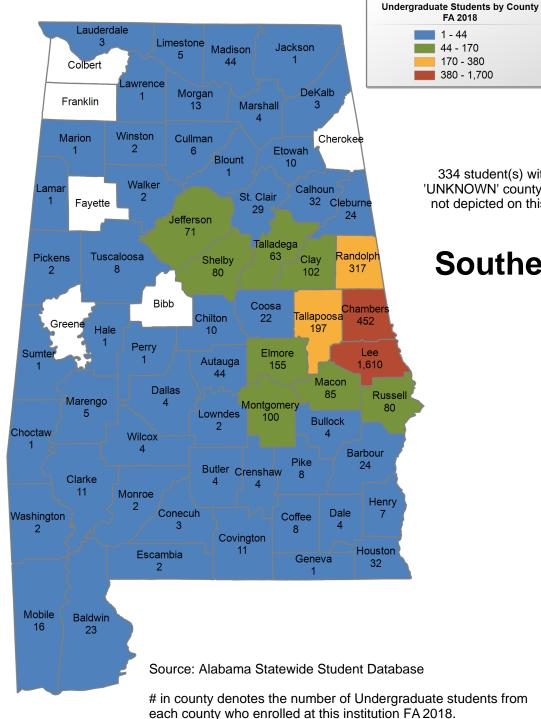
Snead State Community College

FALL 2018 UNDERGRADUATE ENROLLMENT ONLY

UNDERGRADUATE STUDENTS

Total: 2,281 From Alabama: 2.178





334 student(s) with an 'UNKNOWN' county is(are) not depicted on this map. **Southern Union State Community** College

FA 2018

44 - 170

170 - 380

380 - 1,700

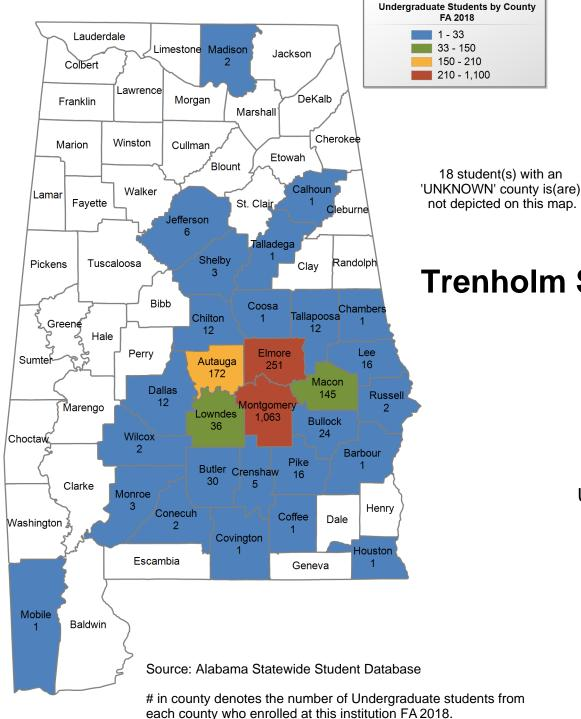
1 - 44

FALL 2018 UNDERGRADUATE ENROLLMENT ONLY

UNDERGRADUATE STUDENTS

Total: 4,531 From Alabama: 4.099





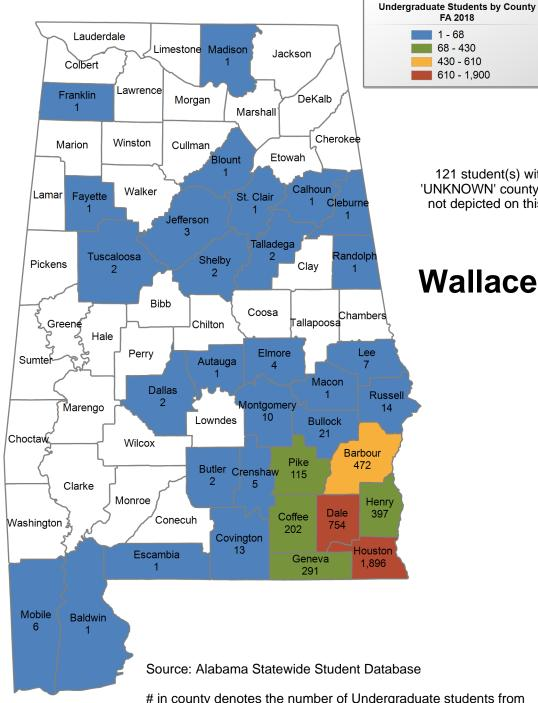
Trenholm State Community College

FALL 2018 UNDERGRADUATE ENROLLMENT ONLY

UNDERGRADUATE STUDENTS

Total:1,855From Alabama:1,841





121 student(s) with an 'UNKNOWN' county is(are) not depicted on this map.

Wallace Community College Dothan

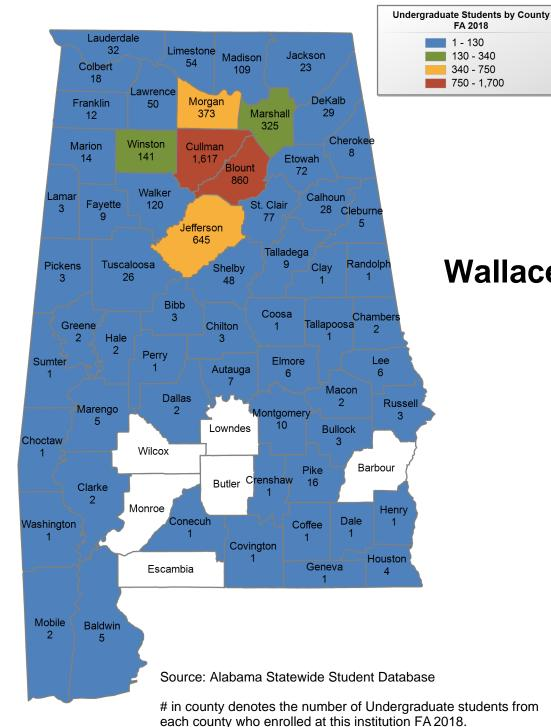
FALL 2018 UNDERGRADUATE ENROLLMENT ONLY

UNDERGRADUATE STUDENTS

Total: 4,613 From Alabama: 4.353



in county denotes the number of Undergraduate students from each county who enrolled at this institution FA 2018.



Wallace State Community College Hanceville

FA 2018

130 - 340

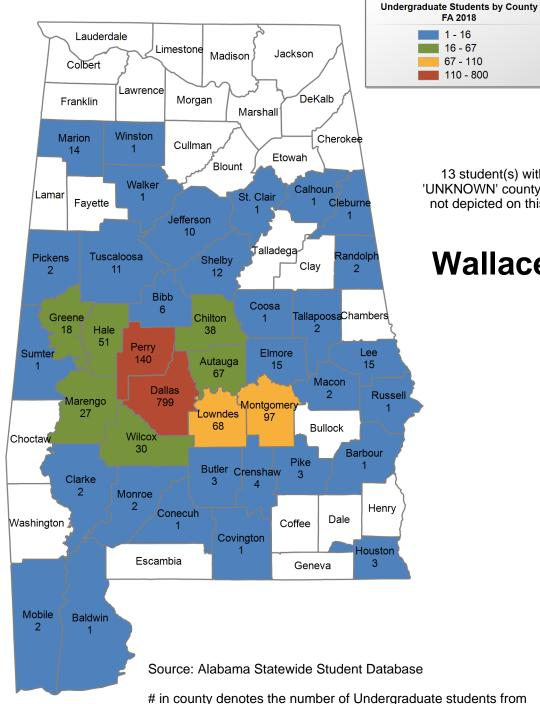
340 - 750

FALL 2018 UNDERGRADUATE ENROLLMENT ONLY

UNDERGRADUATE STUDENTS

Total: 5,057 From Alabama: 4.810





13 student(s) with an 'UNKNOWN' county is(are) not depicted on this map.

Wallace State Community College Selma

FALL 2018 UNDERGRADUATE ENROLLMENT ONLY

UNDERGRADUATE STUDENTS

Total: From Alabama:





in county denotes the number of Undergraduate students from each county who enrolled at this institution FA 2018.