
INSTITUTIONAL STUDENT PROFILES FALL 2021





ALABAMA COMMISSION ON HIGHER EDUCATION

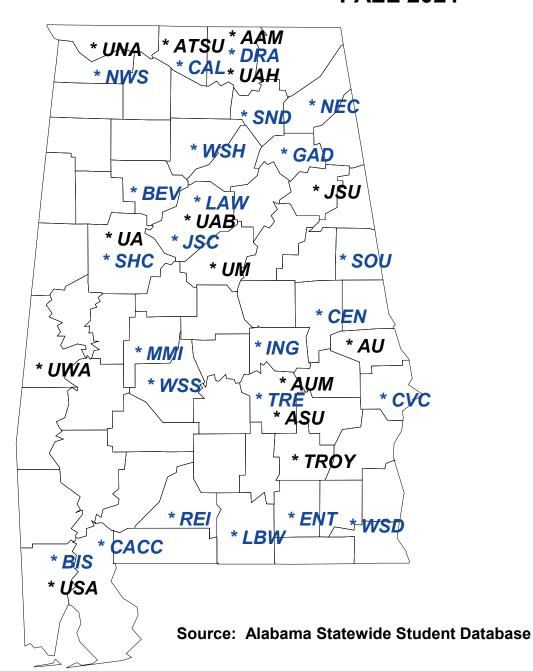
https://www.ache.edu/ACHE DynamicData.aspx

* Includes Data on some Independent Colleges

Source: Alabama Statewide Student Database



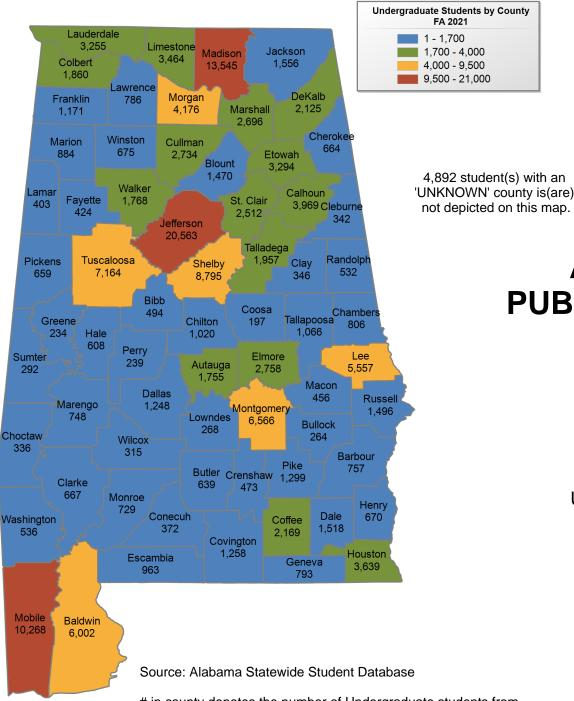
ALABAMA COMMISSION ON HIGHER EDUCATION INSTITUTIONAL STUDENT PROFILES FALL 2021



ALL PUBLIC INSTITUTIONS

Alabama A&M University (AAM) Alabama State University (ASU) Athens State University (ATSU) Auburn University (AU) Auburn University at Montgomery (AUM) Jacksonville State University (JSU) **Troy University (TROY)** University of Alabama (UA) University of Alabama at Birmingham (UAB) University of Alabama in Huntsville (UAH) University of Montevallo (UM) University of North Alabama (UNA) University of South Alabama (USA) University of West Alabama (UWA) **Bevill State Community College (BEV)** Bishop State Community College (BIS) Calhoun Community College (CAL) Central Alabama Community College (CEN) Chattahoochee Valley Community College (CVC) Coastal Alabama Community College (CACC) Drake State Community and Technical College (DRA) **Enterprise State Community College (ENT)** Gadsden State Community College (GAD) Ingram State Technical College (ING) Jefferson State Community Collège (JSC) **Lawson State Community College (LAW)** Lurleen B. Wallace Community College (LBW) Marion Military Institute (MMI) Northeast Alabama Community College (NEC) Northwest-Shoals Community College (NWS) Reid State Technical College (REI) **Shelton State Community College (SHC) Snead State Community College (SND)** Southern Union State Community College (SOU) Trenholm State Community College (TRE) Wallace Community College Dothan (WSD) Wallace State Community College Hanceville (WSH)

Wallace State Community College Selma (WSS)

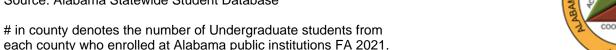


ALL ALABAMA PUBLIC INSTITUTIONS

FALL 2021 UNDERGRADUATE ENROLLMENT ONLY

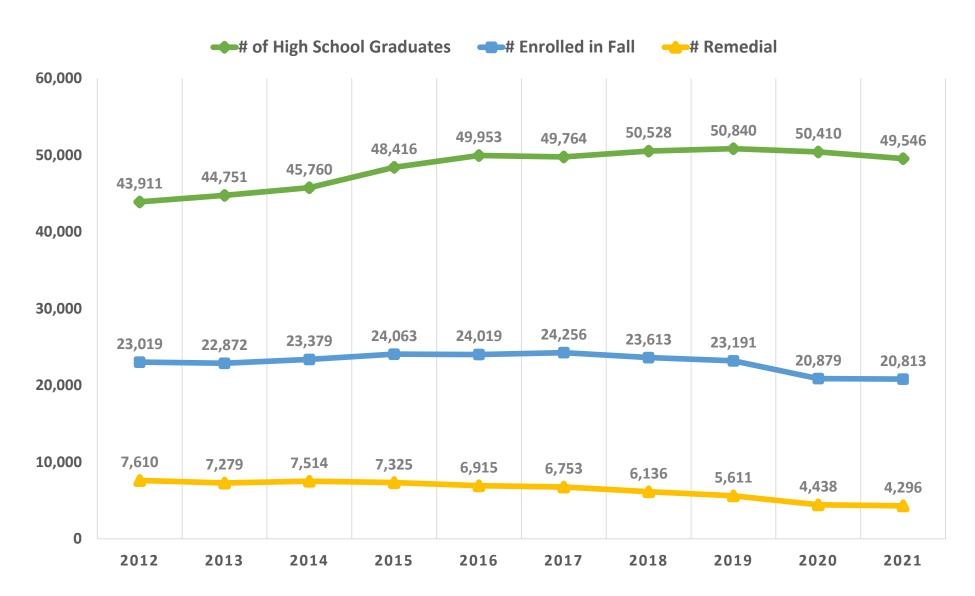
UNDERGRADUATE STUDENTS

Total: 207,504 From Alabama: 158,156





Historical Summary of Number of Alabama Public High School Graduates Enrolled in Alabama Public Colleges and Universities the Fall after High School Graduation and Those Taking Remedial Math and/or Remedial English

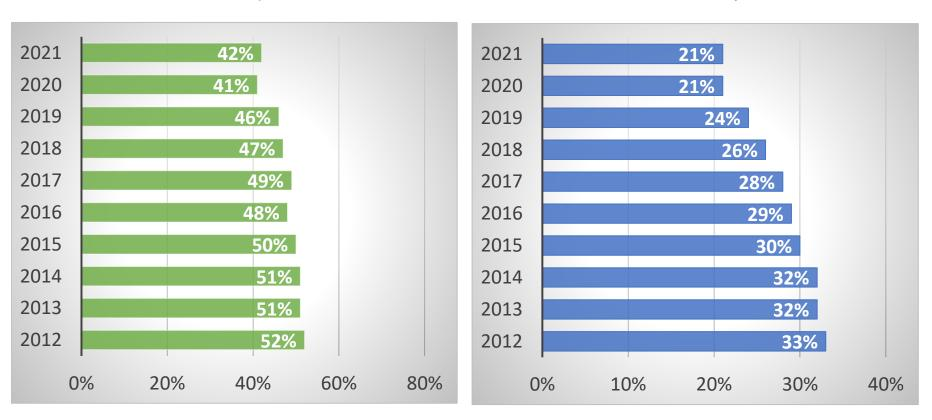


Source: Alabama Statewide Student Database and Alabama State Department of Education.

Percentage of Alabama Public High School Graduates Enrolled in Alabama Public Institutions the Fall after High School Graduation and Those Taking Remedial Math and/or Remedial English

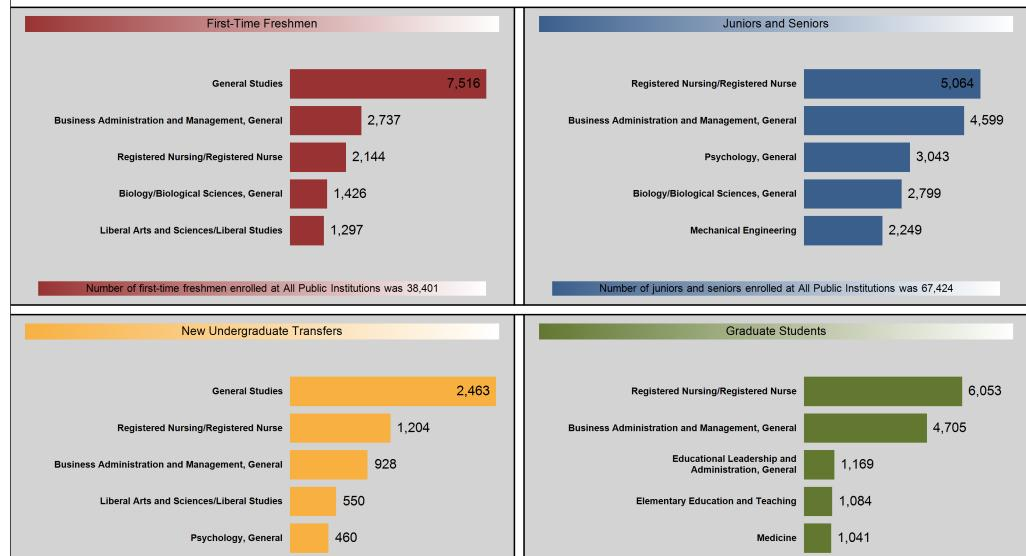
Percent Enrolled, 2012 - 2021

Percent Remediated, 2012 - 2021



SOURCE: Alabama Statewide Database and Alabama State Department of Education.

ACHE Summary of Top 5 Major of Students Enrolled FA21 for All Public Institutions (Total Number of Students at All Public Institutions was 249,863)*



Number of graduate students enrolled at All Public Institutions was 42,359

Number of undergraduate transfers enrolled at All Public Institutions was 13,900

^{*}The total number of enrollments includes other categories that are not depicted in these charts. SOURCE: Alabama Statewide Student Database.

Fall Enrollment by Origin of Students Fall 2017 thru Fall 2021

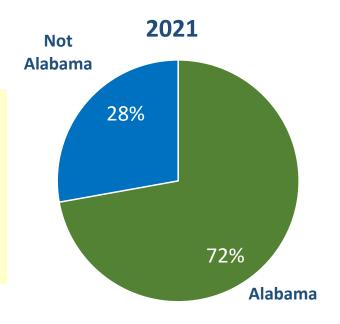
Table: Over the last five years, the number of **Alabama** Students decreased **-2.6%** while students <u>not</u> from Alabama grew 0.9%.

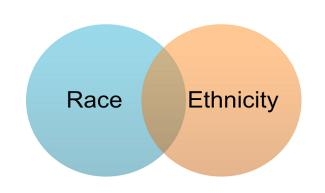
	2017	2018	2019	2020	2021	1-Yr Change	5-Yr Change
Alabama	185,076	183,925	182,725	175,287	180,343	2.9%	-2.6%
Not from Alabama	68,914	70,950	71,783	70,866	69,520	-1.9%	0.9%
Total	253,990	254,875	254,508	246,153	249,863	1.5%	-1.6%

Not Alabama 2017 Alabama 73% Alabama

Percent of Total Enrollment

Between 2017 and 2021, the percentage of nonresident students increased 1% while resident students decreased 1%.



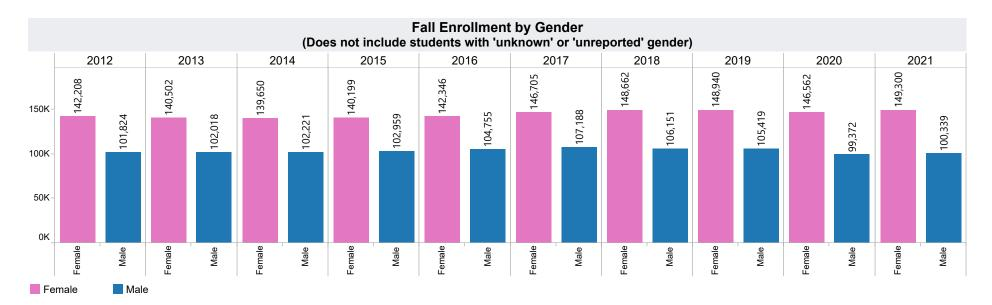


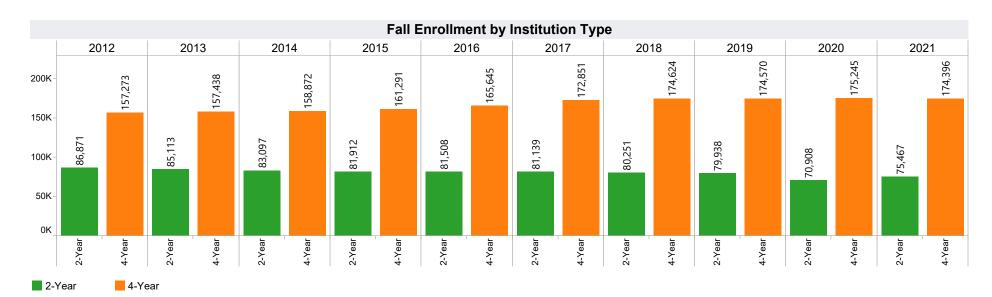
Alabama Public Institutions Fall Enrollment by Race/Ethnicity

	FA 2017	FA 2018	FA 2019	FA 2020	FA 2021	1-Year Change	5-Year Change
African Am/Black, Non-Hispanic	57,481	57,232	56,550	53,055	55,652	4.9%	-3.2%
Am Indian or Alaskan Native	1,574	1,555	1,388	1,246	1,172	-5.9%	-25.5%
Asian	4,645	4,918	5,108	5,120	5,207	1.7%	12.1%
Hispanic	8,606	9,172	10,383	10,489	11,481	9.5%	33.4%
White, Non-Hispanic	162,017	161,184	158,627	152,911	153,696	0.5%	-5.1%
Non-Resident Alien	8,472	8,449	8,557	7,228	7,050	-2.5%	-16.8%
Multiracial Designations	5,789	6,398	7,014	7,423	7,748	4.4%	33.8%
	·						
Native Hawaiian or Other Pacific Island	212	219	225	188	210	11.7%	-0.9%
Unknown/Not Reported	5,194	5,748	6,656	8,493	7,647	-10.0%	47.2%

SOURCE: Alabama Statewide Student Database

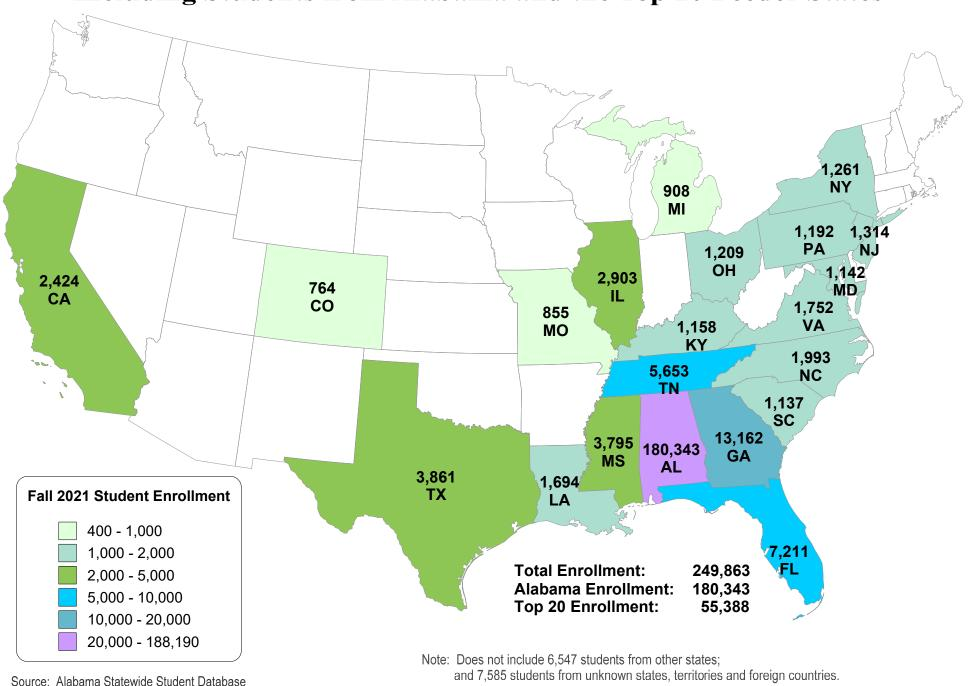
ACHE Summary of Fall Enrollment at Alabama Public Institutions from 2012 thru 2021 by Gender and Institution Type



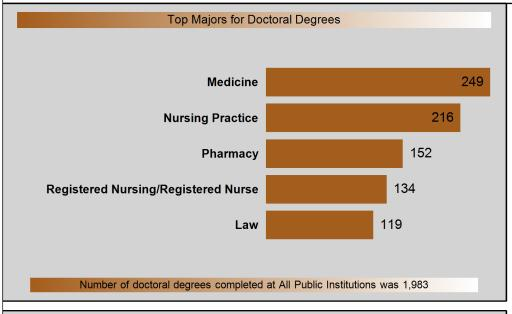



Source: Alabama Statewide Student Database.


Fall 2021 Enrollment in Alabama Public Colleges and Universities Including Students from Alabama and the Top 20 Feeder States

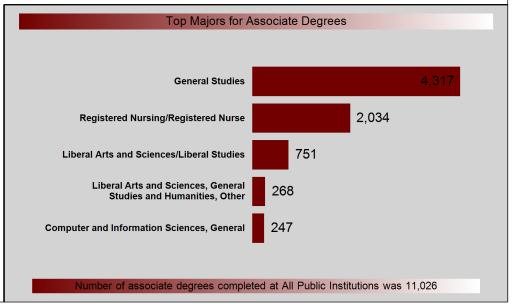


ACHE Summary of 2020-2021 Top 5 Completions by Major and Level for All Public Institutions (Total Number of Completions at All Public Institutions was 65,485)*





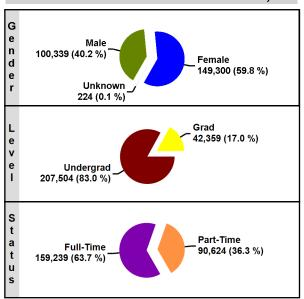




^{*}The total number of completions includes other award levels that are not depicted in these charts. SOURCE: Alabama Statewide Student Database.

Total Enrollment

249,863



Students Enrolled in Remedial Courses

Math Only	6,910
English Only	2,254
Math & English	2,531

Enrollment by Type of Tuition Paid

<u>Type</u>	<u>Undergraduate</u>	Graduate
In-State	156,636	18,196
Out-of-State	36,298	9,803
Non-Resident Exempt, paying In-State	6,493	3,298
Consortium	471	241
Distance Education	7,606	10,821

Financial Aid	
Received	172,364
Not Received	77,499
Migration within Alabama Public Institutions	
Transfer In	10,237

Transfer Out

10.237



Fall 2021 ALABAMA

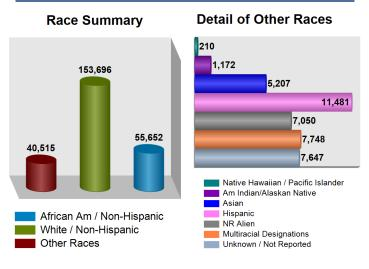
All Public Institutions



Institutional Student Profiles Alabama Commission on Higher Education www.ache.edu

Source: Alabama Statewide Student Database Includes Credit Students Only

Race/Ethnicity



Origins of All Students	
Florida	7,211
Georgia	13,162
Mississippi	3,795
Tennessee	5,653
Other US States and Territories	33,569
Non-US	6,130
From Alabama	180,343

Top Five Alabama Counties - Undergraduate Students

Jefferson	10%
Madison	7%
Mobile	5%
Shelby	4%
Tuscaloosa	3%

Top Five Alabama Public - Feeder High Schools

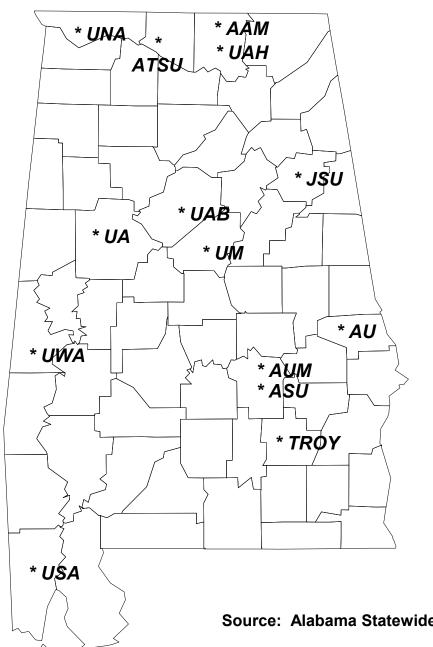
# of 2020-21 H.S. Gra	20,813	
Auburn	Auburn City	360
Hoover	Hoover City	359
James Clemens	Madison City	276
Vestavia Hills	Vestavia Hills City	268
Sparkman	Madison County	259

Summary of 2020-2021 Completions

<1 Year	8,743
<2 Year	3,107
Associate	11,026
<4 Year	0
Baccalaureate	27,920
Post Baccalaureate	657
Master's	11,399
Post Master's	650
Doctoral	1,983

# of Fall 2020 Cohort Students	38,361
Enrolled or Completed Same Inst. FA 2021	71%
Enrolled Other AL Public Inst. FA 2021	4%

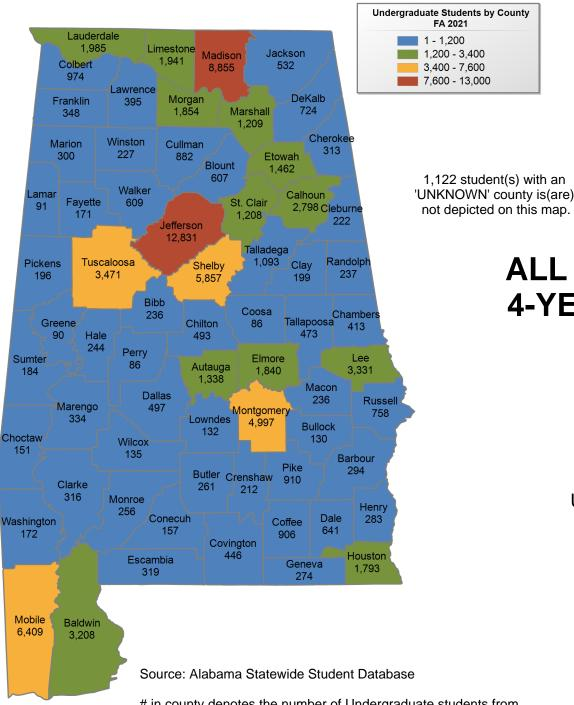
ALABAMA COMMISSION ON HIGHER EDUCATION INSTITUTIONAL STUDENT PROFILES **FALL 2021**



ALL PUBLIC 4-YEAR **INSTITUTIONS**

Alabama A&M University (AAM) **Alabama State University (ASU) Athens State University (ATSU) Auburn University (AU) Auburn University at Montgomery (AUM)** Jacksonville State University (JSU) **Troy University (TROY)** University of Alabama (UA) University of Alabama at Birmingham (UAB) **University of Alabama in Huntsville (UAH) University of Montevallo (UM) University of North Alabama (UNA) University of South Alabama (USA) University of West Alabama (UWA)**

Source: Alabama Statewide Student Database



ALL ALABAMA PUBLIC 4-YEAR INSTITUTIONS

FALL 2021 UNDERGRADUATE ENROLLMENT ONLY

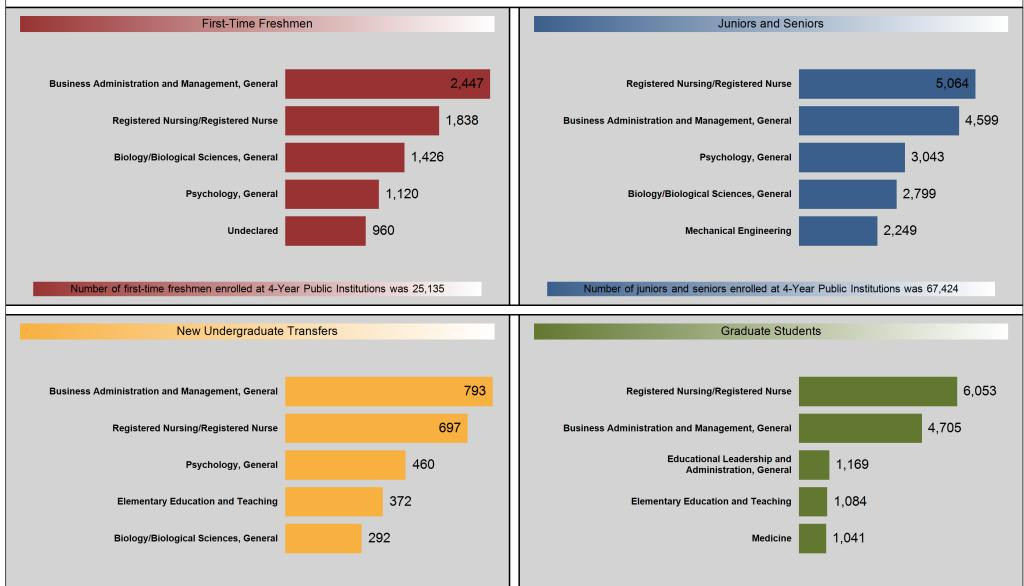
UNDERGRADUATE STUDENTS

Total: 132,037 From Alabama: 85,754

in county denotes the number of Undergraduate students from each county who enrolled at Alabama public four-year institutions FA 2021.



ACHE Summary of Top 5 Major of Students Enrolled FA21 for 4-Year Public Institutions (Total Number of Students at 4-Year Public Institutions was 174,396)*



Number of graduate students enrolled at 4-Year Public Institutions was 42,359

Number of undergraduate transfers enrolled at 4-Year Public Institutions was 8,549

^{*}The total number of enrollments includes other categories that are not depicted in these charts. SOURCE: Alabama Statewide Student Database.



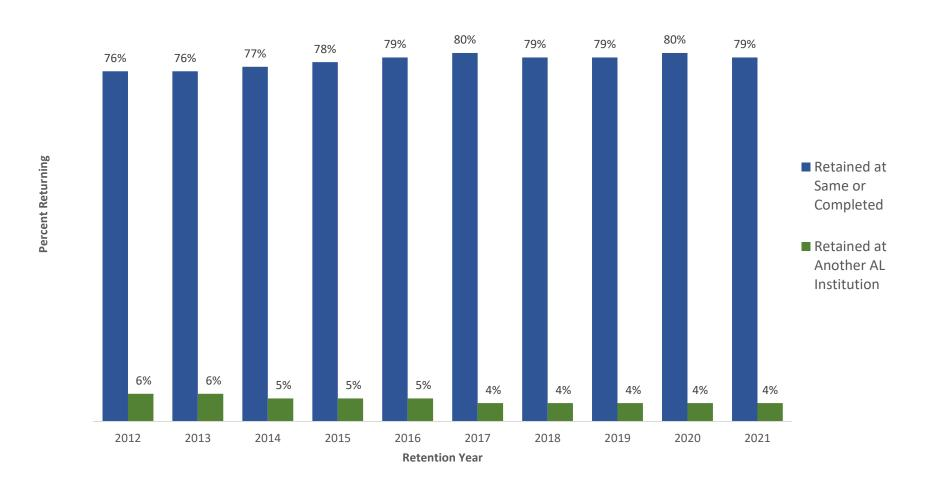
Enrollment at Alabama Public Four-Year Institutions

Institutions	Fall 2017	Fall 2018	Fall 2019	Fall 2020	Fall 2021	1-Year Change	5-Year Change
Alabama A&M University	6,001	6,106	6,172	5,977	5,969	-0.1%	-0.5%
Alabama State University	4,760	4,413	4,190	4,072	3,964	-2.7%	-16.7%
Athens State University	3,116	3,045	2,945	2,867	2,794	-2.5%	-10.3%
Auburn University	29,776	30,440	30,460	30,737	31,526	2.6%	5.9%
Auburn University at Montgomery	4,894	5,211	5,188	5,212	5,073	-2.7%	3.7%
Jacksonville State University	8,567	8,479	9,021	9,238	9,540	3.3%	11.4%
Troy University	16,999	16,537	16,075	16,087	14,537	-9.6%	-14.5%
University of Alabama	38,563	38,392	38,103	37,842	38,320	1.3%	-0.6%
University of Alabama at Birmingham	20,933	21,965	22,117	22,569	22,300	-1.2%	6.5%
University of Alabama in Huntsville	9,101	9,736	9,988	10,000	9,636	-3.6%	5.9%
University of Montevallo	2,717	2,616	2,559	2,600	2,625	1.0%	-3.4%
University of North Alabama	7,209	7,644	7,702	8,086	8,526	5.4%	18.3%
University of South Alabama	15,569	14,834	14,397	14,224	13,992	-1.6%	-10.1%
University of West Alabama	4,646	5,206	5,653	5,734	5,594	-2.4%	20.4%
Grand Totals	172,851	174,624	174,570	175,245	174,396	-0.5%	0.9%

Source: Alabama Statewide Student Database

Historical Summary of Student Retention Rates Alabama Public 4-Year Institutions

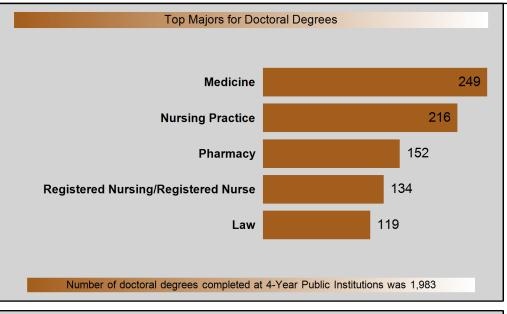
Percentage of First-Time Degree-Seeking Student Returning for a Second Year





Note: Fall to Fall Retention Report Includes Full-Time and Part-Time Cohort Students.

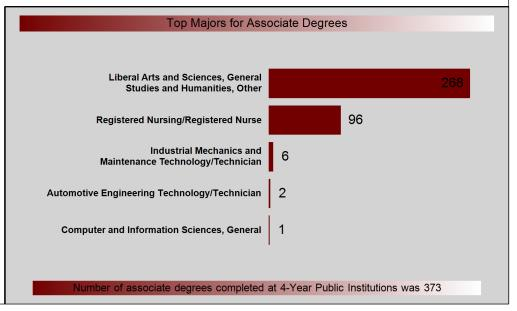
Source: ALABAMA STATEWIDE STUDENT DATABASE

ACHE Summary of 2020-2021 Top 5 Completions by Major and Level for 4-Year Public Institutions (Total Number of Completions at 4-Year Public Institutions was 43,212)*





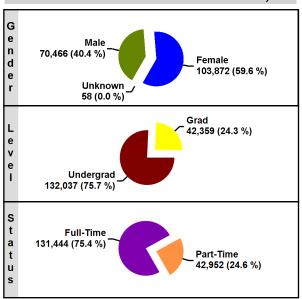




^{*}The total number of completions includes other award levels that are not depicted in these charts. SOURCE: Alabama Statewide Student Database.

Total Enrollment

174,396



Math Only	3,198
English Only	722
Math & English	1,189

Enrollment by Type of Tuition Paid

<u>Type</u>	<u>Undergraduate</u>	<u>Graduate</u>
In-State	83,926	18,196
Out-of-State	34,674	9,803
Non-Resident Exempt, paying In-State	5,360	3,298
Consortium	471	241
Distance Education	7,606	10,821

Financial Aid	
Received	121,219
Not Received	53,177
Migration within Alabama	
Public Institutions	

Transfer In	7,670
Transfer Out	2,619

Fall 2021 ALABAMA

Four-Year Public Institutions

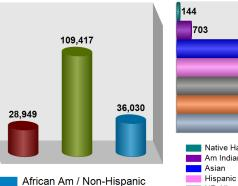


Institutional Student Profiles Alabama Commission on Higher Education

www.ache.edu
Source: Alabama Statewide Student Database
Includes Credit Students Only

Race/Ethnicity

Race Summary Detail of Other Races



White / Non-Hispanic

Other Races

144

4,383

7,048

5,203

	4,928	
Native Hawaiiar	n / Pacific Islander	
Am Indian/Alasl	kan Native	
Asian		
Hispanic		
NR Alien		

Hispanic NR Alien Multiracial Designations Unknown / Not Reported

Origins of All Students		
Florida	6,609	
Georgia	12,074	
Mississippi	3,545	
Tennessee	5,391	
Other US States and Territories	32,780	
Non-US	6.056	

Top Five Alabama Counties - Undergraduate Students

From Alabama

107,941

Jefferson	10%
Madison	7%
Mobile	5%
Shelby	4%
Montgomery	4%

Top Five Alabama Public - Feeder High Schools

# of 2020-21 H.S. Graduates Enrolled		
Hoover City	283	
Auburn City	258	
Vestavia Hills City	242	
Mountain Brook City	215	
Madison City	201	
	Hoover City Auburn City Vestavia Hills City Mountain Brook City	

Summary of 2020-2021 Completions

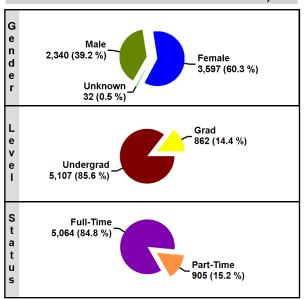
<1 Year	140
<2 Year	90
Associate	373
<4 Year	0
Baccalaureate	27,920
Post Baccalaureate	657
Master's	11,399
Post Master's	650
Doctoral	1,983

# of Fall 2020 Cohort Students	24,598
Enrolled or Completed Same Inst. FA 2021	79%
Enrolled Other AL Public Inst. FA 2021	4%

Total Enrollment

5,969

207



Students	Enrolled in	n Remedial	Courses
Math Only			548

English Only 63

Enrollment by Type of Tuition Paid

Math & English

<u>Type</u>	<u>Undergraduate</u>	<u>Graduate</u>
In-State	2,872	651
Out-of-State	2,227	99
Non-Resident Exempt, paying In-State	8	112
Consortium	0	0
Distance Education	0	0

Financial Aid	
Received	5,969
Not Received	0
Migration within Alabama Public Institutions	
Transfer In	56
Transfer Out	107



Fall 2021 Normal, AL

Alabama A&M University



Institutional Student Profiles Alabama Commission on Higher Education www.ache.edu

Source: Alabama Statewide Student Database Includes Credit Students Only

Race/Ethnicity

Race Summary Detail of Other Races 5,092 16 13 61 81 57 Native Hawaiian / Pacific Islander Am Indian/Alaskan Native Asian Hispanic White / Non-Hispanic White / Non-Hispanic Other Races Unknown / Not Reported

Origins of All Students	
Florida	217
Georgia	551
Mississippi	50
Tennessee	236
Other US States and Territories	1,364
Non-US	295
From Alabama	3,256

Top Five Alabama Counties - Undergraduate Students

AL UNKNOWN	14%
Jefferson	10%
Madison	6%
Montgomery	5%
Mobile	4%

Top Five Alabama Public - Feeder High Schools

# of 2020-21 H.S. Graduates Enrolled		517
Ramsay	Birmingham City	22
Sparkman	Madison County	22
Minor	Jefferson County	16
Park Crossing	Montgomery County	12
Bob Jones	Madison City	11

Summary of 2020-2021 Completions

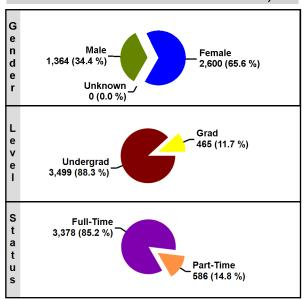
<1 Year	0
<2 Year	0
Associate	0
<4 Year	0
Baccalaureate	562
Post Baccalaureate	0
Master's	252
Post Master's	0
Doctoral	7

# of Fall 2020 Cohort Students	1,636
Enrolled or Completed Same Inst. FA 2021	59%
Enrolled Other Al. Public Inst. FA 2021	5%

Total Enrollment

3,964

105



Students Enrolled in Remedial Courses

Math Only	(
English Only	C
Math & English	C

Enrollment by Type of Tuition Paid

<u>Type</u>	<u>Undergraduate</u>	<u>Graduate</u>
In-State	1,864	380
Out-of-State	1,248	67
Non-Resident Exempt, paying In-State	374	9
Consortium	13	9
Distance Education	0	0

Financial Aid	
Received	2,605
Not Received	1,359
Migration within Alabama Public Institutions	
Transfer In	0

Transfer Out



Fall 2021 Montgomery, AL

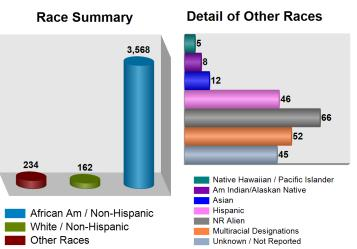
Alabama State University



Institutional Student Profiles Alabama Commission on Higher Education www.ache.edu

Source: Alabama Statewide Student Database Includes Credit Students Only

Race/Ethnicity



Origins of All Students	
Florida	251
Georgia	484
Mississippi	54
Tennessee	42
Other US States and Territories	886
Non-US	3
From Alabama	2,244

Top Five Alabama Counties - Undergraduate Students

Montgomery	16%
Jefferson	12%
Mobile	5%
Lee	1%
Russell	1%

Top Five Alabama Public - Feeder High Schools

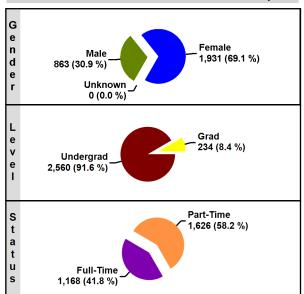
# of 2020-21 H.S. Gradu	ates Enrolled	212
Park Crossing	Montgomery County	12
Carver Senior	Montgomery County	11
Ramsay	Birmingham City	10
Central	Phenix City	7
Center Point	Jefferson County	6

Summary of 2020-2021 Completions

<1 Year	0
<2 Year	0
Associate	0
<4 Year	0
Baccalaureate	509
Post Baccalaureate	0
Master's	105
Post Master's	0
Doctoral	38

# of Fall 2020 Cohort Students	975
Enrolled or Completed Same Inst. FA 2021	61%
Enrolled Other Al. Public Inst. FA 2021	4%

Total Enrollment



Students Enrolled in Remedial Courses

Math Only	0
English Only	0
Math & English	0

Enrollment by Type of Tuition Paid

<u>Type</u>	<u>Undergraduate</u>	<u>Graduate</u>
In-State	2,441	185
Out-of-State	72	47
Non-Resident Exempt, paying In-State	47	2
Consortium	0	0
Distance Education	0	0

Financial Aid	
Received	1,708
Not Received	1,086
Migration within Alabama Public Institutions	
Transfer In	520
Transfer Out	19



2,794

Fall 2021 Athens, AL

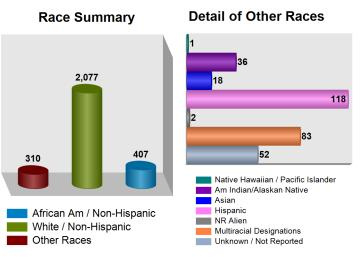
Athens State University



Institutional Student Profiles Alabama Commission on Higher Education www.ache.edu

Source: Alabama Statewide Student Database Includes Credit Students Only

Race/Ethnicity



Origins of All Students	
Florida	6
Georgia	12
Mississippi	1
Tennessee	77
Other US States and Territories	50
Non-US	2
From Alabama	2,646

Top Five Alabama Counties - Undergraduate Students

Madison	29%
Morgan	12%
Limestone	12%
Cullman	6%
Marshall	5%

Top Five Alabama Public - Feeder High Schools

# of 20	20-21 H.	S. Graduates	Enrolled	N/A
<i></i> 00		o. o. aaaaaco		13//

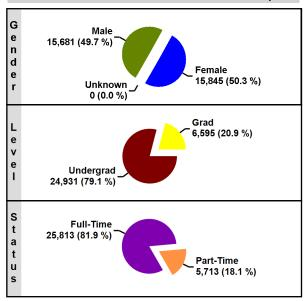
Summary of 2020-2021 Completions

<1 Year	29
<2 Year	0
Associate	0
<4 Year	0
Baccalaureate	719
Post Baccalaureate	0
Master's	78
Post Master's	0
Doctoral	0

# of Fall 2020 Cohort Students	N/A
Enrolled or Completed Same Inst. FA 2021	N/A
Enrolled Other AL Public Inst. FA 2021	N/A

Total Enrollment

31,526



Students Enrolled in Remedial Courses

Math Only	0
English Only	0
Math & English	0

Enrollment by Type of Tuition Paid

<u>Type</u>	<u>Undergraduate</u>	Graduate
In-State	14,697	2,195
Out-of-State	9,316	4,201
Non-Resident Exempt, paying In-State	544	46
Consortium	0	153
Distance Education	374	0

Financial Aid	
Received	17,840
Not Received	13,686
Migration within Alabama	
Public Institutions	

Transfer In

Transfer Out



Fall 2021 Auburn, AL

Auburn University



Institutional Student Profiles Alabama Commission on Higher Education www.ache.edu

Source: Alabama Statewide Student Database Includes Credit Students Only

Race/Ethnicity

24,624 780 1,211 2,205

1,680

African Am / Non-Hispanic
White / Non-Hispanic
Other Races

5.222

1,427

184

Race Summary

Native Hawaiian / Pacific Islander Am Indian/Alaskan Native Asian Hispanic NR Alien Multiracial Designations

Unknown / Not Reported

Detail of Other Races

Origins of All Students Florida 1,411 Georgia 3,778 Mississippi 147 Tennessee 940 Other US States and Territories 6,116 Non-US 2,137 From Alabama 16,997

Top Five Alabama Counties - Undergraduate Students

Jefferson	9%
Lee	8%
Madison	7%
Shelby	6%
Baldwin	3%

Top Five Alabama Public - Feeder High Schools

# of 2020-21 H.S. Graduates Enrolled		2,049
Auburn	Auburn City	189
Mountain Brook	Mountain Brook City	104
Vestavia Hills	Vestavia Hills City	97
Hoover	Hoover City	86
Oak Mountain	Shelby County	71

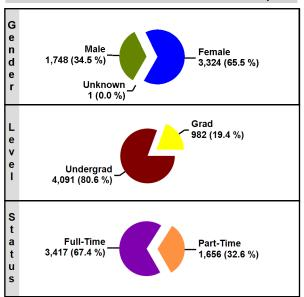
Summary of 2020-2021 Completions

<1 Year	4
<2 Year	0
Associate	0
<4 Year	0
Baccalaureate	5,730
Post Baccalaureate	324
Master's	1,295
Post Master's	36
Doctoral	532

1 TOOTHINGT	
# of Fall 2020 Cohort Students	4,914
Enrolled or Completed Same Inst. FA 2021	92%
Enrolled Other AL Public Inst. FA 2021	1%

Total Enrollment

5,073



Students Enrolled in Remedial Courses

Math Only	324
English Only	55
Math & English	203

Enrollment by Type of Tuition Paid

<u>Type</u>	<u>Undergraduate</u>	<u>Graduate</u>
In-State	3,731	653
Out-of-State	317	327
Non-Resident Exempt, paying In-State	43	2
Consortium	0	0
Distance Education	0	0

Financial Aid	
Received	3,952
Not Received	1,121
Migration within Alabama Public Institutions	
Transfer In	299

Transfer Out



Fall 2021 Montgomery, AL

Auburn University at Montgomery

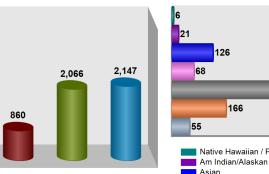


Institutional Student Profiles Alabama Commission on Higher Education www.ache.edu

Source: Alabama Statewide Student Database Includes Credit Students Only

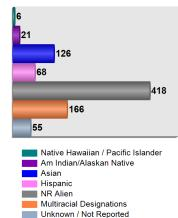
Race/Ethnicity

Race Summary



African Am / Non-Hispanio
White / Non-Hispanic
Other Races

Detail of Other Races



Origins of All Students

Florida	37
Georgia	67
Mississippi	8
Tennessee	8
Other US States and Territories	141
Non-US	372
From Alabama	4.440

Top Five Alabama Counties - Undergraduate Students

Montgomery	29%
Elmore	14%
Autauga	10%
Jefferson	6%
Lee	5%

Top Five Alabama Public - Feeder High Schools

of 2020-21 H.S. Graduates Enrolled		365
Prattville	Autauga County	32
Park Crossing	Montgomery County	22
Brewbaker Technology	Montgomery County	18
Vetumpka	Elmore County	15
_afayette	Chambers County	12

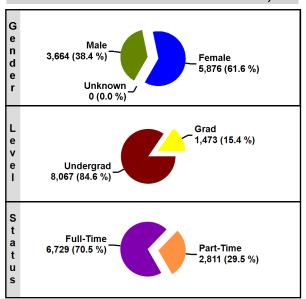
Summary of 2020-2021 Completions

<1 Year	7
<2 Year	0
Associate	0
<4 Year	0
Baccalaureate	718
Post Baccalaureate	18
Master's	277
Post Master's	39
Doctoral	3

f of Fall 2020 Cohort Students	643
Enrolled or Completed Same Inst. FA 2021	61%
Enrolled Other AL Public Inst. FA 2021	8%

Total Enrollment

9,540



Students Enrolled in Remedial Courses

Math Only	377
English Only	0
Math & English	0

Enrollment by Type of Tuition Paid

<u>Type</u>	<u>Undergraduate</u>	<u>Graduate</u>
In-State	6,863	1,088
Out-of-State	550	313
Non-Resident Exempt, paying In-State	654	72
Consortium	0	0
Distance Education	0	0

Financial Aid	
Received	9,349
Not Received	191
Migration within Alabama	
Public Institutions	
Transfer In	1.192

Transfer Out



Fall 2021 Jacksonville, AL

Jacksonville State University



Institutional Student Profiles Alabama Commission on Higher Education www.ache.edu

Source: Alabama Statewide Student Database Includes Credit Students Only

Race/Ethnicity

Race Summary Detail of Other Races 6.073 2,184 1.283 1,018 Native Hawaiian / Pacific Islander Am Indian/Alaskan Native Asian Hispanic African Am / Non-Hispanic NR Alien White / Non-Hispanic

Other Races

314

Multiracial Designations

Unknown / Not Reported

Origins of All Students		
Florida	74	
Georgia	1,081	
Mississippi	17	
Tennessee	60	
Other US States and Territories	301	
Non-US	8	
From Alabama	7,999	

Top Five Alabama Counties -Undergraduate Students

Calhoun	26%
Etowah	9%
Jefferson	7%
Talladega	5%
St. Clair	4%

Top Five Alabama Public -Feeder High Schools

# of 2020-21 H.S. Graduates Enrolled		1,220
Oxford	Oxford City	52
Gadsden City	Gadsden City	51
Jacksonville	Jacksonville City	38
Southside	Etowah County	32
Clay-Chalkville	Jefferson County	28

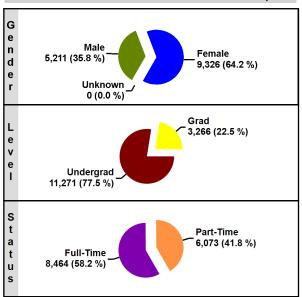
Summary of 2020-2021 Completions

<1 Year	0
<2 Year	0
Associate	0
<4 Year	0
Baccalaureate	1,463
Post Baccalaureate	2
Master's	456
Post Master's	81
Doctoral	13

# of Fall 2020 Cohort Students	1,313
Enrolled or Completed Same Inst. FA 2021	68%
Enrolled Other AL Public Inst. FA 2021	6%

Total Enrollment

14,537



Math Only	778
English Only	101
Math & English	459

Enrollment by Type of Tuition Paid

<u>Type</u>	<u>Undergraduate</u>	<u>Graduate</u>
In-State	7,929	1,495
Out-of-State	420	10
Non-Resident Exempt, paying In-State	830	262
Consortium	0	0
Distance Education	2,092	1,499

Financial Aid	
Received	13,040
Not Received	1,497
Migration within Alabama Public Institutions	
Transfer In	508

300

Transfer Out



Fall 2021 Troy, AL

Troy University



Institutional Student Profiles
Alabama Commission on Higher Education
www.ache.edu

Source: Alabama Statewide Student Database Includes Credit Students Only

Race/Ethnicity

Race Summary Detail of Other Races 7,521 4,691 309 545 2.325 571 Native Hawaiian / Pacific Islander Am Indian/Alaskan Native Asian Hispanic African Am / Non-Hispanic NR Alien White / Non-Hispanic Multiracial Designations Other Races Unknown / Not Reported

Origins of All Students	
Florida	1,241
Georgia	1,483
Mississippi	84
Tennessee	85
Other US States and Territories	1,970
Non-US	30
From Alabama	9,644

Top Five Alabama Counties - Undergraduate Students

Montgomery	8%
Houston	7%
Pike	7%
Jefferson	4%
Elmore	4%

Top Five Alabama Public - Feeder High Schools

# of 2020-21 H.S.	Graduates Enrolled	826
Dothan	Dothan City	38
Enterprise	Enterprise City	26
Prattville	Autauga County	25
Central	Phenix City	16
Rehobeth	Houston County	16

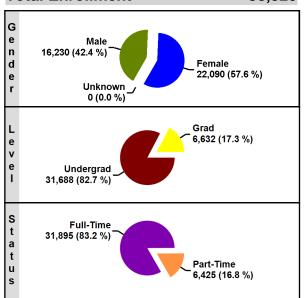
Summary of 2020-2021 Completions

<1 Year	4
<2 Year	0
Associate	338
<4 Year	0
Baccalaureate	2,325
Post Baccalaureate	11
Master's	1,047
Post Master's	35
Doctoral	32

# of Fall 2020 Cohort Students	1,882
Enrolled or Completed Same Inst. FA 2021	66%
Enrolled Other AL Public Inst. FA 2021	5%

Total Enrollment

38,320



Students Enrolled in Remedial Courses

Math Only	563
English Only	0
Math & English	0

Enrollment by Type of Tuition Paid

<u>Type</u>	<u>Undergraduate</u>	<u>Graduate</u>
In-State	12,388	1,520
Out-of-State	15,866	856
Non-Resident Exempt, paying In-State	183	1,295
Consortium	75	2
Distance Education	3,176	2,959

Financial Aid	
Received	22,760
Not Received	15,560
Migration within Alabama Public Institutions	
Transfer In	1,121

Transfer Out



Fall 2021 Tuscaloosa, AL

University of Alabama



Institutional Student Profiles Alabama Commission on Higher Education

www.ache.edu
Source: Alabama Statewide Student Database

Unknown / Not Reported

Includes Credit Students Only

Race/Ethnicity

Race Summary Detail of Other Races 28,497 2,037 1,151 1,277 5.546 325 4,277 Native Hawaiian / Pacific Islander Am Indian/Alaskan Native Asian Hispanic African Am / Non-Hispanic NR Alien White / Non-Hispanic Multiracial Designations

Other Races

396

Origins of All Students	
Florida	1,552
Georgia	2,668
Mississippi	555
Tennessee	1,503
Other US States and Territories	15,268
Non-US	1,031
From Alabama	15,743

Top Five Alabama Counties - Undergraduate Students

Jefferson	8%
Tuscaloosa	7%
Madison	4%
Shelby	4%
Mobile	3%

Top Five Alabama Public - Feeder High Schools

# of 2020-21 H.S. Grad	luates Enrolled	2,169
Northridge	Tuscaloosa City	106
Mountain Brook	Mountain Brook City	95
Vestavia Hills	Vestavia Hills City	85
Hoover	Hoover City	74
Tuscaloosa County	Tuscaloosa County	56

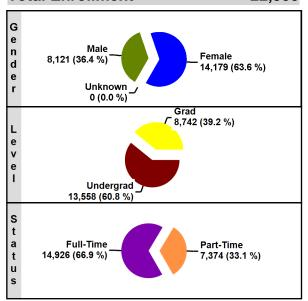
Summary of 2020-2021 Completions

<1 Year	0
<2 Year	0
Associate	0
<4 Year	0
Baccalaureate	7,363
Post Baccalaureate	0
Master's	1,859
Post Master's	26
Doctoral	364

# of Fall 2020 Cohort Students	6,507
Enrolled or Completed Same Inst. FA 2021	88%
Enrolled Other AL Public Inst. FA 2021	2%

Total Enrollment

22,300



Students Enrolled in Remedial Courses

Math Only	552
English Only	261
Math & English	242

Enrollment by Type of Tuition Paid

<u>Type</u>	<u>Undergraduate</u>	<u>Graduate</u>
In-State	11,385	5,162
Out-of-State	1,833	2,872
Non-Resident Exempt, paying In-State	92	641
Consortium	248	67
Distance Education	0	0

Financial Aid	
Received	13,810
Not Received	8,490
Migration within Alabama Public Institutions	
Transfer In	1,180

253

Transfer Out



Fall 2021 Birmingham, AL

University of Alabama at Birmingham



Institutional Student Profiles Alabama Commission on Higher Education www.ache.edu

Source: Alabama Statewide Student Database Includes Credit Students Only

Race/Ethnicity

Race Summary Detail of Other Races 12,325 1,528 1,093 1,106 4,758 825 607 Native Hawaiian / Pacific Islander Am Indian/Alaskan Native Asian Hispanic African Am / Non-Hispanic NR Alien White / Non-Hispanic Multiracial Designations Other Races Unknown / Not Reported

Origins of All Students		
Florida	415	
Georgia	1,078	
Mississippi	333	
Tennessee	577	
Other US States and Territories	2,202	
Non-US	1,110	
From Alabama	16,585	

Top Five Alabama Counties - Undergraduate Students

Jefferson	32%
Shelby	12%
Madison	6%
Mobile	3%
Montgomery	3%

Top Five Alabama Public - Feeder High Schools

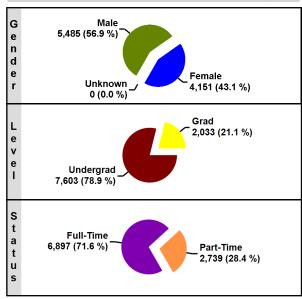
# of 2020-21 H.S. Graduates Enrolled		1,459
Hoover	Hoover City	71
Hewitt-Trussville	Trussville City	42
Vestavia Hills	Vestavia Hills City	36
Chelsea	Shelby County	35
Spain Park	Hoover City	35

Summary of 2020-2021 Completions

<1 Year	0
<2 Year	71
Associate	0
<4 Year	0
Baccalaureate	2,898
Post Baccalaureate	224
Master's	2,433
Post Master's	21
Doctoral	609

# of Fall 2020 Cohort Students	2,154
Enrolled or Completed Same Inst. FA 2021	83%
Enrolled Other AL Public Inst. FA 2021	4%

Total Enrollment 9,636



Students Enrolled in Remedial Courses

Math Only	0
English Only	0
Math & English	0

Enrollment by Type of Tuition Paid

<u>Type</u>	<u>Undergraduate</u>	Graduate
In-State	5,045	952
Out-of-State	1,278	75
Non-Resident Exempt, paying In-State	526	316
Consortium	115	5
Distance Education	639	685

Financial Aid	
Received	7,089
Not Received	2,547
Migration within Alabama Public Institutions	
Transfer In	433
Transfer Out	129

I

Fall 2021 Huntsville, AL

University of Alabama in Huntsville



Institutional Student Profiles Alabama Commission on Higher Education www.ache.edu

Source: Alabama Statewide Student Database Includes Credit Students Only

Race/Ethnicity

Race Summary Detail of Other Races 6,661 2,082 474 893 Native Hawaiian / Pacific Islander Am Indian/Alaskan Native Asian Hispanic African Am / Non-Hispanic NR Alien White / Non-Hispanic Multiracial Designations Other Races Unknown / Not Reported

Origins of All Students	
Florida	79
Georgia	182
Mississippi	66
Tennessee	917
Other US States and Territories	985
Non-US	299
From Alabama	7,108

Top Five Alabama Counties - Undergraduate Students

Madison	38%
Limestone	7%
Morgan	5%
Jefferson	3%
Marshall	3%

Top Five Alabama Public - Feeder High Schools

# of 2020-21 H.S. Graduates Enrolled		619
James Clemens	Madison City	46
Bob Jones	Madison City	39
Sparkman	Madison County	35
New Century	Huntsville City	27
Virgil Grissom	Huntsville City	26

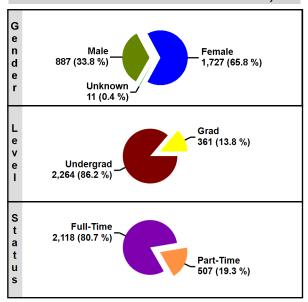
Summary of 2020-2021 Completions

<1 Year	13
<2 Year	0
Associate	0
<4 Year	0
Baccalaureate	1,635
Post Baccalaureate	35
Master's	516
Post Master's	8
Doctoral	77

# of Fall 2020 Cohort Students	1,345
Enrolled or Completed Same Inst. FA 2021	77%
Enrolled Other AL Public Inst. FA 2021	5%

Total Enrollment

2,625



Students Enrolled in Remedial Courses

Math Only	0
English Only	0
Math & English	0

Enrollment by Type of Tuition Paid

<u>Type</u>	<u>Undergraduate</u>	<u>Graduate</u>
In-State	1,879	333
Out-of-State	385	28
Non-Resident Exempt, paying In-State	0	0
Consortium	0	0
Distance Education	0	0

Financial Aid	
Received	2,619
Not Received	6
Migration within Alabama	
Public Institutions	
Transfer In	115

Transfer Out



Fall 2021 Montevallo, AL

University of Montevallo



Institutional Student Profiles Alabama Commission on Higher Education www.ache.edu

Source: Alabama Statewide Student Database Includes Credit Students Only

Race/Ethnicity

Race Summary Detail of Other Races 1,749 420 456 67 Native Hawaiian / Pacific Islander Am Indian/Alaskan Native Asian Hispanic White / Non-Hispanic White / Non-Hispanic Multiracial Designations

Unknown / Not Reported

Other Races

Origins of All Students	
Florida	57
Georgia	71
Mississippi	20
Tennessee	31
Other US States and Territories	154
Non-US	74
From Alabama	2,218

Top Five Alabama Counties - Undergraduate Students

24%
17%
5%
4%
3%

Top Five Alabama Public - Feeder High Schools

# of 2020-21 H.S. 0	Graduates Enrolled	306
Thompson	Alabaster City	26
Montevallo	Shelby County	15
Calera High	Shelby County	11
Chelsea	Shelby County	10
Hoover	Hoover City	9

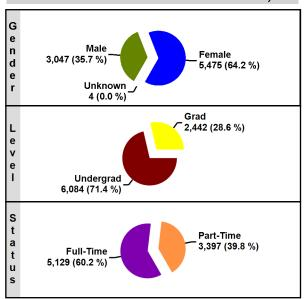
Summary of 2020-2021 Completions

<1 Year	0
<2 Year	0
Associate	0
<4 Year	0
Baccalaureate	432
Post Baccalaureate	0
Master's	109
Post Master's	18
Doctoral	0

f of Fall 2020 Cohort Students	471
Enrolled or Completed Same Inst. FA 2021	70%
Enrolled Other AL Public Inst. FA 2021	6%

Total Enrollment

8,526



Students Enrolled in Remedial Courses

Math Only	0
English Only	168
Math & English	0

Enrollment by Type of Tuition Paid


<u>Type</u>	<u>Undergraduate</u>	<u>Graduate</u>
In-State	4,695	1,530
Out-of-State	773	708
Non-Resident Exempt, paying In-State	616	204
Consortium	0	0
Distance Education	0	0

Financial Aid	
Received	5,351
Not Received	3,175
Migration within Alabama Public Institutions	
Transfer In	228
Transfer Out	190



Fall 2021 Florence, AL

University of North Alabama



Institutional Student Profiles Alabama Commission on Higher Education www.ache.edu

Source: Alabama Statewide Student Database Includes Credit Students Only

Race/Ethnicity

Race Summary Detail of Other Races 6.158 357 302 1,341 99 1,027 Native Hawaiian / Pacific Islander Am Indian/Alaskan Native Asian Hispanic African Am / Non-Hispanic NR Alien White / Non-Hispanic Multiracial Designations Other Races Unknown / Not Reported

Origins of All Students	
Florida	104
Georgia	149
Mississippi	411
Tennessee	690
Other US States and Territories	532
Non-US	439
From Alabama	6,201

Top Five Alabama Counties - Undergraduate Students

Lauderdale	22%
Madison	10%
Colbert	10%
Morgan	4%
Limestone	4%

Top Five Alabama Public - Feeder High Schools

# of 2020-21 H.S. Gradu	ates Enrolled	634
Florence	Florence City	57
Muscle Shoals	Muscle Shoals City	42
Brooks	Lauderdale County	36
Hazel Green	Madison County	20
Deshler	Tuscumbia City	17

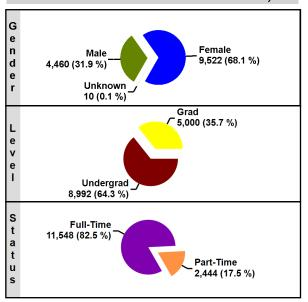
Summary of 2020-2021 Completions

<1 Year	1
<2 Year	0
Associate	0
<4 Year	0
Baccalaureate	1,262
Post Baccalaureate	43
Master's	561
Post Master's	35
Doctoral	0

# of Fall 2020 Cohort Students	924
Enrolled or Completed Same Inst. FA 2021	74%
Enrolled Other AL Public Inst. FA 2021	6%

Total Enrollment

13,992



Students Enrolled in Remedial Courses

Math Only	0
English Only	0
Math & English	0

Enrollment by Type of Tuition Paid

<u>Type</u>	<u>Undergraduate</u>	<u>Graduate</u>
In-State	7,277	1,978
Out-of-State	364	183
Non-Resident Exempt, paying In-State	1,146	312
Consortium	20	5
Distance Education	185	2,522

Financial Aid	
Received	10,255
Not Received	3,737
Migration within Alabama Public Institutions	
Transfer In	370

Transfer Out



Fall 2021 Mobile, AL

University of South Alabama



Institutional Student Profiles Alabama Commission on Higher Education

www.ache.edu Source: Alabama Statewide Student Database

NR Alien

Multiracial Designations

Unknown / Not Reported

Detail of Other Races

Includes Credit Students Only

Race/Ethnicity

Race Summary 8.676 216 2.969 530 2,347 340 Native Hawaiian / Pacific Islander Am Indian/Alaskan Native Asian Hispanic African Am / Non-Hispanic

White / Non-Hispanic

Other Races

190

Origins of All Students	
Florida	1,065
Georgia	292
Mississippi	1,385
Tennessee	185
Other US States and Territories	2,489
Non-US	172
From Alabama	8,404

Top Five Alabama Counties -Undergraduate Students

Mobile	38%
Baldwin	10%
Jefferson	4%
Shelby	3%
Madison	2%

Top Five Alabama Public -Feeder High Schools

# of 2020-21 H.S. Graduates Enrolled		970
Baker	Mobile County	94
WP Davidson	Mobile County	76
Mary G Montgomery	Mobile County	56
Murphy	Mobile County	36
Theodore	Mobile County	29

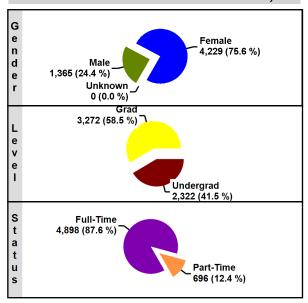
Summary of 2020-2021 Completions

<1 Year	82
<2 Year	19
Associate	0
<4 Year	0
Baccalaureate	1,954
Post Baccalaureate	0
Master's	1,230
Post Master's	165
Doctoral	291

# of Fall 2020 Cohort Students	1,577
Enrolled or Completed Same Inst. FA 2021	70%
Enrolled Other Al. Public Inst. FA 2021	5%

Total Enrollment

5,594



Students Enrolled in Remedial Courses

Math Only	56
English Only	74
Math & English	78

Enrollment by Type of Tuition Paid

<u>Type</u>	<u>Undergraduate</u>	<u>Graduate</u>
In-State	860	74
Out-of-State	25	17
Non-Resident Exempt, paying In-State	297	25
Consortium	0	0
Distance Education	1,140	3,156

Financial Aid	
Received	4,872
Not Received	722
Migration within Alabama Public Institutions	
Transfer In	221

Transfer Out



Fall 2021 Livingston, AL

University of West Alabama

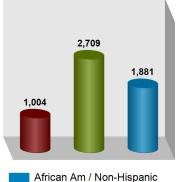


Institutional Student Profiles Alabama Commission on Higher Education www.ache.edu

Source: Alabama Statewide Student Database Includes Credit Students Only

Race/Ethnicity

Race Summary Detail of Other Races



White / Non-Hispanic

Other Races

88 648

Native Hawaiian / Pacific Islander Am Indian/Alaskan Native Asian Hispanic

NR Alien Multiracial Designations Unknown / Not Reported

Origins of All Students		
Florida	100	
Georgia	178	
Mississippi	414	
Tennessee	40	
Other US States and Territories	322	
Non-US	84	
From Alabama	4.456	

Top Five Alabama Counties -Undergraduate Students

4,456

Tuscaloosa	10%
Jefferson	8%
Marengo	5%
Sumter	4%
Mobile	4%

Top Five Alabama Public -Feeder High Schools

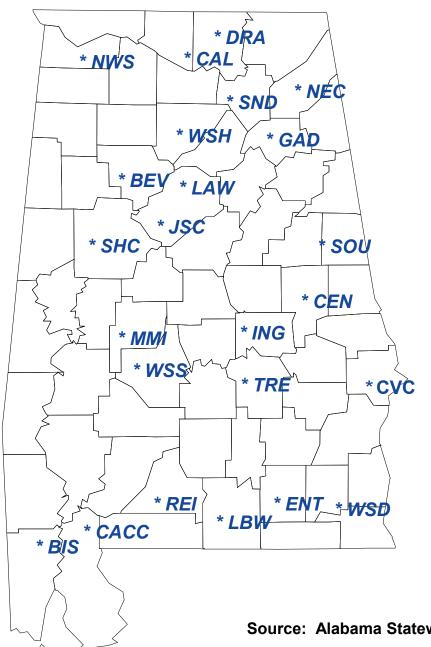
# of 2020-21 H.S. Graduates Enrolled		178
Demopolis	Demopolis City	10
Sumter Central	Sumter County	9
Gordo	Pickens County	8
Jackson	Clarke County	8
Greene County	Greene County	6

Summary of 2020-2021 Completions

<1 Year	0
<2 Year	0
Associate	35
<4 Year	0
Baccalaureate	350
Post Baccalaureate	0
Master's	1,181
Post Master's	186
Doctoral	17

f of Fall 2020 Cohort Students	
Enrolled or Completed Same Inst. FA 2021	61%
Enrolled Other At Public Inst EA 2021	70/

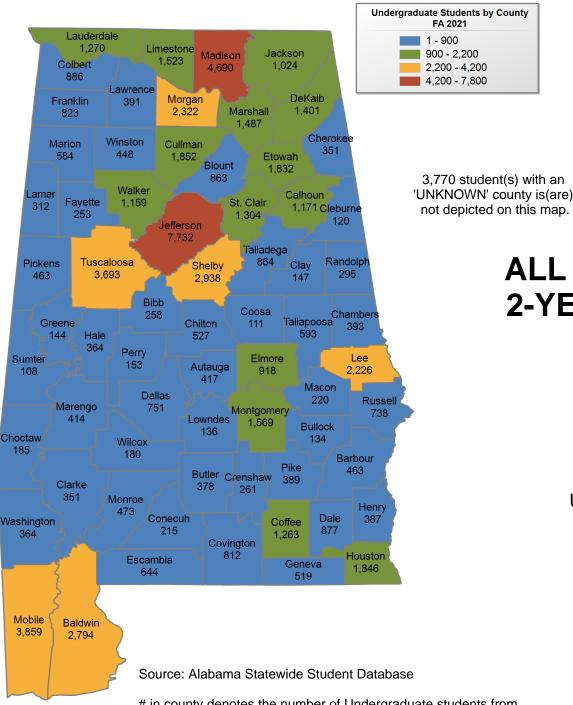
ALABAMA COMMISSION ON HIGHER EDUCATION INSTITUTIONAL STUDENT PROFILES **FALL 2021**



ALL PUBLIC 2-YEAR INSTITUTIONS

Bevill State Community College (BEV) Bishop State Community College (BIS) Calhoun Community College (CAL) Central Alabama Community College (CEN) Chattahoochee Valley Community College (CVC) Coastal Alabama Community College (CACC) **Drake State Community and Technical College (DRA) Enterprise State Community College (ENT)** Gadsden State Community College (GAD) Ingram State Technical College (ING) Jefferson State Community College (JSC) Lawson State Community College (LAW) Lurleen B. Wallace Community College (LBW) Marion Military Institute (MMI) Northeast Alabama Community College (NEC) Northwest-Shoals Community College (NWS) Reid State Technical College (REI) **Shelton State Community College (SHC) Snead State Community College (SND)** Southern Union State Community College (SOU) Trenholm State Community College (TRE) Wallace Community College Dothan (WSD) Wallace State Community College Hanceville (WSH) Wallace State Community College Selma (WSS)

Source: Alabama Statewide Student Database



ALL ALABAMA PUBLIC 2-YEAR INSTITUTIONS

FALL 2021 UNDERGRADUATE ENROLLMENT ONLY

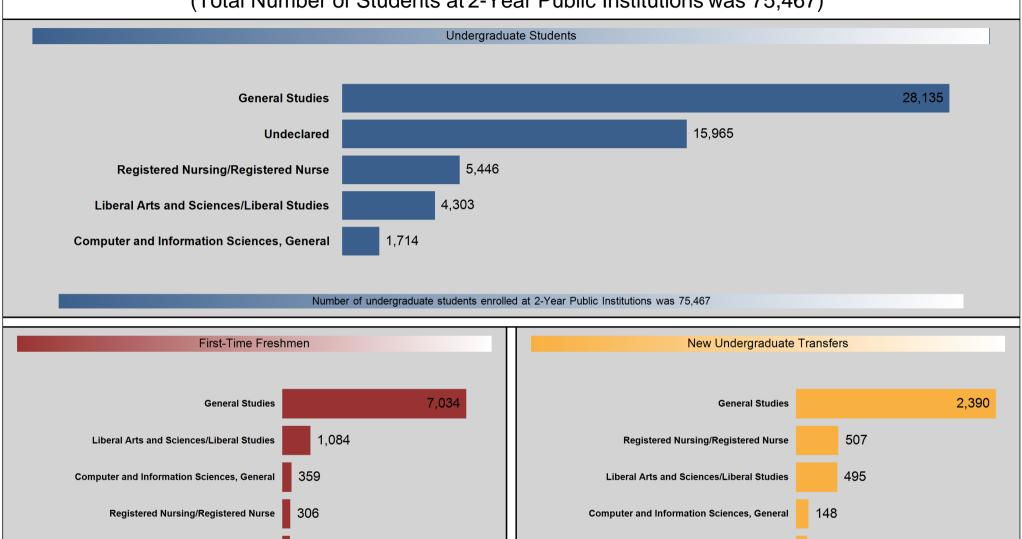
UNDERGRADUATE STUDENTS

Total: 75,467 From Alabama: 72,402

in county denotes the number of Undergraduate students from each county who enrolled at Alabama public two-year institutions FA 2021.



ACHE Summary of Top 5 Major of Students Enrolled FA21 for 2-Year Public Institutions (Total Number of Students at 2-Year Public Institutions was 75,467)*



135

Number of undergraduate transfers enrolled at 2-Year Public Institutions was 5,351

Business Administration and Management, General

Number of first-time freshmen enrolled at 2-Year Public Institutions was 13,266

290

Business Administration and Management, General

^{*}The total number of enrollments includes other categories that are not depicted in these charts. SOURCE: Alabama Statewide Student Database.



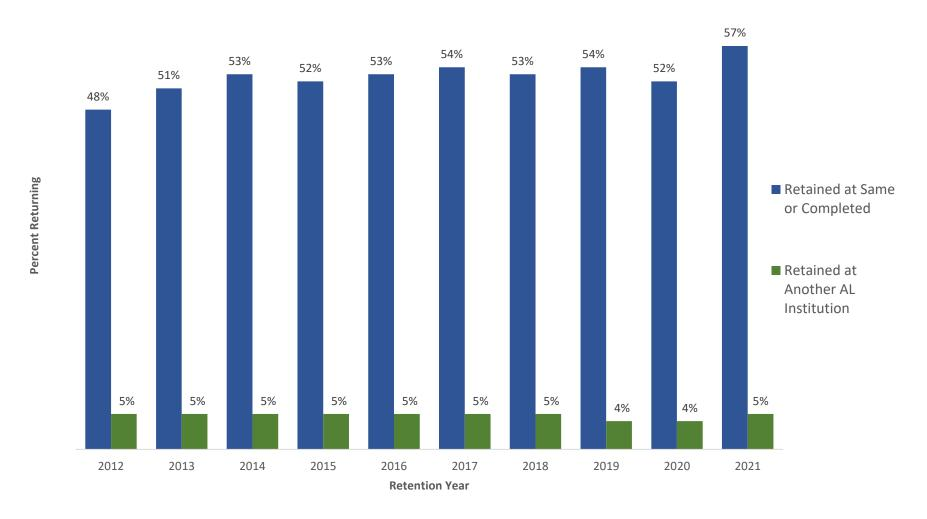
Enrollment at Alabama Public Two-Year Institutions

Institution	Fall 2017	Fall 2018	Fall 2019	Fall 2020	Fall 2021	1-Year Change	5-Year Change
Bevill State Community College	3,873	3,745	3,787	3,204	3,371	5.2%	-13.0%
Bishop State Community College	3,233	2,860	2,846	2,181	2,479	13.7%	-23.3%
Calhoun Community College	9,861	9,736	9,315	8,278	8,702	5.1%	-11.8%
Central Alabama Community College	1,835	1,682	1,802	1,546	1,578	2.1%	-14.0%
Chattahoochee Valley Community College	1,425	1,568	1,592	1,399	1,361	-2.7%	-4.5%
Coastal Alabama Community College	7,079	7,422	7,537	6,651	7,065	6.2%	-0.2%
Drake State Community and Technical College	752	831	790	825	872	5.7%	16.0%
Enterprise State Community College	1,779	1,705	1,804	1,809	1,796	-0.7%	1.0%
Gadsden State Community College	4,979	4,736	4,599	3,994	4,308	7.9%	-13.5%
Ingram State Technical College	453	443	485	399	400	0.3%	-11.7%
Jefferson State Community College	8,842	9,082	8,713	8,531	8,520	-0.1%	-3.6%
Lawson State Community College	3,248	3,274	3,375	2,823	3,094	9.6%	-4.7%
Lurleen B. Wallace Community College	1,838	1,784	1,767	1,666	1,816	9.0%	-1.2%
Marion Military Institute	446	394	409	401	314	-21.7%	-29.6%
Northeast Alabama Community College	2,742	2,884	2,981	2,530	2,489	-1.6%	-9.2%
Northwest-Shoals Community College	3,442	3,541	3,515	3,361	3,372	0.3%	-2.0%
Reid State Technical College	392	396	489	279	374	34.1%	-4.6%
Shelton State Community College	4,607	4,355	4,204	3,743	4,663	24.6%	1.2%
Snead State Community College	2,220	2,281	2,239	2,012	2,245	11.6%	1.1%
Southern Union State Community College	4,829	4,531	4,655	3,985	4,092	2.7%	-15.3%
Trenholm State Community College	1,845	1,855	2,042	1,526	1,826	19.7%	-1.0%
Wallace Community College Dothan	4,647	4,613	4,478	3,686	3,899	5.8%	-16.1%
Wallace State Community College Hanceville	5,301	5,057	4,985	4,763	5,204	9.3%	-1.8%
Wallace State Community College Selma	1,471	1,476	1,529	1,316	1,627	23.6%	10.6%
Grand Totals	81,139	80,251	79,938	70,908	75,467	6.4%	-7.0%

Source: Alabama Statewide Student Database

Historical Summary of Student Retention Rates Alabama Public 2-Year Institutions

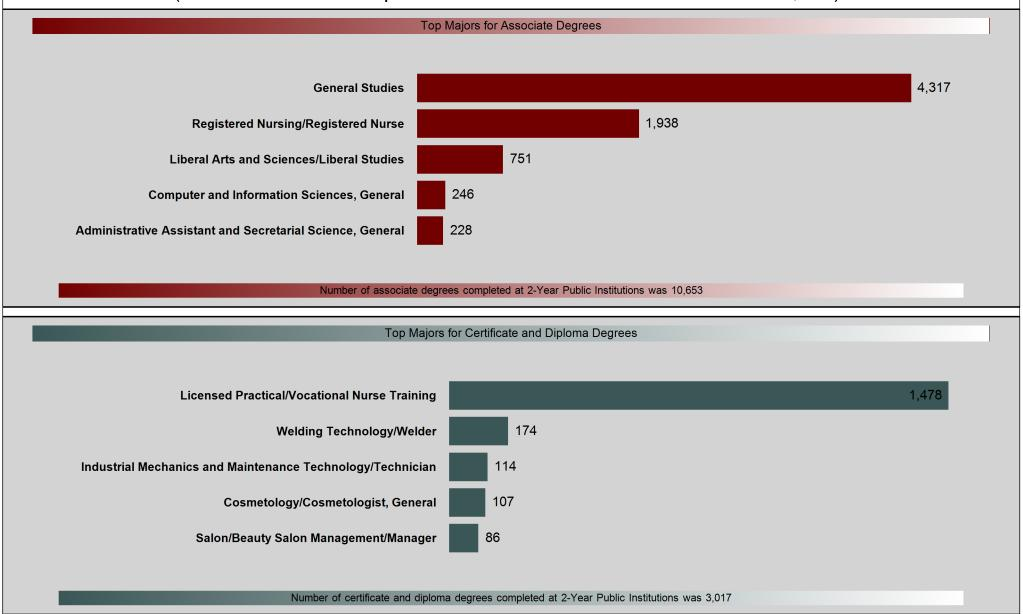
Percentage of First-Time Degree-Seeking Student Returning for a Second Year



Note: Fall to Fall Retention Report Includes Full-Time and Part-Time Cohort Students.

Source: ALABAMA STATEWIDE STUDENT DATABASE

ACHE Summary of 2020-2021 Top 5 Completions by Major and Level for 2-Year Public Institutions (Total Number of Completions at 2-Year Public Institutions was 22,273)*



^{*}The total number of completions includes other award levels that are not depicted in these charts. SOURCE: Alabama Statewide Student Database.

Total Enrollment

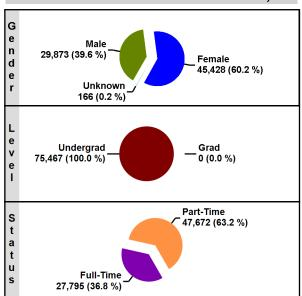
Math & English

Transfer Out

75,467

1,342

7.618



Students Enrolled in R	emedial Courses
Math Only	3,712
English Only	1,532

Enrollment by Type of Tuition Paid

<u>Type</u>	<u>Undergraduate</u>	Graduate
In-State	72,710	0
Out-of-State	1,624	0
Non-Resident Exempt, paying In-State	1,133	0
Consortium	0	0
Distance Education	0	0

Financial Aid	
Received	51,145
Not Received	24,322
Migration within Alabama Public Institutions	
Transfer In	2,567



Fall 2021 ALABAMA

Two-Year Public Institutions



Institutional Student Profiles Alabama Commission on Higher Education www.ache.edu

Source: Alabama Statewide Student Database Includes Credit Students Only

Detail of Other Races

Race/Ethnicity

Race Summary

White / Non-Hispanic

Other Races

44,279 824 4,433 510 2,545 2,719 Native Hawaiian / Pacific Islander Am Indian/Alaskan Native Asian Hispanic

NR Alien

Multiracial Designations

Unknown / Not Reported

Origins of All Students	
Florida	602
Georgia	1,088
Mississippi	250
Tennessee	262
Other US States and Territories	789
Non-US	74
From Alabama	72,402

Top Five Alabam Undergraduate	
#avaan	otauciits

Jefferson	10%
Madison	6%
Mobile	5%
AL UNKNOWN	5%
Tuscaloosa	5%

Top Five Alabama Public - Feeder High Schools

# of 2020-21 H.S. Graduates Enrolled		9,288
Dothan	Dothan City	117
Albertville	Albertville City	106
Auburn	Auburn City	102
Hillcrest	Tuscaloosa County	101
Enterprise	Enterprise City	96

Summary of 2020-2021 Completions

<1 Year	8,603
<2 Year	3,017
Associate	10,653
<4 Year	0
Baccalaureate	0
Post Baccalaureate	0
Master's	0
Post Master's	0
Doctoral	0

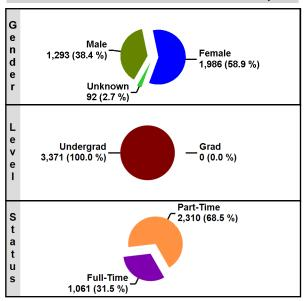
# of Fall 2020 Cohort Students	13,763
Enrolled or Completed Same Inst. FA 2021	57%
Enrolled Other AL Public Inst. FA 2021	5%

Total Enrollment

3,371

71

137



Students Enrolled in Remedial Courses

Math Only	260
English Only	38
Math & English	43

Enrollment by Type of Tuition Paid

<u>Type</u>	<u>Undergraduate</u>	<u>Graduate</u>
In-State	3,265	0
Out-of-State	18	0
Non-Resident Exempt, paying In-State	88	0
Consortium	0	0
Distance Education	0	0

Financial Aid	
Received	2,294
Not Received	1,077
Migration within Alabama	
Public Institutions	

Transfer In

Transfer Out



Fall 2021 Sumiton, AL

Bevill State Community College



Institutional Student Profiles Alabama Commission on Higher Education www.ache.edu

Source: Alabama Statewide Student Database Includes Credit Students Only

Race/Ethnicity

Race Summary Detail of Other Races 2,504 102 124 526 Native Hawaiian / Pacific Islander Am Indian/Alaskan Native Asian Hispanic African Am / Non-Hispanic NR Alien White / Non-Hispanic Multiracial Designations Other Races Unknown / Not Reported

Origins of All Students

Florida	2
Georgia	2
Mississippi	99
Tennessee	3
Other US States and Territories	8
Non-US	0
From Alabama	3,257

Top Five Alabama Counties - Undergraduate Students

Walker	27%
Jefferson	20%
Marion	14%
Pickens	11%
Lamar	8%

Top Five Alabama Public - Feeder High Schools

# of 2020-21 H.S. Gra	aduates Enrolled	455
Jasper	Jasper City	50
Hamilton	Marion County	31
Winfield	Winfield City	30
Cordova	Walker County	27
Sulligent School	Lamar County	27

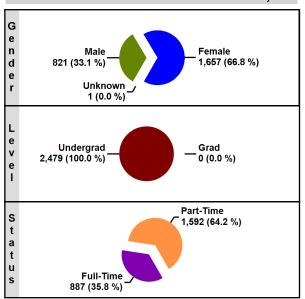
Summary of 2020-2021 Completions

<1 Year	495
<2 Year	173
Associate	529
<4 Year	0
Baccalaureate	0
Post Baccalaureate	0
Master's	0
Post Master's	0
Doctoral	0

# of Fall 2020 Cohort Students	592
Enrolled or Completed Same Inst. FA 2021	64%
Enrolled Other AL Public Inst. FA 2021	5%

Total Enrollment

2,479



Students Enrolled in Remedial Courses

Math Only	136
English Only	72
Math & English	91

Enrollment by Type of Tuition Paid

<u>Type</u>	<u>Undergraduate</u>	<u>Graduate</u>
In-State	2,358	0
Out-of-State	86	0
Non-Resident Exempt, paying In-State	35	0
Consortium	0	0
Distance Education	0	0

Financial Aid

Received	1,777
Not Received	702
Migration within Alabama Public Institutions	
Transfer In	51

131

Transfer Out



Fall 2021 Mobile, AL

Bishop State Community College



Institutional Student Profiles
Alabama Commission on Higher Education
www.ache.edu

Source: Alabama Statewide Student Database Includes Credit Students Only

Race/Ethnicity

Race Summary Detail of Other Races 1.552 610 83 317 Native Hawaiian / Pacific Islander Am Indian/Alaskan Native Asian Hispanic African Am / Non-Hispanic NR Alien White / Non-Hispanic Multiracial Designations Other Races Unknown / Not Reported

Origins of All Students	
Florida	33
Georgia	6
Mississippi	32
Tennessee	2
Other US States and Territories	22
Non-US	0
From Alabama	2,384

Top Five Alabama Counties - Undergraduate Students

Mobile	74%
AL UNKNOWN	14%
Baldwin	3%
Montgomery	1%
Washington	1%

Top Five Alabama Public - Feeder High Schools

# of 2020-21 H.S. Gradu	ates Enrolled	189
WP Davidson	Mobile County	28
Murphy	Mobile County	23
Mattie T Blount	Mobile County	16
Baker	Mobile County	12
John L Leflore Magnet	Mobile County	11

Summary of 2020-2021 Completions

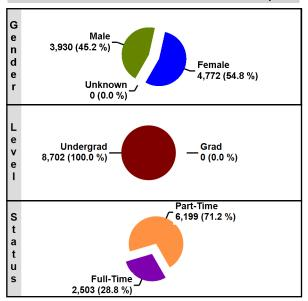
<1 Year	134
<2 Year	131
Associate	353
<4 Year	0
Baccalaureate	0
Post Baccalaureate	0
Master's	0
Post Master's	0
Doctoral	0

# of Fall 2020 Cohort Students	309
Enrolled or Completed Same Inst. FA 2021	54%
Enrolled Other AL Public Inst. FA 2021	5%

Total Enrollment

8,702

1.064



Math Only	332
English Only	180
Math & English	131

Enrollment by Type of Tuition Paid

<u>Type</u>	<u>Undergraduate</u>	<u>Graduate</u>
In-State	8,408	0
Out-of-State	196	0
Non-Resident Exempt, paying In-State	98	0
Consortium	0	0
Distance Education	0	0

Financial Aid	
Received	4,466
Not Received	4,236
Migration within Alabama Public Institutions	
Transfer In	201

Transfer Out



Fall 2021 Decatur, AL

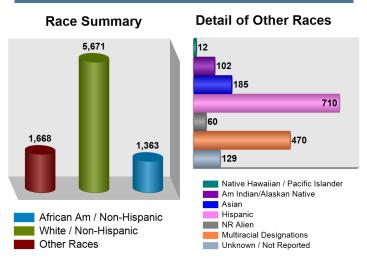
Calhoun Community College



Institutional Student Profiles
Alabama Commission on Higher Education
www.ache.edu

Source: Alabama Statewide Student Database Includes Credit Students Only

Race/Ethnicity



Origins of All Students

Florida

i ioriua	O
Georgia	27
Mississippi	4
Tennessee	103
Other US States and Territories	75
Non-US	4
From Alabama	8,481

Top Five Alabama Counties - Undergraduate Students

Madison	44%
Morgan	21%
Limestone	16%
AL UNKNOWN	6%
Lawrence	3%

Top Five Alabama Public - Feeder High Schools

# of 2020-21 H.S. Graduates Enrolled	1,035
Sparkman Madison County	69
Virgil Grissom Huntsville City	64
Austin Decatur City	61
James Clemens Madison City	61
Hartselle City	56

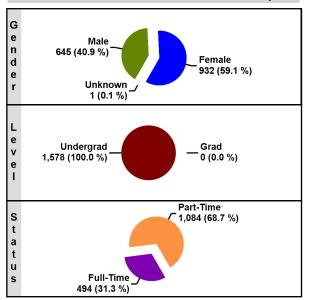
Summary of 2020-2021 Completions

<1 Year	1,311
<2 Year	166
Associate	1,373
<4 Year	0
Baccalaureate	0
Post Baccalaureate	0
Master's	0
Post Master's	0
Doctoral	0

f of Fall 2020 Cohort Students	1,487
Enrolled or Completed Same Inst. FA 2021	56%
Enrolled Other Al. Public Inst. FA 2021	6%

Total Enrollment

1,578



Students Enrolled in Remedial Courses

Math Only	68
English Only	23
Math & English	11

Enrollment by Type of Tuition Paid

<u>Type</u>	<u>Undergraduate</u>	<u>Graduate</u>
In-State	1,559	0
Out-of-State	19	0
Non-Resident Exempt, paying In-State	0	0
Consortium	0	0
Distance Education	0	0

Financial Aid	
Received	1,095
Not Received	483
Migration within Alabama Public Institutions	
Transfer In	42

Transfer Out

268



Fall 2021 Alexander City, AL

Central Alabama Community College



Institutional Student Profiles Alabama Commission on Higher Education www.ache.edu

Source: Alabama Statewide Student Database Includes Credit Students Only

Race/Ethnicity

Race Summary Detail of Other Races 1,177 48 259 35 142 Native Hawaiian / Pacific Islander Am Indian/Alaskan Native Asian Hispanic African Am / Non-Hispanic NR Alien White / Non-Hispanic Multiracial Designations Other Races Unknown / Not Reported

Origins of All Students	
Florida	0
Georgia	9
Mississippi	0
Tennessee	0
Other US States and Territories	10
Non-US	2
From Alabama	1,557

Top Five Alabama Counties - Undergraduate Students

Talladega	27%
Tallapoosa	22%
Elmore	16%
AL UNKNOWN	8%
Coosa	5%

Top Five Alabama Public - Feeder High Schools

# of 2020-21 H.S. Grad	uates Enrolled	180
Benjamin Russell	Alexander City	41
Sylacauga	Sylacauga City	22
Central	Coosa County	10
Elmore County	Elmore County	10
Dadeville	Tallapoosa County	7

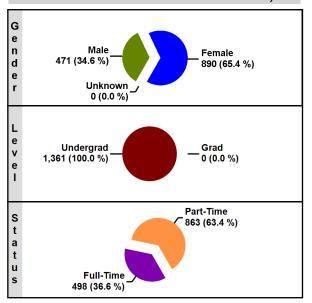
Summary of 2020-2021 Completions

<1 Year	90
<2 Year	72
Associate	188
<4 Year	0
Baccalaureate	0
Post Baccalaureate	0
Master's	0
Post Master's	0
Doctoral	0

# of Fall 2020 Cohort Students	278
Enrolled or Completed Same Inst. FA 2021	56%
Enrolled Other AL Public Inst. FA 2021	7%

Total Enrollment

1,361



Students Enrolled in Remedial Courses

Math Only	147
English Only	45
Math & English	24

Enrollment by Type of Tuition Paid

<u>Type</u>	<u>Undergraduate</u>	<u>Graduate</u>
In-State	1,081	0
Out-of-State	70	0
Non-Resident Exempt, paying In-State	210	0
Consortium	0	0
Distance Education	0	0

Financial Aid	
Received	1,142
Not Received	219
Migration within Alabama Public Institutions	
Transfer In	36

Transfer Out



Fall 2021 Phenix City, AL

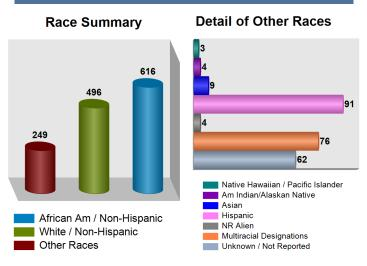
Chattahoochee Valley Community College



Institutional Student Profiles
Alabama Commission on Higher Education

www.ache.edu
Source: Alabama Statewide Student Database
Includes Credit Students Only

Race/Ethnicity



Origins of All Students	
Florida	14
Georgia	257
Mississippi	1
Tennessee	1
Other US States and Territories	26
Non-US	0
From Alabama	1,062

Top Five Alabama Counties - Undergraduate Students

Russell	43%
Lee	29%
Montgomery	1%
Chambers	1%
Barbour	1%

Top Five Alabama Public - Feeder High Schools

# of 2020-21 H.S. Graduates Enrolled		112
Central	Phenix City	40
Smiths Station	Lee County	31
Russell County	Russell County	19
Beauregard	Lee County	4
Eufaula	Eufaula City	3

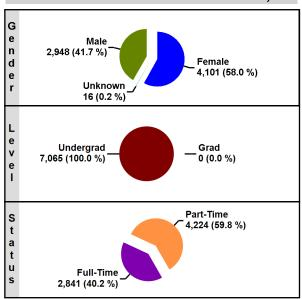
Summary of 2020-2021 Completions

<2 Year 7	0
Associate 23	2
<4 Year	0
Baccalaureate	0
Post Baccalaureate	0
Master's	0
Post Master's	0
Doctoral	0

# of Fall 2020 Cohort Students	261
Enrolled or Completed Same Inst. FA 2021	51%
Enrolled Other Al. Public Inst. FA 2021	5%

Total Enrollment

7,065



Students Enrolled	in	Remedial	Courses
Math Only			35

English Only 109

Math & English 125

Enrollment by Type of Tuition Paid

<u>Type</u>	<u>Undergraduate</u>	<u>Graduate</u>
In-State	6,908	0
Out-of-State	100	0
Non-Resident Exempt, paying In-State	57	0
Consortium	0	0
Distance Education	0	0

Financial Aid	
Received	6,302
Not Received	763
Migration within Alabama Public Institutions	
Transfer In	145

Transfer Out



Fall 2021 Bay Minette, AL

Coastal Alabama Community College



Institutional Student Profiles Alabama Commission on Higher Education www.ache.edu

Source: Alabama Statewide Student Database Includes Credit Students Only

Race/Ethnicity

Race Summary Detail of Other Races 4,507 255 33 311 1.619 939 181 Native Hawaiian / Pacific Islander Am Indian/Alaskan Native Asian Hispanic African Am / Non-Hispanic NR Alien White / Non-Hispanic Multiracial Designations Other Races Unknown / Not Reported

Origins of All Students		
Florida	158	
Georgia	23	
Mississippi	34	
Tennessee	7	
Other US States and Territories	67	
Non-US	1	
From Alabama	6,775	

Top Five Alabama Counties - Undergraduate Students

Baldwin	36%
Mobile	25%
Escambia	7%
Monroe	6%
Washington	5%

Top Five Alabama Public - Feeder High Schools

# of 2020-21 H.S. Graduates Enrolled		915
Fairhope	Baldwin County	65
Baldwin County Virtual	Baldwin County	50
Daphne	Baldwin County	45
Baldwin County	Baldwin County	43
Mary G Montgomery	Mobile County	42

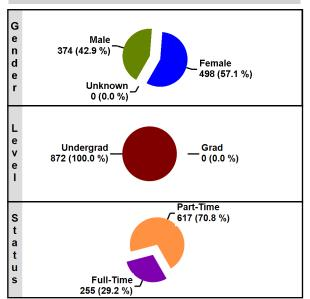
Summary of 2020-2021 Completions

<1 Year	383
<2 Year	253
Associate	851
<4 Year	0
Baccalaureate	0
Post Baccalaureate	0
Master's	0
Post Master's	0
Doctoral	0

# of Fall 2020 Cohort Students	1,334
Enrolled or Completed Same Inst. FA 2021	59%
Enrolled Other Al Public Inst. FA 2021	5%

Total Enrollment

872



Students Enrolled in Re	medial Courses
Math Only	46
English Only	36
Math & English	26

Enrollment by Type of Tuition Paid

<u>Type</u>	<u>Undergraduate</u>	<u>Graduate</u>
In-State	866	0
Out-of-State	6	0
Non-Resident Exempt, paying In-State	0	0
Consortium	0	0
Distance Education	0	0

Financial Aid	
Received	802
Not Received	70
Migration within Alabama	
Public Institutions	
Transfer In	42
Transfer Out	29



Fall 2021 Huntsville, AL

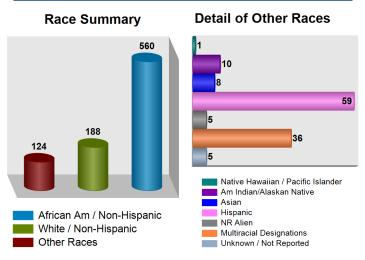
Drake State Community and Technical College



Institutional Student Profiles Alabama Commission on Higher Education www.ache.edu

Source: Alabama Statewide Student Database Includes Credit Students Only

Race/Ethnicity



Origins of All Students	
Florida	0
Georgia	0
Mississippi	1
Tennessee	8
Other US States and Territories	6
Non-US	0
From Alahama	857

Top Five Alabama Counties - Undergraduate Students

Madison	46%
AL UNKNOWN	33%
Morgan	9%
Limestone	2%
Autauga	1%

Top Five Alabama Public - Feeder High Schools

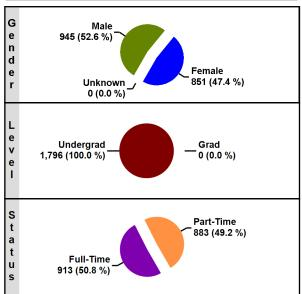
# of 2020-21 H.S. Gra	aduates Enrolled	40
Sparkman	Madison County	7
Jemison	Huntsville City	5
Hazel Green	Madison County	4
Lee	Huntsville City	4
James Clemens	Madison City	3

Summary of 2020-2021 Completions

<1 Year	154
<2 Year	37
Associate	75
<4 Year	0
Baccalaureate	0
Post Baccalaureate	0
Master's	0
Post Master's	0
Doctoral	0

# of Fall 2020 Cohort Students	101
Enrolled or Completed Same Inst. FA 2021	40%
Enrolled Other AL Public Inst. FA 2021	5%

Total Enrollment 1,796



Students Enrolled in Remedial Courses

Math Only	21
English Only	44
Math & English	9

Enrollment by Type of Tuition Paid

<u>Type</u>	<u>Undergraduate</u>	<u>Graduate</u>
In-State	1,785	0
Out-of-State	7	0
Non-Resident Exempt, paying In-State	4	0
Consortium	0	0
Distance Education	0	0

Financial Aid	
Received	1,441
Not Received	355
Migration within Alabama Public Institutions	
Public Institutions	
Transfer In	30
Transfer Out	249



Fall 2021 Enterprise, AL

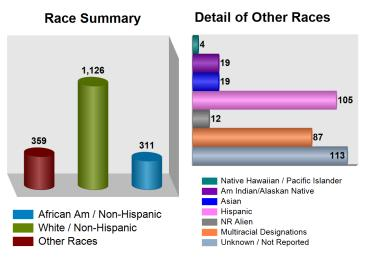
Enterprise State Community College



Institutional Student Profiles
Alabama Commission on Higher Education
www.ache.edu

Source: Alabama Statewide Student Database Includes Credit Students Only

Race/Ethnicity



Origins of All Students	
Florida	40
Georgia	12
Mississippi	1
Tennessee	2
Other US States and Territories	10
Non-US	0
From Alabama	1,731

Top Five Alabama Counties - Undergraduate Students

Coffee	44%
Dale	16%
Geneva	13%
Houston	9%
Pike	7%

Top Five Alabama Public - Feeder High Schools

# of 2020-21 H.S. Graduates Enrolled		246
Enterprise	Enterprise City	70
Geneva	Geneva City	21
New Brockton	Coffee County	21
Geneva County	Geneva County	15
Carroll	Ozark City	11

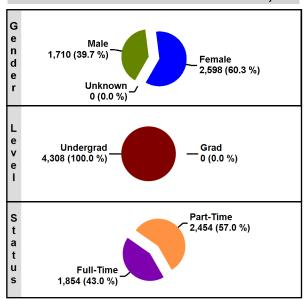
Summary of 2020-2021 Completions

<1 Year	9
<2 Year	3
Associate	214
<4 Year	0
Baccalaureate	0
Post Baccalaureate	0
Master's	0
Post Master's	0
Doctoral	0

# of Fall 2020 Cohort Students	408
Enrolled or Completed Same Inst. FA 2021	59%
Enrolled Other AL Public Inst. FA 2021	7%

Total Enrollment

4,308



Students Enrolled in Remedial Courses

Math Only	209
English Only	69
Math & English	73

Enrollment by Type of Tuition Paid

<u>Type</u>	<u>Undergraduate</u>	<u>Graduate</u>
In-State	4,137	0
Out-of-State	60	0
Non-Resident Exempt, paying In-State	111	0
Consortium	0	0
Distance Education	0	0

Financial Aid	
Received	3,201
Not Received	1,107
Migration within Alabama Public Institutions	
Transfer In	172

Transfer Out



Fall 2021 Gadsden, AL

Gadsden State Community College



Institutional Student Profiles
Alabama Commission on Higher Education
www.ache.edu

Source: Alabama Statewide Student Database Includes Credit Students Only

Race/Ethnicity

Race Summary Detail of Other Races 3,055 248 136 25 Native Hawaiian / Pacific Islander Am Indian/Alaskan Native Asian Hispanic African Am / Non-Hispanic NR Alien White / Non-Hispanic Multiracial Designations Other Races Unknown / Not Reported

Origins of All Students	
Florida	4
Georgia	140
Mississippi	3
Tennessee	2
Other US States and Territories	26
Non-US	11
From Alabama	4,122

Top Five Alabama Counties - Undergraduate Students

Etowah	33%
Calhoun	22%
AL UNKNOWN	12%
Cherokee	7%
Talladega	5%

Top Five Alabama Public - Feeder High Schools

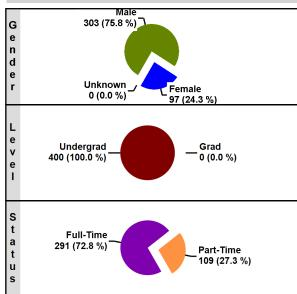
# of 2020-21 H.S. Gra	duates Enrolled	532
Southside	Etowah County	51
Gadsden City	Gadsden City	37
Glencoe	Etowah County	27
Oxford	Oxford City	25
Cherokee County	Cherokee County	24

Summary of 2020-2021 Completions

<1 Year	269
<2 Year	205
Associate	648
<4 Year	0
Baccalaureate	0
Post Baccalaureate	0
Master's	0
Post Master's	0
Doctoral	0

# of Fall 2020 Cohort Students	817
Enrolled or Completed Same Inst. FA 2021	50%
Enrolled Other AL Public Inst. FA 2021	5%

Total Enrollment 400



Students Enrolled in Remedial Courses Math Only

English Only
Math & English

Enrollment by Type of Tuition Paid

<u>Type</u>	<u>Undergraduate</u>	<u>Graduate</u>
In-State	400	0
Out-of-State	0	0
Non-Resident Exempt, paying In-State	0	0
Consortium	0	0
Distance Education	0	0

Financial Aid	
Received	400
Not Received	0
Migration within Alabama Public Institutions	
Transfer In	0
Transfer Out	0



Fall 2021 Deatsville, AL

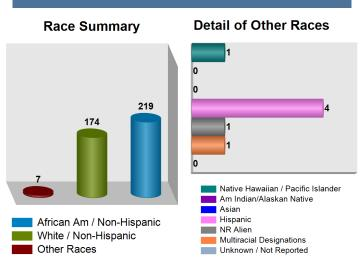
Ingram State Technical College



Institutional Student Profiles
Alabama Commission on Higher Education
www.ache.edu

Source: Alabama Statewide Student Database Includes Credit Students Only

Race/Ethnicity



Origins of All Students	
Florida	3
Georgia	1
Mississippi	0
Tennessee	1
Other US States and Territories	1
Non-US	0
From Alabama	394

Top Five Alabama Counties - Undergraduate Students

Elmore	38%
AL UNKNOWN	9%
Jefferson	9%
Bibb	6%
Escambia	6%

Top Five Alabama Public - Feeder High Schools

# of 2020-21 H S	Graduates Enrolled	N/A
# 01 2020-21 H.S.	Graduates Enrolled	IN/A

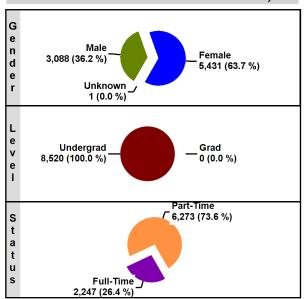
Summary of 2020-2021 Completions

<1 Year	250
<2 Year	18
Associate	0
<4 Year	0
Baccalaureate	0
Post Baccalaureate	0
Master's	0
Post Master's	0
Doctoral	0

# of Fall 2020 Cohort Students	N/A
Enrolled or Completed Same Inst. FA 2021	N/A
Enrolled Other AL Public Inst. FA 2021	N/A

Total Enrollment

8,520



Students Enrolled in Remedial Courses

Math Only	395
English Only	143
Math & English	154

Enrollment by Type of Tuition Paid

<u>Type</u>	<u>Undergraduate</u>	<u>Graduate</u>
In-State	8,353	0
Out-of-State	165	0
Non-Resident Exempt, paying In-State	2	0
Consortium	0	0
Distance Education	0	0

Financial Aid	
Received	4,641
Not Received	3,879
Migration within Alabama Public Institutions	
Transfer In	333

Transfer Out

1.467



Fall 2021 Birmingham, AL

Jefferson State Community College



Institutional Student Profiles Alabama Commission on Higher Education www.ache.edu

Source: Alabama Statewide Student Database Includes Credit Students Only

Race/Ethnicity

Race Summary Detail of Other Races 5,519 197 113 1,851 202 1,150 80 Native Hawaiian / Pacific Islander Am Indian/Alaskan Native Asian Hispanic African Am / Non-Hispanic NR Alien White / Non-Hispanic Multiracial Designations Other Races Unknown / Not Reported

Origins of All Students	
Florida	34
Georgia	41
Mississippi	15
Tennessee	21
Other US States and Territories	101
Non-US	33
From Alabama	8,275

Top Five Alabama Counties - Undergraduate Students

Jefferson	41%
Shelby	27%
St. Clair	11%
Chilton	5%
AL UNKNOWN	2%

Top Five Alabama Public - Feeder High Schools

# of 2020-21 H.S. Graduates Enrolled		784
Hoover	Hoover City	48
Helena	Shelby County	44
Chelsea	Shelby County	43
Pell City	Pell City	41
Oak Mountain	Shelby County	36

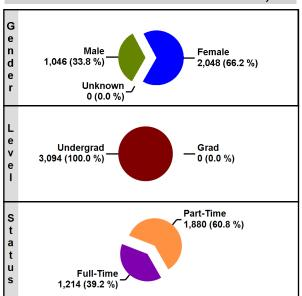
Summary of 2020-2021 Completions

<1 Year	300
<2 Year	251
Associate	976
<4 Year	0
Baccalaureate	0
Post Baccalaureate	0
Master's	0
Post Master's	0
Doctoral	0

# of Fall 2020 Cohort Students	1,492
Enrolled or Completed Same Inst. FA 2021	53%
Enrolled Other Al. Public Inst. FA 2021	6%

Total Enrollment

3,094



Students Enrolled in Remedial Courses

Math Only	173
English Only	102
Math & English	102

Enrollment by Type of Tuition Paid

<u>Type</u>	<u>Undergraduate</u>	<u>Graduate</u>
In-State	3,043	0
Out-of-State	51	0
Non-Resident Exempt, paying In-State	0	0
Consortium	0	0
Distance Education	0	0

i ilialiolal Ala	
Received	3,07
Not Received	2
Migration within Alabama	

Financial Aid

Public Institut	ions
Transfer In	177
Transfer Out	166

X

Fall 2021 Birmingham, AL

Lawson State Community College



Institutional Student Profiles Alabama Commission on Higher Education www.ache.edu

Source: Alabama Statewide Student Database Includes Credit Students Only

Race/Ethnicity

Race Summary Detail of Other Races 2,468 114 92 20 378 Native Hawaiian / Pacific Islander Am Indian/Alaskan Native Asian Hispanic African Am / Non-Hispanic NR Alien White / Non-Hispanic Multiracial Designations Other Races Unknown / Not Reported

Origins of All Students	
Florida	12
Georgia	14
Mississippi	5
Tennessee	2
Other US States and Territories	28
Non-US	0
From Alabama	3,033

Top Five Alabama Counties - Undergraduate Students

Jefferson	76%
Shelby	5%
Tuscaloosa	4%
AL UNKNOWN	2%
Bibb	1%

Top Five Alabama Public - Feeder High Schools

# of 2020-21 H.S. Gra	duates Enrolled	405
Hueytown	Jefferson County	32
Fairfield High	Fairfield City	27
Pleasant Grove	Jefferson County	22
Minor	Jefferson County	21
Huffman -Magnet	Birmingham City	17

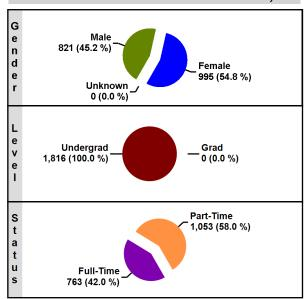
Summary of 2020-2021 Completions

<2 Year 106 Associate 369 <4 Year 0 Baccalaureate 0 Post Baccalaureate 0 Master's 0 Post Master's 0 Destard 0	<1 Year	147
<4 Year	<2 Year	106
Baccalaureate 0 Post Baccalaureate 0 Master's 0 Post Master's 0	Associate	369
Post Baccalaureate 0 Master's 0 Post Master's 0	<4 Year	0
Master's 0 Post Master's 0	Baccalaureate	0
Post Master's 0	Post Baccalaureate	0
	Master's	0
Destard	Post Master's	0
Doctoral	Doctoral	0

# of Fall 2020 Cohort Students	690
Enrolled or Completed Same Inst. FA 2021	53%
Enrolled Other AL Public Inst. FA 2021	4%

Total Enrollment

1,816



Students Enrolled in Remedial Courses

Math Only	126
English Only	47
Math & English	38

Enrollment by Type of Tuition Paid

<u>Type</u>	<u>Undergraduate</u>	<u>Graduate</u>
In-State	1,766	0
Out-of-State	27	0
Non-Resident Exempt, paying In-State	23	0
Consortium	0	0
Distance Education	0	0

Financial Aid	
Received	1,416
Not Received	400
Migration within Alabama	
Public Institutions	
Transfer In	45

Transfer Out

I

Fall 2021 Andalusia, AL

Lurleen B. Wallace Community College



Institutional Student Profiles
Alabama Commission on Higher Education
www.ache.edu

Source: Alabama Statewide Student Database Includes Credit Students Only

Race/Ethnicity

Race Summary Detail of Other Races 1,513 2 52 1 0 52 1 0 Native Hawaiian / Pacific Islander Am Indian/Alaskan Native Asian Hispanic White / Non-Hispanic White / Non-Hispanic Other Races Unknown / Not Reported

Origins of All Students	
Florida	43
Georgia	13
Mississippi	3
Tennessee	1
Other US States and Territories	6
Non-US	0
From Alabama	1,750

Top Five Alabama Counties - Undergraduate Students

Covington	39%
Coffee	13%
Butler	13%
Crenshaw	12%
Pike	5%

Top Five Alabama Public - Feeder High Schools

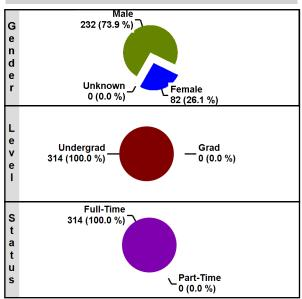
# of 2020-21 H.S. Graduates Enrolled		288
Straughn	Covington County	45
Andalusia	Andalusia City	42
Орр	Opp City	27
Greenville	Butler County	19
Red Level	Covington County	15

Summary of 2020-2021 Completions

<1 Year	169
<2 Year	59
Associate	295
<4 Year	0
Baccalaureate	0
Post Baccalaureate	0
Master's	0
Post Master's	0
Doctoral	0

# of Fall 2020 Cohort Students	313
Enrolled or Completed Same Inst. EA 2021	58%
Enrolled or Completed Same Inst. FA 2021	30%
Francisco Other Al Dublic Inct. EA 0004	F 0/
Enrolled Other AL Public Inst. FA 2021	5%

Total Enrollment 314



Students Enrolled in Remedial Courses

Math Only	24
English Only	5
Math & English	14

Enrollment by Type of Tuition Paid

<u>Type</u>	<u>Undergraduate</u>	<u>Graduate</u>
In-State	150	0
Out-of-State	164	0
Non-Resident Exempt, paying In-State	0	0
Consortium	0	0
Distance Education	0	0

Financial Aid

290

24

Other Races

Migration within Alabama Public Institutions

Received

Not Received

Transfer In 8
Transfer Out 53



Fall 2021 Marion, AL

Marion Military Institute

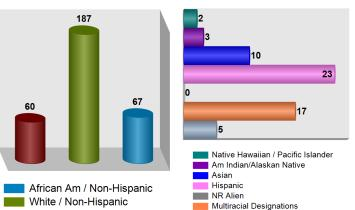


Institutional Student Profiles Alabama Commission on Higher Education www.ache.edu

Source: Alabama Statewide Student Database Includes Credit Students Only

Race/Ethnicity

Race Summary Detail of Other Races



Unknown / Not Reported

Origins of All Students	
Florida	39
Georgia	12
Mississippi	8
Tennessee	9
Other US States and Territories	106
Non-US	0
From Alabama	140

Top Five Alabama Counties - Undergraduate Students

Jefferson	6%
Mobile	4%
Shelby	4%
Tuscaloosa	4%
Madison	3%

Top Five Alabama Public - Feeder High Schools

# of 2020-21 H.S. Graduates Enrolled		36
Hillcrest	Tuscaloosa County	4
Brookwood	Tuscaloosa County	2
Huntsville	Huntsville City	2
Jemison	Chilton County	2
Mountain Brook	Mountain Brook City	2

Summary of 2020-2021 Completions

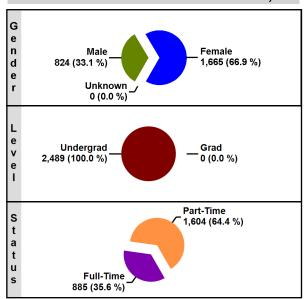
<1 Year	0
<2 Year	0
Associate	86
<4 Year	0
Baccalaureate	0
Post Baccalaureate	0
Master's	0
Post Master's	0
Doctoral	0

# of Fall 2020 Cohort Students	N/A
Enrolled or Completed Same Inst. FA 2021	N/A
Enrolled Other AL Public Inst. FA 2021	N/A

Total Enrollment

2,489

283



Students Enrolled in Remedial Courses

Math Only	98
English Only	39
Math & English	35

Enrollment by Type of Tuition Paid

<u>Type</u>	<u>Undergraduate</u>	<u>Graduate</u>
In-State	2,443	0
Out-of-State	14	0
Non-Resident Exempt, paying In-State	32	0
Consortium	0	0
Distance Education	0	0

Financial Aid	
Received	1,291
Not Received	1,198
Migration within Alabama Public Institutions	
Transfer In	26

Transfer Out



Fall 2021 Rainsville, AL

Northeast Alabama Community College



Institutional Student Profiles Alabama Commission on Higher Education www.ache.edu

Source: Alabama Statewide Student Database Includes Credit Students Only

Race/Ethnicity

Race Summary Detail of Other Races 1,726 379 705 151 Native Hawaiian / Pacific Islander Am Indian/Alaskan Native Asian Hispanic African Am / Non-Hispanic NR Alien White / Non-Hispanic Multiracial Designations Other Races Unknown / Not Reported

Origins of All Students	
Florida	1
Georgia	19
Mississippi	0
Tennessee	15
Other US States and Territories	6
Non-US	1
From Alabama	2,447

Top Five Alabama Counties - Undergraduate Students

DeKalb	46%
Jackson	36%
Marshall	7%
AL UNKNOWN	6%
Madison	1%

Top Five Alabama Public - Feeder High Schools

# of 2020-21 H.S. Gra	duates Enrolled	340
Fort Payne	Fort Payne City	65
Scottsboro	Scottsboro City	50
Plainview School	Dekalb County	30
Sylvania School	Dekalb County	26
North Jackson	Jackson County	21

Summary of 2020-2021 Completions

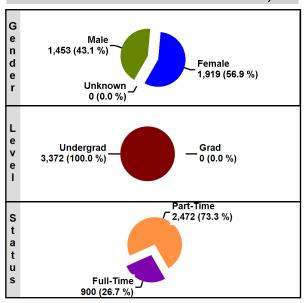
<1 Year	625
<2 Year	138
Associate	464
<4 Year	0
Baccalaureate	0
Post Baccalaureate	0
Master's	0
Post Master's	0
Doctoral	0

of Fall 2020 Cohort Students	410
Enrolled or Completed Same Inst. FA 2021	66%
Enrolled Other AL Public Inst. FA 2021	3%

Total Enrollment

3,372

227



Students Enrolled in Remedial Courses

Math Only	125
English Only	68
Math & Fnglish	54

Enrollment by Type of Tuition Paid

<u>Type</u>	<u>Undergraduate</u>	<u>Graduate</u>
In-State	3,309	0
Out-of-State	20	0
Non-Resident Exempt, paying In-State	43	0
Consortium	0	0
Distance Education	0	0

Financial Aid	
Received	2,272
Not Received	1,100
Migration within Alabama Public Institutions	
Transfer In	62

Transfer Out



Fall 2021 Muscle Shoals, AL

Northwest-Shoals Community College



Institutional Student Profiles Alabama Commission on Higher Education www.ache.edu

Source: Alabama Statewide Student Database Includes Credit Students Only

Race/Ethnicity

Race Summary Detail of Other Races 2,525 355 108 542 305 Native Hawaiian / Pacific Islander Am Indian/Alaskan Native Asian Hispanic African Am / Non-Hispanic NR Alien White / Non-Hispanic Multiracial Designations Other Races Unknown / Not Reported

Origins of All Students	
Florida	0
Georgia	1
Mississippi	16
Tennessee	42
Other US States and Territories	15
Non-US	5

Top Five Alabama Counties - Undergraduate Students

From Alabama

3.293

Lauderdale	31%
Colbert	22%
Franklin	22%
AL UNKNOWN	8%
Winston	5%

Top Five Alabama Public - Feeder High Schools

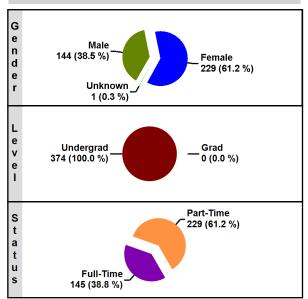
# of 2020-21 H.S. Graduates Enrolled		430
Russellville	Russellville City	43
Florence	Florence City	40
Haleyville	Haleyville City	34
Muscle Shoals	Muscle Shoals City	31
Brooks	Lauderdale County	24

Summary of 2020-2021 Completions

<2 Year 15
Associate 48
<4 Year
Baccalaureate
Post Baccalaureate
Master's
Post Master's
Doctoral

# of Fall 2020 Cohort Students	642
Enrolled or Completed Same Inst. FA 2021	59%
Enrolled Other AL Public Inst. FA 2021	2%

Total Enrollment 374



Students Enrolled in Remedial	Courses
Math Only	10
English Only	12
Math & English	0

Enrollment by Type of Tuition Paid

<u>Type</u>	<u>Undergraduate</u>	<u>Graduate</u>
In-State	371	0
Out-of-State	3	0
Non-Resident Exempt, paying In-State	0	0
Consortium	0	0
Distance Education	0	0

Financial Aid	
Received	344
Not Received	30
Migration within Alabama Public Institutions	
Transfer In	15
Transfer Out	2

Fall 2021 Evergreen, AL

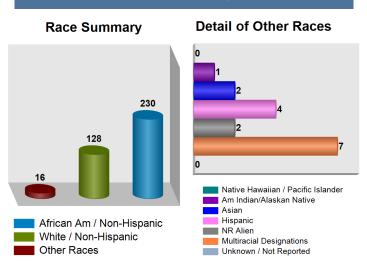
Reid State Technical College



Institutional Student Profiles
Alabama Commission on Higher Education
www.ache.edu

Source: Alabama Statewide Student Database Includes Credit Students Only

Race/Ethnicity



Origins of All Students	
Florida	4
Georgia	0
Mississippi	0
Tennessee	0
Other US States and Territories	1
Non-US	0
From Alabama	369

Top Five Alabama Counties - Undergraduate Students

Butler	25%
Mobile	18%
Conecuh	17%
Escambia	14%
Monroe	11%

Top Five Alabama Public - Feeder High Schools

# of 2020-21 H.S. Graduates Enrolled		40
Greenville	Butler County	10
J U Blacksher School	Monroe County	5
Monroe County	Monroe County	5
Excel	Monroe County	4
W S Neal	Escambia County	4

Summary of 2020-2021 Completions

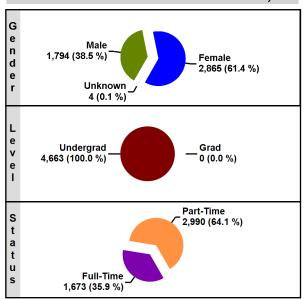
<1 Year	6
<2 Year	101
Associate	28
<4 Year	0
Baccalaureate	0
Post Baccalaureate	0
Master's	0
Post Master's	0
Doctoral	0

f of Fall 2020 Cohort Students	45
Enrolled or Completed Same Inst. FA 2021	40%
Enrolled Other Al. Public Inst. FA 2021	2%

Total Enrollment

4,663

313



Students Enrolled in Remedial Courses

Math Only	239
English Only	127
Math & English	90

Enrollment by Type of Tuition Paid

<u>Type</u>	<u>Undergraduate</u>	<u>Graduate</u>
In-State	4,457	0
Out-of-State	204	0
Non-Resident Exempt, paying In-State	2	0
Consortium	0	0
Distance Education	0	0

Financial Aid	
Received	2,191
Not Received	2,472
Migration within Alabama Public Institutions	
Transfer In	225

Transfer Out



Fall 2021 Tuscaloosa, AL

Shelton State Community College



Institutional Student Profiles Alabama Commission on Higher Education www.ache.edu

Source: Alabama Statewide Student Database Includes Credit Students Only

Race/Ethnicity

Race Summary Detail of Other Races 2,456 153 1,841 97 Native Hawaiian / Pacific Islander Am Indian/Alaskan Native Asian Hispanic African Am / Non-Hispanic NR Alien White / Non-Hispanic Multiracial Designations Other Races Unknown / Not Reported

Origins of All Students	
Florida	18
Georgia	22
Mississippi	13
Tennessee	9
Other US States and Territories	121
Non-US	5
From Alabama	4,475

Top Five Alabama Counties - Undergraduate Students

Tuscaloosa	68%
Hale	5%
Jefferson	4%
Bibb	3%
Shelby	2%

Top Five Alabama Public - Feeder High Schools

# of 2020-21 H.S. Grad	luates Enrolled	570
Hillcrest	Tuscaloosa County	89
Tuscaloosa County	Tuscaloosa County	80
Paul W Bryant	Tuscaloosa City	42
Brookwood	Tuscaloosa County	37
Sipsey Valley	Tuscaloosa County	35

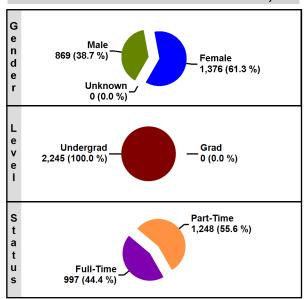
Summary of 2020-2021 Completions

<1 Year	127
<2 Year	107
Associate	537
<4 Year	0
Baccalaureate	0
Post Baccalaureate	0
Master's	0
Post Master's	0
Doctoral	0

# of Fall 2020 Cohort Students	838
Enrolled or Completed Same Inst. FA 2021	58%
Enrolled Other AL Public Inst. FA 2021	4%

Total Enrollment

2,245



Students Enrolled in Remedial Courses

Math Only	150
English Only	50
Math & English	79

Enrollment by Type of Tuition Paid

<u>Type</u>	<u>Undergraduate</u>	<u>Graduate</u>
In-State	2,136	0
Out-of-State	101	0
Non-Resident Exempt, paying In-State	8	0
Consortium	0	0
Distance Education	0	0

Financial Aid	
Received	1,615
Not Received	630
Migration within Alabama Public Institutions	
Transfer In	105
Transfer Out	461



Fall 2021 Boaz, AL

Snead State Community College



Institutional Student Profiles
Alabama Commission on Higher Education
www.ache.edu

Source: Alabama Statewide Student Database Includes Credit Students Only

Race/Ethnicity

White / Non-Hispanic

Other Races

NR Alien

Multiracial Designations

Unknown / Not Reported

Origins of All Students	
Florida	14
Georgia	59
Mississippi	3
Tennessee	4
Other US States and Territories	35
Non-US	1
From Alabama	2,129

Top Five Alabama Counties - Undergraduate Students

38%
17%
11%
5%
3%

Top Five Alabama Public - Feeder High Schools

# of 2020-21 H.S. Graduates Enrolled		402
Albertville	Albertville City	91
Boaz	Boaz City	52
Guntersville	Guntersville City	40
Crossville	Dekalb County	26
Sardis	Etowah County	25

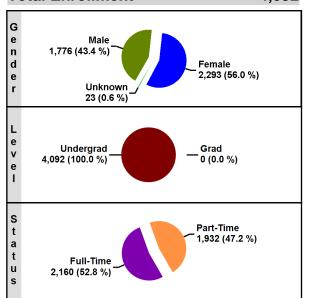
Summary of 2020-2021 Completions

<1 Year	105
<2 Year	56
Associate	411
<4 Year	0
Baccalaureate	0
Post Baccalaureate	0
Master's	0
Post Master's	0
Doctoral	0

# of Fall 2020 Cohort Students	
Enrolled or Completed Same Inst. FA 2021	61%
Enrolled Other AL Public Inst. FA 2021	10%

Total Enrollment

4,092



Students Enrolled in Remedial Courses

Math Only	260
English Only	94
Math & English	88

Enrollment by Type of Tuition Paid

<u>Type</u>	<u>Undergraduate</u>	<u>Graduate</u>
In-State	3,724	0
Out-of-State	181	0
Non-Resident Exempt, paying In-State	187	0
Consortium	0	0
Distance Education	0	0

Financial Aid	
Received	2,500
Not Received	1,592
Migration within Alabama Public Institutions	
Transfer In	260
Transfer Out	463



Fall 2021 Wadley, AL

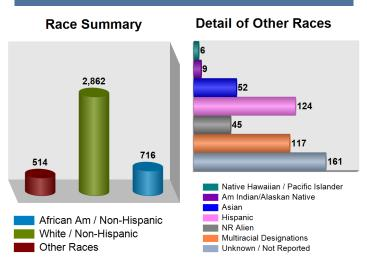
Southern Union State Community College



Institutional Student Profiles
Alabama Commission on Higher Education
www.ache.edu

Source: Alabama Statewide Student Database Includes Credit Students Only

Race/Ethnicity



Origins of All Students	
Florida	37
Georgia	231
Mississippi	2
Tennessee	5
Other US States and Territories	40
Non-US	2
From Alabama	3.775

Top Five Alabama Counties - Undergraduate Students

40%
9%
6%
5%
5%

Top Five Alabama Public - Feeder High Schools

# of 2020-21 H.S. Graduates Enrolled		666
Auburn	Auburn City	95
Opelika	Opelika City	52
Beauregard	Lee County	31
Handley	Roanoke City	30
Smiths Station	Lee County	27

Summary of 2020-2021 Completions

<1 Year	864
<2 Year	198
Associate	642
<4 Year	0
Baccalaureate	0
Post Baccalaureate	0
Master's	0
Post Master's	0
Doctoral	0

of Fall 2020 Cohort Students	924
Enrolled or Completed Same Inst. FA 2021	63%
Enrolled Other AL Public Inst. FA 2021	7%

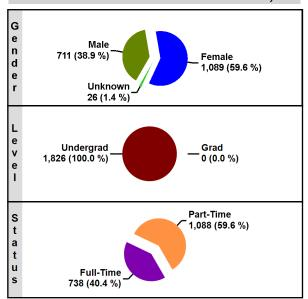
Total Enrollment

1,826

96

69

Other Races



Students Enrolled in Remedial Courses

Math Only	130
English Only	67
Math & English	59

Enrollment by Type of Tuition Paid

<u>Type</u>	<u>Undergraduate</u>	<u>Graduate</u>
In-State	1,809	0
Out-of-State	17	0
Non-Resident Exempt, paying In-State	0	0
Consortium	0	0
Distance Education	0	0

Financial Aid	
Received	1,387
Not Received	439
Migration within Alabama	
Public Institutions	

Transfer In

Transfer Out



Fall 2021 Montgomery, AL

Trenholm State Community College



Institutional Student Profiles Alabama Commission on Higher Education www.ache.edu

Source: Alabama Statewide Student Database Includes Credit Students Only

Race/Ethnicity

Race Summary Detail of Other Races 1,371 6 21 Mative Hawaiian / Pacific Islander Am Indian/Alaskan Native Asian Hispanic White / Non-Hispanic Multiracial Designations

Unknown / Not Reported

Origins of All Students Florida 2 Georgia 4 Mississippi 0 Tennessee 1 Other US States and Territories 5 Non-US 6

Top Five Alabama Counties - Undergraduate Students

1.810

From Alabama

Montgomery	53%
Elmore	9%
Macon	7%
Autauga	7%
AL UNKNOWN	5%

Top Five Alabama Public - Feeder High Schools

of 2020-21 H.S. Gradua	ates Enrolled	159
Park Crossing	Montgomery County	20
_ee	Montgomery County	18
₋anier Senior	Montgomery County	17
Carver Senior	Montgomery County	16
Jefferson Davis	Montgomery County	16

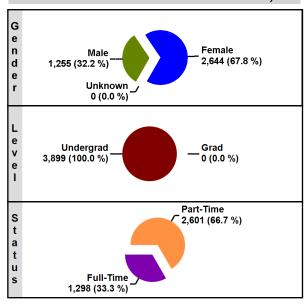
Summary of 2020-2021 Completions

<1 Year	52
<2 Year	47
Associate	171
<4 Year	0
Baccalaureate	0
Post Baccalaureate	0
Master's	0
Post Master's	0
Doctoral	0

f of Fall 2020 Cohort Students	241
Enrolled or Completed Same Inst. FA 2021	47%
Enrolled Other Al. Public Inst. FA 2021	3%

Total Enrollment

3,899



Ctudonto	Envalled in	. Domodial	Courses
Students	Emroniea ii	n Remedial	Courses

Math Only	173
English Only	57
Math & English	33

Enrollment by Type of Tuition Paid

<u>Type</u>	<u>Undergraduate</u>	<u>Graduate</u>
In-State	3,624	0
Out-of-State	42	0
Non-Resident Exempt, paying In-State	233	0
Consortium	0	0
Distance Education	0	0


Financial Aid	
Received	2,712
Not Received	1,187
Migration within Alabama Public Institutions	
Transfer In	94

Transfer Out

X

Fall 2021 Dothan, AL

Wallace Community College Dothan



Institutional Student Profiles
Alabama Commission on Higher Education
www.ache.edu

Source: Alabama Statewide Student Database Includes Credit Students Only

Race/Ethnicity

Race Summary Detail of Other Races 3 8 38 201 6 1,141 134 75 Native Hawaiian / Pacific Islander Am Indian/Alaskan Native Asian Hispanic White / Non-Hispanic Multiracial Designations

Unknown / Not Reported

Other Races

298

Origins of All Students	
Florida	118
Georgia	167
Mississippi	0
Tennessee	5
Other US States and Territories	18
Non-US	0
From Alabama	3,591

Top Five Alabama Counties - Undergraduate Students

Houston	41%
Dale	14%
Barbour	10%
Henry	9%
Geneva	6%

Top Five Alabama Public - Feeder High Schools

# of 2020-21 H.S. Graduates Enrolled		432
Dothan	Dothan City	100
Eufaula	Eufaula City	44
Headland	Henry County	41
Rehobeth	Houston County	28
Ashford	Houston County	20

Summary of 2020-2021 Completions

<1 Year	432
<2 Year	162
Associate	476
<4 Year	0
Baccalaureate	0
Post Baccalaureate	0
Master's	0
Post Master's	0
Doctoral	0

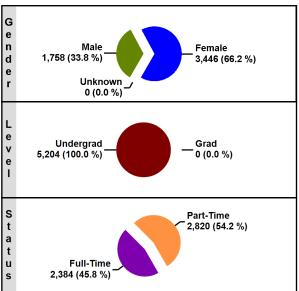
# of Fall 2020 Cohort Students	594
Enrolled or Completed Same Inst. FA 2021	59%
Enrolled Other AL Public Inst. FA 2021	8%



Fall 2021 Hanceville, AL

Total Enrollment

5,204 Wallace State Community College Hanceville



Students Enrolled in F	Remedial Courses
Math Only	207
English Only	103
Math & English	58

Enrollment by Type of Tuition Paid

<u>Type</u>	<u>Undergraduate</u>	<u>Graduate</u>
In-State	5,143	0
Out-of-State	61	0
Non-Resident Exempt, paying In-State	0	0
Consortium	0	0
Distance Education	0	0

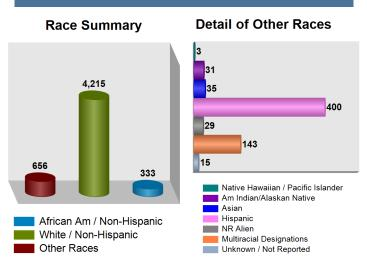
Financial Aid	
Received	3,402
Not Received	1,802
Migration within Alabama Public Institutions	
Transfer In	290
Transfer Out	439



Institutional Student Profiles Alabama Commission on Higher Education www.ache.edu

Source: Alabama Statewide Student Database Includes Credit Students Only

Race/Ethnicity



Origins of All Students	
Florida	10
Georgia	16
Mississippi	9
Tennessee	17
Other US States and Territories	43
Non-US	9
From Alabama	5,100

Top Five Alabama Counties -Undergraduate Students

Cullman	33%
Jefferson	13%
Blount	13%
AL UNKNOWN	8%
Morgan	6%

Top Five Alabama Public - Feeder High Schools

# of 2020-21 H.S. Graduates Enrolled		875
Cullman	Cullman City	76
Mortimer Jordan	Jefferson County	48
Hayden	Blount County	43
West Point	Cullman County	38
Fairview	Cullman County	34

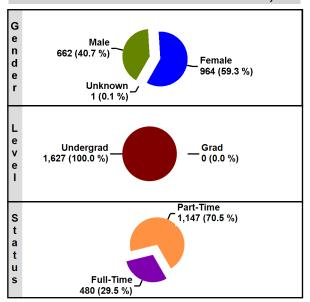
Summary of 2020-2021 Completions

<1 Year	982
<2 Year	363
Associate	978
<4 Year	0
Baccalaureate	0
Post Baccalaureate	0
Master's	0
Post Master's	0
Doctoral	0

# of Fall 2020 Cohort Students	1,250
Enrolled or Completed Same Inst. FA 2021	56%
Enrolled Other AL Public Inst. FA 2021	6%

Total Enrollment

1,627



Students Enrolled in Remedial Courses

Math Only	29
English Only	2
Math & English	5

Enrollment by Type of Tuition Paid

<u>Type</u>	<u>Undergraduate</u>	<u>Graduate</u>
In-State	1,615	0
Out-of-State	12	0
Non-Resident Exempt, paying In-State	0	0
Consortium	0	0
Distance Education	0	0

Financial Aid	
Received	1,092
Not Received	535
Migration within Alabama	
Public Institutions	

Public Institutions

Transfer In 41

Transfer Out 106

1

Fall 2021 Selma, AL

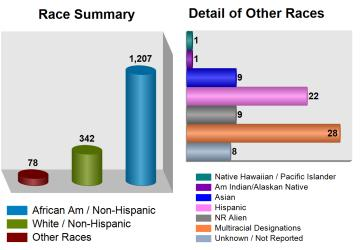
Wallace State Community College Selma



Institutional Student Profiles
Alabama Commission on Higher Education
www.ache.edu

Source: Alabama Statewide Student Database Includes Credit Students Only

Race/Ethnicity



Origins of All Students Florida 8 Georgia 12 Mississippi 1 Tennessee 2 Other US States and Territories 9 Non-US 0

Top Five Alabama Counties - Undergraduate Students

1.595

From Alabama

38%
13%
7%
7%
6%

Top Five Alabama Public - Feeder High Schools

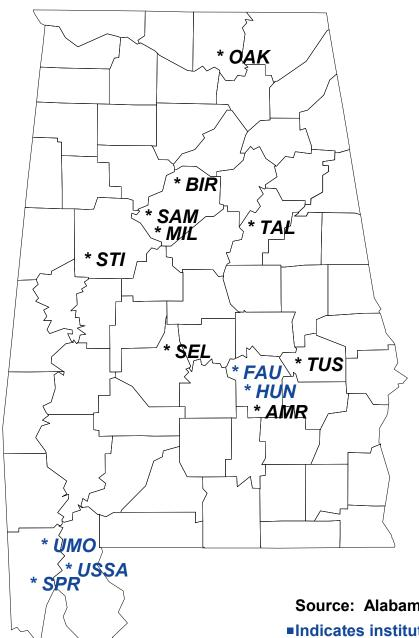
# of 2020-21 H.S. Gr	aduates Enrolled	157
Selma	Selma City	39
Dallas County	Dallas County	20
Southside	Dallas County	12
Robert C Hatch	Perry County	11
Keith Middle-	Dallas County	10

Summary of 2020-2021 Completions

<1 Year	11
<2 Year	146
Associate	272
<4 Year	0
Baccalaureate	0
Post Baccalaureate	0
Master's	0
Post Master's	0
Doctoral	0

# of Fall 2020 Cohort Students	235
Enrolled or Completed Same Inst. FA 2021	56%
Enrolled Other AL Public Inst. FA 2021	4%

ALABAMA COMMISSION ON HIGHER EDUCATION INSTITUTIONAL STUDENT PROFILES FALL 2021



NON-PROFIT INDEPENDENT INSTITUTIONS

Amridge University (AMR)
Birmingham-Southern College (BIR)

- Faulkner University (FAU)
- Huntingdon College (HUN) Miles College (MIL) Oakwood University (OAK) Samford University (SAM) Selma University (SEL)
- Spring Hill College (SPR)
 Stillman College (STI)
 Talladega College (TAL)
 Tuskegee University (TUS)
- United States Sports Academy (USSA)
- University of Mobile (UMO)

Source: Alabama Statewide Student Database

■Indicates institutions that submitted Fall 2021 data

Alabama Independent Colleges

The Alabama Association of Independent Colleges and Universities (AAICU) promotes and protects the interests of independent higher education in Alabama and oversees scholarship fundraising efforts for students attending each of its thirteen member schools.

These 13 member colleges and universities:

- Employ over 5,000 people
- Generate well over \$1.4 billion in economic impact each year
- Are attended by more than 26,800 students
- Provide some form of financial aid to over 95% of these students
- Offer a wide range of associate, bachelor, and graduate degree programs
- Have an articulation agreement with all the state's two year colleges that allows their students to seamlessly transfer to AAICU member colleges
- Enroll a higher percentage of "pell-grant" recipients than public four-year colleges

These 13 member colleges possess excellence in teaching and technology, low faculty-student ratios, high retention of students, and a unique, personal approach to education. These institutions teach students to master critical thinking skills, communicate effectively, gain an appreciation for the arts and humanities and a commitment to community service.

AAICU is governed by a Board of Directors, currently chaired by Rev. Dr. J. Cameron West, President of Huntingdon College. The Board is comprised of the college presidents of member institutions as well as business trustees from throughout the state. AAICU's president is Paul Hankins, and he is responsible for leading the association on a day to day basis.

Fall 2021 Montgomery, AL

Alabama Independent Colleges



Institutional Student Profiles Alabama Commission on Higher Education www.ache.edu

Source: Alabama Statewide Student Database Includes Credit Students Only

Institutions and Founding Dates

Amridge University 1967 ■ Birmingham Southern College 1856 Faulkner University 1942 Huntingdon College 1854 ■ Miles College 1898 **Oakwood University** 1896 Samford University 1841 **Spring Hill College** 1830 Stillman College 1876

1867

1881

1972

1961

Talladega College

Tuskegee University

University of Mobile

United States Sports Academy

General Paul Hankins, President Alabama Association of Independent Colleges and Universities (AAICU)



4266 Lomac Street Montgomery, AL 36106 Phone: 334-356-2220 Fax: 334-356-2202

www.aaicu.net

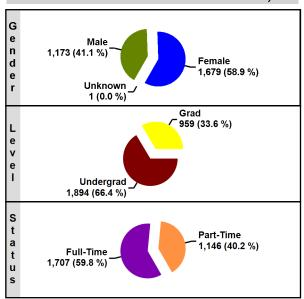
Message from General Paul Hankins

AAICU is excited to include data this year from five of Alabama's independent institutions: Faulkner University, Huntingdon College, Spring Hill College, United States Sports Academy, and the University of Mobile. Although participation in the Alabama Statewide Student Database by our member colleges is completely voluntary, by including our data, the state is able to paint a more complete picture of its higher education capacity for potential students, businesses, and economic development prospects.

AAICU schools account for 13% of Alabama's bachelor degrees and 22% of Alabama's professional degrees while producing over \$1.4B in direct economic impact within the state. In addition, we have a formal articulation agreement with all of the two year colleges in the state's Alabama Community College System (ACCS) -- enabling their over 16,000 students a year who go on to four year colleges the ability to transfer seamlessly to our independent colleges throughout the state. Our schools continue to support this initiative to include our data and we intend to increase the number of schools participating in the coming year.

Total Enrollment

2,853



Students Enrolled in Remedial Courses

Math Only 83 **English Only** Math & English 16

Enrollment by Type of Tuition Paid

Flat-Rate Tuition 2,853

Financial Aid

Received 2,158 695 **Not Received**

"Choose Faulkner: A Christian University where every individual matters every day."



Fall 2021 Montgomery, AL

Faulkner University



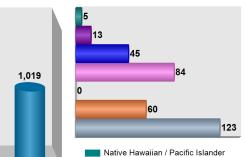
Institutional Student Profiles Alabama Commission on Higher Education www.ache.edu

Source: Alabama Statewide Student Database Includes Credit Students Only

Race/Ethnicity

Race Summary

1,504



Detail of Other Races

African Am / Non-Hispanic
White / Non-Hispanic
Other Races

U	
	60
	123
	Native Hawaiian / Pacific Islander
	Am Indian/Alaskan Native
	Asian
	Hispanic
	■ NR Alien
	Multiracial Designations

Unknown / Not Reported

Origins of All Students

Florida	104
Georgia	168
Mississippi	62
Tennessee	51
Other US States and Territories	277
Non-US	44
From Alabama	2.147

Top Five Alabama Counties -Undergraduate Students

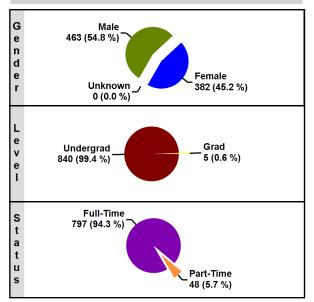
Mobile	16%
Montgomery	13%
AL UNKNOWN	10%
Jefferson	7%
Madison	5%

Top Five Alabama Public -Feeder High Schools

# of 2020-21 H.S. Grad	duates Enrolled	102
Russell County	Russell County	6
Prattville	Autauga County	4
Eufaula	Eufaula City	3
Lanett Senior	Lanett City	3
Marbury	Autauga County	3



Total Enrollment 845



Students Enrolled in Remedial Courses

Math Only	0
English Only	0
Math & English	0

Enrollment by Type of Tuition Paid

Flat-Rate Tuition 845

Financial Aid

Received	837
Not Received	8

"Huntingdon College...is committed to nurturing growth in faith, wisdom, and service and to graduating individuals prepared to succeed in a rapidly changing world."



Fall 2021 Montgomery, AL

Huntingdon College



Institutional Student Profiles Alabama Commission on Higher Education www.ache.edu

Source: Alabama Statewide Student Database Includes Credit Students Only

Detail of Other Races

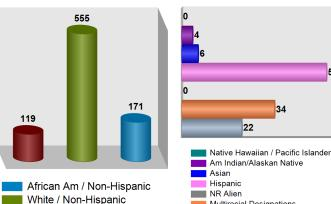
Multiracial Designations

Unknown / Not Reported

Race/Ethnicity

Race Summary

Other Races



Origins of All Students Florida 99 76 Georgia Mississippi **Tennessee** Other US States and Territories 51 Non-US From Alabama 610

Top Five Alabama Counties -Undergraduate Students

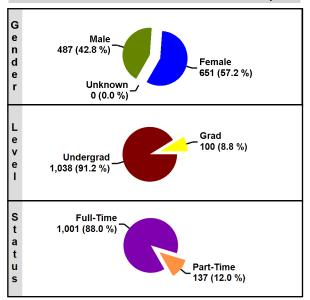
Montgomery	10%
Baldwin	6%
Elmore	5%
Jefferson	5%
Shelby	3%

Top Five Alabama Public -Feeder High Schools

of 2020-21 H.S. Grad	duates Enrolled	136
Hewitt-Trussville	Trussville City	5
Prattville	Autauga County	5
Foley	Baldwin County	4
Marbury	Autauga County	4
New Brockton	Coffee County	4



Total Enrollment 1,138



Students Enrolled in Remedial Courses

Math Only	38
English Only	39
Math & English	10

Enrollment by Type of Tuition Paid

Flat-Rate Tuition 1,138

Financial Aid

Received	887
Not Received	251

"Spring Hill College...
Forming leaders engaged in learning, faith, justice and service for life."



Fall 2021 Mobile, AL

Spring Hill College

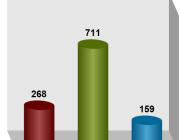


Institutional Student Profiles Alabama Commission on Higher Education www.ache.edu

Source: Alabama Statewide Student Database Includes Credit Students Only

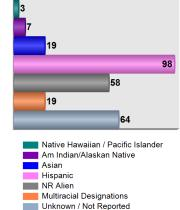
Race/Ethnicity

Race Summary





Detail of Other Races



Origins of All Students Florida 61 Georgia 24 Mississippi 47 Tennessee 11 Other US States and Territories 438 Non-US 52 From Alabama 505

Top Five Alabama Counties - Undergraduate Students

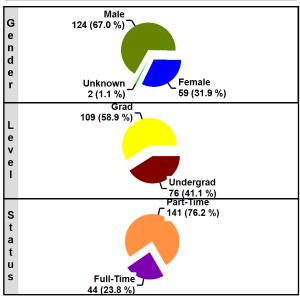
Mobile	24%
Baldwin	8%
Jefferson	4%
Shelby	1%
Madison	1%

Top Five Alabama Public - Feeder High Schools

# of 2020-21 H.S. Graduates Enrolled		6
Alma Bryant	Mobile County	
Baker	Mobile County	
Hoover	Hoover City	
Mountain Brook	Mountain Brook City	
Baldwin County Virtual	Baldwin County	



Total Enrollment 185



Students Enrolled in Remedial Courses

Otadonio Emonod in Itomodiai Ocarcoo		
Math Only	0	
English Only	0	
Math & English	0	

Enrollment by Type of Tuition Paid

Flat-Rate Tuition 185

Financial Aid

Received	144
Not Received	41

"America's Sports University is celebrating 40 years of excellence in sport education."

Fall 2021 Daphne, AL

United States Sports Academy

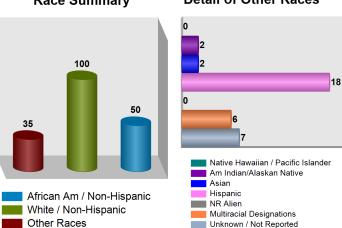


Institutional Student Profiles Alabama Commission on Higher Education www.ache.edu

Source: Alabama Statewide Student Database **Includes Credit Students Only**

Race/Ethnicity

Race Summary Detail of Other Races



Origins of All Students Florida 11 Georgia Mississippi **Tennessee Other US States and Territories** 143 Non-US From Alabama

Top Five Alabama Counties -Undergraduate Students

AL UNI	KNOWN	5%	6

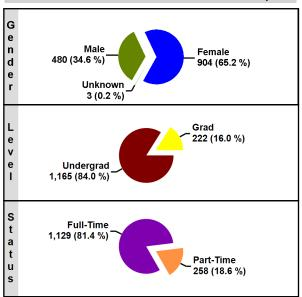
Top Five Alabama Public -Feeder High Schools

f of 2020-21	H.S.	Graduates	Enrolled	N/A



Total Enrollment

1,387



Students Enrolled in Remedial Courses

Math Only	50
English Only	0
Math & English	0

Enrollment by Type of Tuition Paid

Flat-Rate Tuition 1,387

Financial Aid

Received	1,260
Not Received	127

"The University of Mobile... is committed to providing educational programs of the highest quality to its students."



Fall 2021 Mobile, AL

University of Mobile

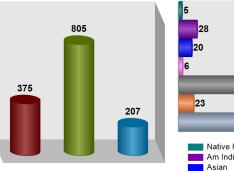


Institutional Student Profiles Alabama Commission on Higher Education www.ache.edu

Source: Alabama Statewide Student Database Includes Credit Students Only

Race/Ethnicity

Race Summary



African Am / Non-Hispanic

White / Non-Hispanic

Other Races

Native Hawaiian / Pacific Islander Am Indian/Alaskan Native

Detail of Other Races

Hispanic NR Alien Multiracial Designations

Unknown / Not Reported

Origins of All Students	
Florida	78
Georgia	13
Mississippi	65
Tennessee	12
Other US States and Territories	154
Non-US	0
From Alabama	1,065

Top Five Alabama Counties -Undergraduate Students

Mobile	42%
Baldwin	11%
AL UNKNOWN	3%
Shelby	2%
Jefferson	2%

Top Five Alabama Public -Feeder High Schools

of 2020-21 H.S. Graduates Enrolled		128
araland	Saraland City	1
lary G Montgomery	Mobile County	11
atsuma	Satsuma City	11
Baker	Mobile County	7
Bibb County	Bibb County	4

